Village of Wellsville, Ohio

Specifications for:

12th Street Forcemain Improvements

August 2013

PREPARED BY:

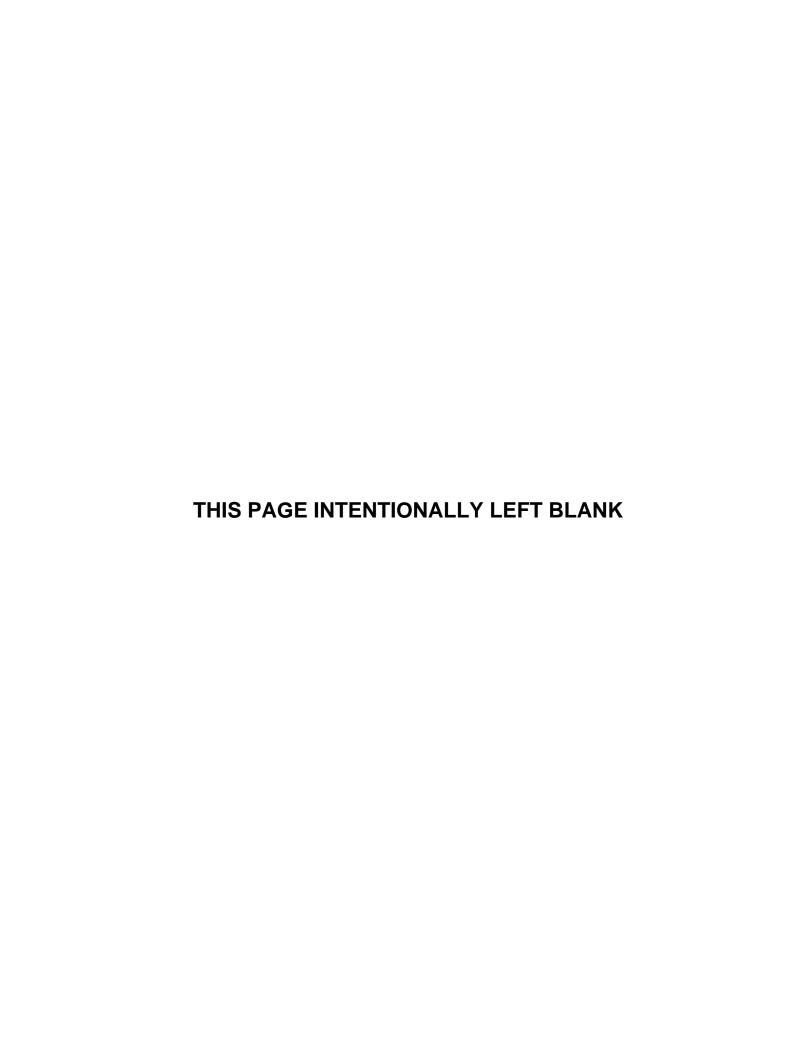
GGJ, INC. 35585 CURTIS BLVD., UNIT C EASTLAKE, OHIO 44095 PHONE: (440) 953-1567

FAX: (440) 953-0580

PREPARED FOR:

VILLAGE OF WELLSVILLE, OHIO 1200 MAIN STREET WELLSVILLE, OH 43968 PHONE: (330) 532-2524

SP	ECIFICATION REVIEW:
Reviewed by: _	
•	Project Manager
Reviewed by:	
, -	Specification Engineer



VILLAGE OF WELLSVILLE

12th Street Forcemain Improvements

CITY OFFICIALS

ADMINISTRATION

Susan A. Haugh, Mayor

Thomas Edgell, Administration

Cassandra Bloor, Fiscal Officer

Andrew Beech, Solicitor

COUNCIL

Don Brown, President
Rosie Gross, Member
Tony Cataldo, Member
Diane Dinch, Member
John Morrow, Member
Tonda Ross, Member

THIS PAGE INTENTIONALLY LEFT BLANK

PROJECT DIRECTORY

OWNER:

Village of Wellsville, Ohio 1200 Main Street Wellsville, Ohio 43968

Attn: Thomas Edgell, Village Administrator

Phone: 330-532-2524

ENGINEER:

GGJ, Inc. 35585 Curtis Blvd., Unit C Eastlake, Ohio 44095

Attn: John Sabo, P.E.

Phone: 440-953-1567 Fax: 440-953-0580

PROJECT CERTIFICATION

I hereby certify that the Project Drawings and the Project Manual were prepared by me or under my direct supervision and that I am a duly Registered Professional Engineer under the laws of the State of Ohio.

John Sabo, P.E.	

THIS PAGE INTENTIONALLY LEFT BLANK

TABLE OF CONTENTS OF PROJECT MANUAL

INTRODUCTORY INFORMATION

00001 Cover Page
 00002 City Officials
 00003 Project Directory Certification
 00004 Table of Contents of Project Manual
 00005 List of Contract Drawings

DIVISION 0 - BIDDING AND CONTRACT REQUIREMENTS

BIDDING INFORMATION DOCUMENTS

00020	Invitation to Bid
00100	Instructions to Bidders
00300	Bid Proposal Forms
00410	Bidder's Qualifications
00420	Bid Bond
00430	Certification of Non-Segregated Facilities
00440	Certification of Non-Collusion Affidavit
00450	Corporate Resolution
00452	Homeland Security Declaration
00466	Basis Method of Award
00490	State of Ohio EEO Requirements

CONTRACT DOCUMENTS

00500	Contract Agreement Forms
00610	Ohio Contract Bond
00620	Payment Bond
00630	Workmen's Compensation Certification
00635	Certificate of Fiscal Officer
00640	Certificate of Legal Counsel
00645	Notice of Commencement
00650	One Year Guarantee
00655	Ohio Delinquent Personal Property Statement

CONTRACT ADMINISTRATION FORMS

00680	Notice of Award
00681	Notice to Proceed
00682	Application for Payment
00683	Change Order
00685	Certificate of Substantial Completion
00687	Partial Waiver of Lien - Progress Payment
00688	Final Waiver of Lien

CONDITIONS OF THE CONTRACT

00700	General Conditions
00800	Supplementary Conditions
00810	Duties, Responsibilities Limitations of Authority of Resident Project Representative
00820	Wage Determination Schedule
00900	Bid Contract Document Addenda
00940	Non-Discrimination in Employment
00950	Responsibility of the Contractors

DIVISION 1 – GENERAL REQUIREMENTS

01010	Summary of the Work
01011	Summary of Project
01013	Obstructions Encountered
01019	Contract Considerations
01030	Alternates
01090	Reference Standards
01300	Submittals
01410	Testing Laboratory Services
01420	ASTM Loop Testing Procedure
01500	Temp. Work Facilities Project Controls
01710	Cleaning
01730	Operation Maintenance Manual
01750	Demolition

DIVISION 2 – SITE WORK

02100	Clearing Grubbing
02130	Trench Excavation, Bedding Backfill
02225	Granular Backfill
02230	Special Backfill
02240	Bored Jacked Pipeline Installation
02446	Horizontal Directional Drilling
02470	Sodding, Seeding Mulching
02500	Pavement Construction Repair Replacement
02620	Pipe Joints
02625	Ductile Iron Pipe Fittings
02638	HDPE Forcemain
02639	Pipe Bursting
02731	Sanitary /or Storm Sewer Construction
02738	Pre-case Concrete Manholes Vaults

DIVISION 11 – WATER AND WASTEWATER EQUIPMENT

11920 Valves and Appurtenances

SECTION 00005

LIST OF CONTRACT DRAWINGS

12th Street Forcemain Improvements

	SHEET NO.
Title Sheet	1
General Notes	2
Plan & Profile	3-5

THIS PAGE INTENTIONALLY LEFT BLANK

INVITATION TO BID

Sealed proposals will be received at the Office of the Village Administrator, 1200 Main Street, Wellsville, Ohio 43968 until 11:30 o'clock A.M. Local Time on <u>Friday. August 30, 2013</u>, or as may be amended by written Addenda, and will be opened and read immediately thereafter for the:

VILLAGE OF WELLSVILLE, OHIO 12th STREET FORCEMAIN IMPROVEMENTS

PROJECT DESCRIPTION: Installation of 12" HDPE sanitary force main using open-cut construction. The project also

includes a railroad crossing using jack and bore.

COMPLETION DATE: 90 CALENDAR DAYS

Contract Documents may be examined at the following locations:

ENGINEER: OWNER:

GGJ, Inc. Village of Wellsville Dodge Reports

35585 Curtis Blvd., Unit c 1200 Main Street 6200 Rockside Woods Blvd., Suite 310

Eastlake, Ohio 44095 Wellsville, Ohio 43968 Independence, Ohio 44131 (440) 953-1567 (330) 532-2524 (216) 901-1589

Plans, specifications and bidding blanks may be obtained at the above office of the ENGINEER upon payment of <u>SIXTY</u> <u>DOLLARS (\$60.00)</u> <u>NON-REFUNDABLE</u>. Contract Documents will be mailed as soon as possible after receipt of request and payment for such documents. Checks shall be made payable to GGJ, INC.

A bid security must be submitted with the bid. The bid security shall be in the form of a Certified check, a Cashier's check, or an Irrevocable Letter of Credit for an amount equal to ten percent (10%) of the bid; OR a Bond for the FULL AMOUNT of the bid. Said bid security shall be made payable to the OWNER and is to be held as a guarantee that in the event the bid is accepted and a contract is awarded to the BIDDER, the contract will be duly executed and its performance properly secured.

The successful BIDDER will be required to furnish a Contract Performance Bond in an amount not less than one hundred percent (100%) of the total price bid for the complete work, said Bond shall be that of an approved surety company authorized to transact business in the State of Ohio and shall be underwritten by a surety that is listed on the most current Department of the Treasury Circular 570, "Surety Companies Acceptable on Federal Bonds".

BONAFIDE BIDDER REQUIREMENTS: Bid Proposals will <u>ONLY</u> be opened and/or received from Bonafide Plan Holders. Any Bid Proposal(s) received by a non-Bonafide Plan Holder, will be deemed invalid.

Questions by prospective bidders concerning this project should be directed to the ENGINEER'S Mr. John Sabo, P.E., and Monday through Friday between 9:00 A.M. and 4:00 P.M. No questions will be taken during any other time.

Each bid proposal must be made upon the blanks furnished with the Contract Documents and must be delivered to Office of the Village Administrator, 1200 Main Street, Wellsville, Ohio 43968, prior to the time on the date stated above.

No bidder may withdraw a bid within 60 days after the actual date of the opening thereof.

A pre-bid meeting will be held at 11:00 A.M. on <u>Wednesday, August 21, 2013</u> at the Village Hall located on 1200 Main Street, Wellsville, Ohio 43968. All Contractors interested in bidding should attend. A visual inspection of the project will be conducted after the meeting.

Non-Discrimination in Employment – Bidders on this work will be required to comply with the President's Executive Order No. 11246 in that employees and applicants for employment shall not discriminate against because of race, color, religion, sex or national origin. The requirements under this order are explained in the contract documents.

<u>WAGE RATES</u> - Each employee employed by the CONTRACTOR or any SUBCONTRACTOR and engaged in work on the project under this contract shall be paid the prevailing wage established by the Department of Industrial Relations of the State of Ohio, as provided by the appropriate sections of the Ohio Revised Code. This shall occur regardless of any contractual relationship which may be said to exist between the CONTRACTOR or any SUBCONTRACTOR and such

employee.

The OWNER reserves the right to reject any or all bids, to waive any informalities or irregularities in the bids received, and to accept any bid which it deems most favorable.

BY ORDER OF THE COUNCIL OF THE VILLAGE OF WELLSVILLE

> Cassandra Bloor Fiscal Officer

Proof of Publication

The Review

August 8, 2013 August 15, 2013 August 22, 2013

END OF SECTION

DIVISION 0 BIDDING AND CONTRACT REQUIREMENTS



1. PROJECT DESCRIPTION

1.1 OWNER: Village of Wellsville

1200 Main Street Wellsville, Ohio 43968

1.2 DESCRIPTION: 12th Street Forcemain Improvements

1.3 COMPLETION TIME: Substantial Completion: 90 Calendar Days

1.4 ENGINEER'S OPINION OF PROBABLE COST:

General Construction: \$115,000.00

1.5 ENGINEER: GGJ, Inc.

35585 Curtis Blvd., Unit C Eastlake, Ohio 44095 Telephone: (440) 953-1567 Fax: (440) 953-0580

Project Contact Person: John Sabo, P.E.

2. PLANS. SPECIFICATIONS. & BIDDING DOCUMENT

2.1 Viewing and Purchasing Contract Documents: Copies of the Contract Documents may be examined at the office of the Mayor at 1200 Main Street, Wellsville, Ohio 43968 and at the office of the Engineer. The Contract Documents including Drawings, Specifications, bidding forms, and related contract materials may be obtained at the Eastlake office of the Engineer upon payment of <u>SIXTY DOLLARS (\$60.00)</u> <u>NON-REFUNDABLE</u>. CONTRACT DOCUMENTS will be mailed as soon as possible after receipt of request and payment for such CONTRACT DOCUMENTS. Checks shall be made payable to GGJ, INC.

- 2.2 **Bonafide Plan Holder:** is one who purchases plans and specifications for a specific project and is acknowledged by either the owner and/or his deemed representative.
- 2.3 **Pre-Bid Meeting** There will be a Pre-Bid meeting at the Village Hall, 1200 Main Street, Wellsville, Ohio 43968 on. August 21, 2013 @ 11:00 AM to view the site and to answer potential bidders' questions.
- 2.3 Questions during Bidding: All questions regarding the meaning or intent of the Contract Documents shall be directed to the Engineer's Contact Person noted above. Subsequent interpretations and clarifications considered necessary by the Engineer will be issued by Addenda. Questions received less than seven (7) days prior to the scheduled date for opening bids may not be answered. Only questions and clarifications made by formal written addenda will be binding. Oral and other interpretations or clarifications, when given, will be without legal effect. The Contract Work shall be performed in accordance with the Contract Documents as prepared by the Engineer.
- 2.4 **Issuance of Contract Document Sets**: Upon award of the Contract, the Owner will furnish two (2) executed copies of the Drawings, Specifications and related Contract Materials; and if requested, will furnish one (1) set of reproducible project Drawings, at no cost to the Contractor. Additional sets of Contract Documents may be purchased from the ENGINEER for the price set forth above and in the Invitation to Bid.
- 2.5 Addendum: Addenda may be issued by the Engineer or Owner to notify that the Contract Documents have been amended. The Bidder is required to acknowledge receipt of Addenda in the Bidding Documents or they may be subject to disqualification. Addenda will be mailed or otherwise delivered to all parties recorded by Engineer as having received the Bidding Documents.
- 2.6 Other Project Related Information: The following information is available for inspection at the Owner's

offices and at the Engineer's Offices:

2.6.1 N/A

3. SUBMISSION OF BID PROPOSALS

- 3.1 Sealed Bid Proposals will be received by the Owner at the designated place until the date and time specified in the Invitation to Bid, as may be amended, at which time they will be publicly opened and read.
- 3.2 All submitted Bid Proposals shall be sealed in individual envelopes and addressed as follows:

VILLAGE OF WELLSVILLE 1200 MAIN STREET WELLSVILLE, OHIO 43968

- 3.3 Each "sealed" envelope containing a Bid Proposal must bear on the outside, the Bidder's name, address, and the name of the project for which the Bid Proposal is submitted. If forwarded by mail, the sealed envelope containing the Bid Proposal must be enclosed in another (mailing) envelope addressed to the Owner at the above address.
- 3.4 Any Bid Proposal received after the time and date stated, will not be considered.
- 3.5 Bids must be made on the Bid Proposal forms (or photocopies thereof) furnished in the Contract Documents.
 - 3.5.1 All prices bid must be entered in figures only on the Bid Schedule form provided. If the bid item embraces labor and material, the Bid Proposal shall separately state the Unit Price for Material and the Unit Price for Labor.
 - 3.5.2 Enter each Bid Item's Total Unit Price as the sum of the Unit Prices entered for Material and for Labor, if the Item embraces both OR as a lump sum amount, if the item is a Lump Sum Item.
 - 3.5.3 Enter each Item's Total Price as the product of its Estimated Quantity and the Item's Total Unit Price. In the event of a conflict, the Estimated Quantities and the Total Unit Price listed on the form shall govern over the Unit Prices for Material and Labor, and the Total Price listed.
- 3.6 Each Bidder must bid on all Items and Alternates contained on the Bid Schedule form. Any Bid that does not conform to this requirement may be considered informal and may be rejected.
- 3.7 Each Bidder is required to disclose in his Bid, the full names and addresses, and the place of business of all people, other than the named Bidder, that have a legal or ownership interest in the Bid Proposal. If the Bidder is a corporation, only the names of its president and secretary need to be provided. If no other person has an interest, the Bidder shall state that fact.
- 3.8 The prices recorded in the Bid Schedule must be in ink and be complete when submitted.
 - 3.8.1 Any corrections to the Bid Proposal made prior to submission must be initialed by the person signing the Bid Proposal.
 - 3.8.2 Submit one copy of the Bid Proposal documents.
- 3.9 Bid Proposals submitted by Corporations must be executed in the corporate name by its President, Vice-President, or other Officer accompanied by evidence of authority to sign the proposal. The corporate seal must be affixed and attested to by the Secretary.
- 3.10 Bid Proposals submitted by partnerships must be executed in the partnership name and be signed by a partner, whose title must appear along with the signature.
- 3.11 All names must be typed or printed below the signature.
- 3.12 The Bid Proposal shall contain an acknowledgment the Bidder has received all of the issued Addenda; otherwise the Bid may be disqualified.

- 3.13 The Owner reserves the right to hold the Bid Proposals for a period of sixty (60) days after opening and to award Contracts at any time during that period.
 - 3.13.1 No Bidder may withdraw a Bid within 60 days after the actual date of the opening thereof.
 - 3.13.2 Should there be reasons why the Contract cannot be awarded within the specified period; the time may be extended by mutual agreement between the Owner and the Bidder.
 - 3.13.3 Each Bid Proposal must be accompanied by a bid guarantee instrument payable to the Owner in the form of one of the following:
 - 3.13.3.1 A Bid Bond for the amount equal to 10% of the Bid, with a corporate Surety approved by the OWNER. Use Bid Bond from included herein. Bid Bonds provided for this contract shall be underwritten by a surety that is listed on the most current Department of the Treasury Circular 570, "Surety Companies Acceptable on Federal Bond" and license to conduct business in the state of Ohio.

The names and addresses of both the Bid Bond Agent and the Surety Company must accompany the Bid Bond.

- 3.13.3.2 A certified check equal to 10 percent of the Bid.
- 3.13.3.3 A cashier's check equal to 10 percent of the Bid.
- 3.13.3.4 An irrevocable letter of credit equal to 10 percent of the Bid.
- 3.14 The successful Bidder will be required to furnish a Contract Performance Bond for the full amount bid for the complete work, including all selected alternatives. This bond shall be that of an approved Surety company authorized to transact business in the State of Ohio and shall be underwritten by a Surety that is listed on the most current Department of the Treasury Circular 570, "Surety Companies Acceptable on Federal Bonds".
- 3.15 Within ten (10) days after opening the Bids, the Bids will be compared and the OWNER will return the Bid guaranties of all Bidders except for the three lowest Bidders.
- 3.16 When the agreement is executed and delivered, or the period for holding the Bids has expired and no time extension has been mutually agreed upon, the Bid guarantees of the remaining Bidders will be returned.
- 3.17 Any Bid may be withdrawn prior to the scheduled time for the opening of Bids or authorized postponement thereof.
 - 3.17.1 If a Bidder wishes to withdraw his Bid Proposal, he shall state his desire in writing to the Owner BEFORE the time fixed for the opening, and when Bidder's Proposal is reached it will be set aside and returned.
- 3.18 Materials to be incorporated in this work may be purchased by the Contractor free of Ohio State or County Sales Tax.
- 3.19 The successful Bidder must comply with the minimum wage rates for laborers and mechanics as determined by the State of Ohio prevailing wages.

4. EXAMINATION OF CONTRACT DOCUMENTS & SITE

- 4.1 In submitting a Bid, Bidder warrants that he has investigated and is acquainted with the conditions to be encountered for performing the work including the character, quality, quantities of work to be performed, the materials to be furnished, the prevailing hourly wage rates for the area in which the project is located, and the requirements of the Contract Documents. It is mutually agreed that the submission of a Bid shall be considered prima facie evidence that Bidder has made such examination and is satisfied as to all the conditions that will affect the work.
 - 4.1.1 Bidders shall satisfy themselves of the accuracy of the estimated quantities in the Bid Schedule by

making an examination of the site and a review of the Contract Documents, including all issued Addenda.

- 4.2 Before submitting a Bid, each Bidder must (a) examine the Bid Proposal thoroughly, (b) visit the site to familiarize himself with local conditions that may in any manner affect cost, progress or performance of the work, (c) familiarize himself with Federal, State and local laws, ordinances, rules and regulations that may in any manner affect cost, progress or performance of the work; and (d) study and carefully correlate Bidder's observations with the Contract Documents.
 - 4.2.1 All applicable laws, ordinances, and the rules and regulations of all authorities having jurisdiction over construction of the Project shall apply to the Contract throughout.
 - 4.2.2 The Contract Documents contain the provisions required for the construction of the Project.
- 4.3 Reference is made to the Supplementary Conditions and to paragraph 2.6 above for the identification of those reports of investigations and tests of subsurface and latent physical conditions at the site or otherwise affecting cost, progress or performance of the work that have been relied upon by the Engineer in preparing the Drawings and Specifications. Owner will make copies of such reports available to any Bidder requesting them. These reports are not guaranteed as to accuracy or completeness; nor are they part of the Contract Documents. Before submitting his Bid, each Bidder shall, at his expense, make such additional investigations and tests as the Bidder may deem necessary to determine his Bid for performance of the work in accordance with the time, price and other terms and conditions of the Contract Documents.
- 4.4 Upon request, the Owner will provide each Bidder access to the site to conduct such investigations and tests as each Bidder deem necessary for submission of his Bid.
- 4.5 The lands upon which the work is to be performed, rights-of-way for access to the site, and other lands designated for use by Bidder in performing the work, are identified in the Contract Documents.
- 4.6 The submission of a Bid will constitute an incontrovertible representation by the Bidder that he has complied with every requirement of this Section and that the Contract Documents are sufficient in scope and detail to indicate and convey understanding of all terms and conditions for performance of the work.
- 4.7 Information obtained from an officer, agent, or employee of the Owner or any other person shall not affect the risks or obligations assumed by the Bidder or relieve him from fulfilling any of the conditions of the Contract.

5. CONTRACTOR'S QUALIFICATION AND EQUIPMENT

- 5.1 Bidder shall provide evidence of sufficient previous experience on work of a similar nature to assure the Owner of his capability to perform the work.
- 5.2 Bidder shall complete the appropriate parts of the Bid Proposal relating to work experience and equipment available for use.
- 5.3 Bidder shall provide pertinent information to the Owner relative to any pending suits or outstanding liens. If no information is provided by the Bidder, the Owner shall assume that no such suits or liens exist.
- 5.4 Bidder shall provide information on all incomplete contracts including the Owner's name, Contract Amount, and Status.

6. ESTIMATED QUANTITIES

- 6.1 The unit price quantities listed in the Bid Schedule are approximate and are to be used for comparing Bids and in no way binds the Owner to using the quantities, or any part thereof, in the execution of the work.
- 6.2 Except for lump sum items, payments will be made to the Contractor for the actual quantities of work performed or materials furnished in accordance with the Contract Documents, and it is understood that the scheduled quantities of work to be done and materials to be furnished may be increased or decreased without invalidating the unit prices bid.
- 6.3 The Owner reserves the right to increase or decrease the quantities or omit altogether any items that in the

- judgment of the Owner may be deemed advisable after the award of the Contract.
- 6.4 The successful Bidder will be required to furnish the Owner a complete breakdown of the lump sum Items, to the satisfaction of the Engineer within five (5) days after the Notice of Award is provided, and before signing the Construction Contract.
- 6.5 Payments for lump sum Items will be based on an estimated percentage of the Item's completeness, as determined by the Engineer.

7. SUBCONTRACTORS

- 7.1 The Bidder shall state on the appropriate Contract form the names of all Subcontractors that he proposes to utilize and the work they will be assigned. All work of Bidder not assigned to a Subcontractor shall be understood by the Owner to be performed by the Bidder.
- 7.2 Each Bidder shall perform with his own organization not less than <u>FIFTY PERCENT (50%)</u> of the total Contract price.
- 7.3 The Owner reserves the right to approve or disapprove all Subcontractors proposed by the Bidder. If the Owner, after due investigation, rejects the use of a proposed Subcontractor, the apparent successful Bidder may either submit an acceptable substitution without increase in Bid price or decline substitution and withdraw his Bid Proposal without sacrificing his Bid security. Any listed Subcontractor that Owner does not make written objection to before awarding the Contract, shall be deemed acceptable to the Owner.
- 7.4 Requests by the Bidder to change Subcontractors after the award shall be subject to the Owner's approval and shall not change the Contract Bid prices.
- 7.5 No Bidder shall be required to employ any Subcontractor, person, or organization against which he has reasonable objection.

8. NON-COLLUSION AFFIDAVIT

- 8.1 Each Bid Proposal must be accompanied by a completed Non-Collusion Affidavit provided within the Bid Proposal.
- 8.2 Where this is reason to believe collusion or combination among Bidders exists, the Owner reserves the right to reject the Bid Proposal of those concerned.

9. INSURANCE

- 9.1 Verification of Workers' Compensation, General Liability, Automobile Liability, and Property insurances consistent with the provisions of the Contract Documents must be submitted to the Owner prior to an Award of Contract. The required Certificates of Insurance shall show that the Owner, Engineer, Engineer's Consultants, and other people identified in the Contract Documents shall be specifically named as additional insured on all policies covering work under this Contract.
- 9.2 All insurance shall be endorsed so that it cannot be canceled until thirty (30) days after Insurer's written notice to Owner of such proposed action.

10. CONTRACT

10.1 Before entering into the Contract, the Owner will require the Bidder to provide a Contract Performance Bond and a Payment Bond, each for 100 percent of the Contract Price, with a corporate surety approved by the Owner, to assure the faithful performance of the Contract. All bonds must be underwritten by a surety company authorized to transact business in the State where the work is located and upon which service of process can be made, conditioned on the faithful performance of the work in accordance with the Contract Documents. Such security or bond also shall indemnify the Owner against damages suffered as a result of the Bidder's failure to perform the Contract in accordance with the Contract Documents, and guaranteeing the related construction and performance of the improvements for a period not less than one (1) year from the date of final acceptance by the Owner, and guaranteeing the payment of all lawful claims of Subcontractors, equipment and material providers, and for labor performed in carrying forward or completing the Contract.

- 10.2 All bonds shall be in the form required by the Department of Housing and Urban Development and the State of Ohio
- 10.3 All bonds shall be underwritten by a surety that is listed on the most current Department of the Treasury Circular 570. "Surety Companies Acceptable on Federal Bonds."

11. AWARD OF CONTRACT

- 11.1 The Owner reserves the right to reject any and all Bids, to waive any informalities or irregularities in the Bids received, and to accept any Bid it deems most favorable.
- 11.2 All extensions and totals of unit prices and quantities submitted as part of the Bid shall be considered informal until verified by the Owner.
- 11.3 In evaluating Bids, the Owner may consider the qualifications and experience of the Bidders, whether or not the Bids comply with the prescribed requirements, and alternates and unit prices if requested in the Bid Forms.
- 11.4 Owner may consider the qualifications and experience of Subcontractors and other people and organizations (including those who are to furnish the principal items, material, or equipment) proposed for portions of the work. Operation costs, maintenance considerations, performance data and guarantees of materials and equipment may also be considered by the Owner.
- 11.5 Owner may conduct such investigations as it deems necessary to assist in the evaluation of any Bid and to establish the responsibility, qualifications, and financial ability of the Bidders, proposed Subcontractors, and other persons and organizations to perform the work in accordance with the Contract Documents to Owner's satisfaction and within the prescribed time. Bidder shall furnish all information and data for this purpose as the Owner may request.
- 11.6 The Owner reserves the right to reject any Bid if the evidence submitted by, or investigation of the Bidder fails to satisfy the Owner that Bidder is sufficiently qualified to carry out the obligations of the Contract and to satisfactorily complete the work identified therein.
- 11.7 If a Contract is awarded, it will be awarded to the lowest and best Bidder whose evaluation by the Owner indicated to Owner that the award will be in the best interests of the project.
- 11.8 If a Contract is awarded, Owner will give the successful Bidder a Notice of Award within sixty (60) days after the day of the Bid opening.
 - 11.8.1 Copies of Notice of Award will be sent to both the Bid Bond Agent and Surety Company.
- 11.9 A conditional or qualified Bid will not be accepted.
- 11.10 Prior to awarding the Contract, the Bidder must submit certification from the Secretary of State that Bidder is authorized to do business in the State of Ohio. Also prior to award, the Bidder must submit a Power of Attorney to the Secretary of State designating it as an agent for the purpose of accepting the service of summons in any action brought under the Ohio Revised Code and the contract and bond are submitted to the Attorney General for their certified approval.

12. EXECUTION OF CONTRACT

- 12.1 Accompanying the written Notice of Award will be three (3) unsigned sets of Contract Documents not including the Drawings. Within fourteen (14) calendar days from the date of receipt of the Notice of Award, the successful Bidder shall sign and deliver to the Owner the Contract Document sets along with a performance Bond, a payment Bond, and insurance verifications.
 - 12.1.1 The Notice of Award will be accompanied by the necessary Contract and Bond forms.
- 12.2 Within fourteen (14) days of receipt of the successful Bidder's signed Contracts, the Owner will sign the Contracts and return two (2) fully executed Contracts.

12.3 The date of the Owner's signature shall be the effective Contract date. The Contract completion time does not start until the issuance date of the Notice to Proceed.

13. BID SECURITY

- 13.1 In the event that the successful Bidder fails, on his part, to execute the Contracts within the specified time, the Owner may consider the Bidder in default and award the Contract to the next lowest Bidder. The Bidder and/or Surety failing to enter into a contract are liable to the Owner for the lesser amount of:
 - 13.1.1 The difference between his Bid and the next lowest Bid, or
 - 13.1.2 A sum not to exceed ten percent (10%) of the Bid.
- 13.2 If the Owner chooses to re-bid the work, the Bidder failing to enter into a contract and/or his Surety shall pay the lesser amount of:
 - 13.2.1 A sum not more than ten percent (10%) of the Bid, or
 - 13.2.2 The cost incurred in the process of re-bidding, including labor, printing costs, advertising, and mailings to prospective Bidder.
- 13.3 In the event that the second lowest Bidder is awarded the Contract and fails to execute the Contract within ten (10) days, the Owner may than award to the third lowest bidder.
 - 13.3.1 Same as the 13.2.1 above.
 - 13.3.2 Same as the 13.2.2 above.
- 13.4 When more than one Bidder fails to execute a Contract and the Owner re-advertises for Bids, each Bidder that failed to enter into a Contract shall equally share in the re-bidding costs.

14. LIQUIDATED DAMAGES

14.1 Provisions for liquidated damages, if any are set forth in the Bid Proposal and the Contract.

15. <u>DELINQUENT PERSONAL PROPERTY STATEMENT</u>

- 15.1 Included with the Contract Documents is a delinquent Personal Property Statement to be filled out by the successful Bidder after the award of the Contract.
- 15.2 The Statement shall be sent to both the COUNTY AUDITOR and the COUNTY TREASURER. A signed copy shall remain in the Contract Documents as well.

16. SALES TAX

16.1 The Owner is Ohio sales tax exempt and will provide a certification of sales tax exemption. Bidder shall verify utilization of the certification with legal counsel and the State of Ohio.

END OF SECTION

THIS PAGE INTENTIONALLY LEFT BLANK

VILLAGE OF WELLSVILLE, OHIO 12th Street Forcemain Improvements

BASIS OF PAYMENT

<u>GENERAL</u>: Payment for the work Items shall be at the total unit or lump sum price Bid for each unit of work completed and accepted in accordance with the Contract Documents.

The latest "State of Ohio, Department of Transportation, Construction and Material Specifications" manual shall govern the material and procedures used in this project, if not otherwise specified in the project Specifications or noted on the Drawings.

PRICES TO INCLUDE: For each Bid Item, the total unit price or lump sum price Bid shall be considered full compensation for the completed and accepted work, and shall include all labor, materials, tools, equipment and transportation needed to perform the work in accordance with the Contract Documents so as to provide a complete and properly functional system. The General Contractor shall be responsible for reviewing the contents and conditions of all Contract Documents as they may relate to the work under this Contract and comply with the requirement thereof.

ITEM 1 - BONDS AND INSURANCE

A. Payment:

- 1. The lump sum amount stated in the Bid Schedule for bonds and insurance shall include all bonds and insurance required to be in force at the commencement of the work. Successful bidder will be required to provide receipts verifying the actual costs of this item when known.
- 2. Subsequent expenses for bonds and insurance as may be necessary throughout the contract period for changes to the contract or for other occurrences, shall not be a part of this item.
- 3. Fees for bonds and insurance due to changes in the work shall be respectively a part of the cost of that work
- 4. Railroad Protective Liability Insurance is required for this project
- 5. Contractor's Certificate of Liability should name as additionally insured; the Village, GGJ and the Wellsville Terminal (property owner).

ITEM 2 - MOBILIZATION

- A. Work included: As described in Section 00800 Supplementary Conditions SC-22 and other work incidental to this Item.
- B. Payment: Lump Sum price with payments as specified in Section 00800 Supplementary Conditions SC-22.

ITEM 3 – MAINTENANCE OF TRAFFIC

- A. Description: This work in this Item shall consist of work shall consists of maintaining and protecting vehicular and pedestrian traffic at the work area while the contract is in force, in accordance, with the latest Ohio Department of Transportation Construction and Material Specifications, including all current supplemental specifications and standard construction drawings.
- B. Payment: The Lump Sum Price bid for Item Maintaining Traffic shall include the cost of maintaining the existing roadways in a safe condition for public use, providing flaggers and their equipment, furnishing and maintaining

and subsequently removing temporary traffic control items as required by the plans and specifications.

ITEM 4 - TEST EXISTING PIPE

- A. Description: The unit bid price shall be made on the lump sum price to perform hydrostatic testing on the existing 12" HDPE forcemain that has been partially installed and is located between tie-in point #1 and air release station #2. Test shall be done in accordance with ASTM F 2164 at a test pressure of 50 PSI. This pipe has already passed similar testing in July of 2013.
- B. Payment: The unit price stated for the testing of the existing pipe shall be full compensation for all labor and equipment necessary to properly test the existing 12" HDPE as specified herein. The contractor is required to provide all water needed for testing.

ITEM 5 – 12" HDPE FORCEMAIN (SECTION "A")

- A. Description: The work in this Item shall consist of installing the 12" HDPE Forcemain as shown on the Drawings and/or specified. Measurements shall be made on a lump sum basis for the actual work performed under this item. It is necessary to complete the installation of the partially installed 12" HDPE pipe. This includes slight realignment to allow for the connection to the existing active forcemain (connection to be made under separate pay item). Contractor shall properly bed, backfill and restore all areas that are disturbed or have been previously disturbed. Price includes the installation of tracer wire, metallic tape, and 6 tracing wire stations
- B. Payment: The unit price in the Bid Schedule shall be full compensation for the forcemain installed and measured for payment. The price shall include excavation, backfill, compaction, laying sheeting, shoring, inspection, restoring all disturbed areas and utilities, and all appurtenances to complete the work as shown on the Drawings and specified in the Contract Documents for a complete and ready-to-use installation.

ITEM 6 - AIR RELEASE STATION #1

- A. Description: The unit price stated for each Air Release and Cleanout Station shall be full compensation for the completion of the partially installed air release station. The price shall include the furnishing and installation of a 2" combination air valve, valmatic model #802 or approved equal. Price shall also include an isolation and drain valve. The unit price stated in the Bid Schedule shall include all labor, materials, and all other appurtenances for the work shown on the Drawings and/or specified in the Construction Documents for a complete and ready-for-use installation
- B. Payment: The unit bid price shall be made on each Air Release and Cleanout Station performed under this item.

ITEM 7 - 12" HDPE FORCEMAIN (SECTION "B")

- A. Description: The work in this Item shall consist of installing the 12" HDPE Forcemain as shown on the Drawings and/or specified. Measurements shall be made on a lump sum basis for the actual work performed under this item. It is necessary to complete the installation of the partially installed 12" HDPE pipe shown on the drawings as Section B. This includes bedding and backfilling line the line currently in the ground as specified. Work shall also include a complete install of the already fused pipe that is laying on grade at the alignment and depth as shown on the plans. Contractor shall properly bed, backfill and restore all areas that are disturbed or have been previously disturbed. Price includes the installation of tracer wire, metallic tape, and 6 tracing wire stations
- B. Payment: The unit price in the Bid Schedule shall be full compensation for the forcemain installed and measured for payment. The price shall include excavation, backfill, compaction, laying sheeting, shoring, inspection, restoring all disturbed areas and utilities, and all appurtenances to complete the work as shown on the Drawings and specified in the Contract Documents for a complete and ready-to-use installation.

ITEM 8 - AIR RELEASE STATION #2

- A. Description: The unit bid price shall be made on each Air Release and Cleanout Station performed under this item. Contractor shall furnish all items with exception of the precast structure which is currently at the proposed project site and install all items necessary for a complete and ready for use installation.
- B. Payment: The unit price stated for each Air Release and Cleanout Station shall be full compensation for the material furnished, installed, and connected in accordance with the Drawings and Specifications including excavation, backfill, labor, material, equipment, and restoration The unit price stated in the Bid Schedule shall include precast sections, waterproofing, steps, grade adjusting, labor, construction, backfill, compaction, frame and covers, restoration of all disturbed areas and utilities, air release valve, isolation and drain valve, DIP Class 52 tee with blind flanged branch, DIP Class 52 wye with blind flanged braches, and all other appurtenances for the work shown on the Drawings and/or specified in the Construction Documents for a complete and ready-for-use installation

ITEM 9 - 12" HDPE, DR17 FORCEMAIN (SECTION "C")

- A. Description: The work in this Item shall consist of furnishing and installing a 12" HDPE Forcemain as shown on the Drawings and/or specified. Measurements shall be made on a linear foot basis for the actual work performed under this item, measured along the horizontal projection of the longitudinal axis of the pipe. Price includes the installation of tracer wire, metallic tape, and 6 tracing wire stations
- B. Payment: The unit price in the Bid Schedule shall be full compensation for each linear foot of forcemain installed and measured for payment. The price shall include furnishing, all fittings required including the cost of fittings, pipe fusion, excavation, backfill, compaction, laying sheeting, shoring, inspection, testing of pipe and fittings, restoring all disturbed areas and utilities, concrete encasement and all appurtenances to complete the work as shown on the Drawings and specified in the Contract Documents for a complete and ready-to-use installation.

ITEM 10 - 12" DIP CL52, 20" STEEL CASING JACK & BORE (SECTION "D")

- A. Measurement: The footage measured will be the actual number of lineal feet of Bore & Jack Construction complete in place as work performed under this item and measured from beginning to end along the longitudinal axis of each pipe run end to end of its respective steel casing.
- B. Payment: The unit price stipulated to be paid for each lineal foot of Bore & Jack sewer shall be full compensation for the actual number of lineal feet of Bore & Jack Construction including steel casing, DIP carrier pipe and boring and receiving pits installed, measured and accepted for payment purposes and shall include furnishing labor, materials, tools, appliances and equipment necessary to provide and install and test pipe, fittings and specials as specified and, in connection with same, to excavate, bed, backfill, shore, sheet, clear site, remove and dispose of existing structures, restore all disturbed utilities, structures, and site features plus provide all appurtenances to complete the work as shown on the drawings and specified in the Contract Documents for a complete and ready-for-use installation.
- C. Work hours in Section D are limited to the hours of 4:00 PM to 12:00 midnight Monday through Friday

ITEM 11 - 12" HDPE, DR17 FORCEMAIN (SECTION "E")

- A. Description: The work in this Item shall consist of furnishing and installing a 12" HDPE Forcemain as shown on the Drawings and/or specified. Measurements shall be made on a linear foot basis for the actual work performed under this item, measured along the horizontal projection of the longitudinal axis of the pipe. Price includes the installation of tracer wire, metallic tape, and 6 tracing wire stations
- B. Payment: The unit price in the Bid Schedule shall be full compensation for each linear foot of forcemain installed and measured for payment. The price shall include furnishing, all fittings required including the cost of fittings, pipe fusion, excavation, backfill, compaction, laying sheeting, shoring, inspection, testing of pipe and fittings, restoring all disturbed areas and utilities, concrete encasement and all appurtenances to complete the work as shown on the Drawings and specified in the Contract Documents for a complete and ready-to-use installation.
- C. Work hours in Section E are limited to the hours of 4:00 PM to 12:00 midnight Monday through Friday

ITEM 12 - TESTING (POINTS 1-2)

- A. Description: The unit bid price shall be made on the lump sum price to perform hydrostatic testing on the 12" forcemain located between tie-in point #1 and tie-in point #2. Test shall be done in accordance with ASTM F 2164 at a test pressure of 50 PSI.
- B. Payment: The unit price stated for the testing of the existing pipe shall be full compensation for all labor and equipment necessary to properly test the existing 12" as specified herein. The contractor is required to provide all water needed for testing.

ITEM 13 - CONNECT (TIE-IN POINTS #1- #2)

- A. Description: The work in this item shall consist of connecting the proposed forcemain to the existing system at the tie-in points #1 and #2. The work shall be done in coordination with the WWTP superintendent during typical business hours and average flow days (not during wet weather). Pump station can be shut down for 3-4 hour durations.
- B. Payment: The unit price stipulated to be paid for lump sum cost to connect proposed forcemain at said tie-in points and in order to complete the work as shown on the Drawings and specified in the Contract Documents for a complete and ready-for-use installation.

ALTERNATE ITEMS

ITEM A1 - 12" HDPE, DR11 HDD (SECTION "F")

- A. Description: The work in this Item shall consist of furnishing and installing a 12" HDPE Forcemain by means of Horizontal Directional Drilling (HDD) as shown on the Drawings and/or specified. Measurements shall be made on a linear foot basis for the actual work performed under this item, measured along the horizontal projection if the longitudinal axis of the pipe.
- B. Payment: The unit price in the Bid Schedule shall be full compensation for each linear foot of forcemain installed and measured for payment. The price shall include furnishing, all fittings required including the cost of fittings, pipe fusion, excavation, backfill, compaction, laying sheeting, shoring, inspection, and restoring all disturbed areas and utilities, concrete encasement and all appurtenances to complete the work as shown on the Drawings and specified in the Contract Documents for a complete and ready-to-use installation.
- C. Include the cost of bypass piping within Section F under this pay item.
- D. Work hours in Section A1 are limited to the hours of 4:00 PM to 12:00 midnight Monday through Friday

ITEM A2 - 12" HDPE, DR 11 PIPE BURSTING (SECTION "F")

- A. Description: The work in this Item shall consist of furnishing and installing a 12" HDPE Forcemain by means of Pipe Bursting within existing 12" CIP as shown on the Drawings and/or specified. Measurements shall be made on a linear foot basis for the actual work performed under this item, measured along the horizontal projection if the longitudinal axis of the pipe.
- B. Payment: The unit price in the Bid Schedule shall be full compensation for each linear foot of forcemain installed and measured for payment. The price shall include furnishing, all fittings required including the cost of fittings, pipe fusion, excavation, backfill, compaction, laying sheeting, shoring, inspection, and restoring all disturbed areas and utilities, concrete encasement and all appurtenances to complete the work as shown.
- C. Include the cost of bypass piping within Section F under this pay item.
- D. Work hours in Section A2 are limited to the hours of 4:00 PM to 12:00 midnight Monday through Friday

ITEM A3 - TESTING (POINTS 1-3)

- A. Description: The unit bid price shall be made on the lump sum price to perform hydrostatic testing on the 12" forcemain located between tie-in point #1 and tie-in point #3. Test shall be done in accordance with ASTM F 2164 at a test pressure of 50 PSI.
- B. Payment: The unit price stated for the testing of the existing pipe shall be full compensation for all labor and equipment necessary to properly test the existing 12" as specified herein. The contractor is required to provide all water needed for testing.

ITEM A4 - CONNECT (TIE-IN POINTS #1- #3)

- A. Description: The work in this item shall consist of connecting the proposed forcemain to the existing system at the tie-in points #1 and #3. The work shall be done in coordination with the WWTP superintendent during typical business hours and average flow days (not during wet weather). Pump station can be shut down for 3-4 hour durations. It should be assumed that the contractor will be required to provide and maintain temporary bypass piping during the construction within Section F paid under separate item.
- B. Payment: The unit price stipulated to be paid for lump sum cost to connect proposed forcemain at said tie-in points and in order to complete the work as shown on the Drawings and specified in the Contract Documents for a complete and ready-for-use installation.

THIS PAGE INTENTIONALLY LEFT BLANK

PROPOSAL TO THE VILLAGE OF WELLSVILLE, OHIO 12th Street Forcemain Improvements

TO: Mayor Susan A. Haugh Village of Wellsville 1200 Main Street Wellsville, Ohio 43968

To the VILLAGE OF WELLSVILLE hereinafter called "Owner").

,		
Gentlemen:		
Proposal of	(hereinafter called "BIDDER"), organized and existing under the laws of the State of Ohio doing business as	

In compliance with your Advertisement for Bids, BIDDER hereby proposes to perform all WORK for the construction of the 12th Street Forcemain Improvements in strict accordance with the CONTRACT DOCUMENTS, within the time set forth therein, and at the prices stated below.

By submitting this BID, the BIDDER, or in the case of a joint BID, each party thereto, certifies as to its own organization, that this BID has been arrived at independently, without consultation, communication, or agreement as to any matter relating to this BID with any other BIDDER or with any competitor.

The undersigned have full knowledge of the project site, Drawings, and the conditions of the proposal. The undersigned also, hereby agrees to furnish all the services, labor, materials and equipment necessary to complete these projects according to the Drawings and Specifications and to accept as full compensation the lump sum or unit prices stated in the Bid Schedule for the work and for use when calculating the price of a deduction or an increase in quantities.

BIDDER hereby agrees to commence WORK under this Contract on or before a date to be specified in the NOTICE TO PROCEED and to fully complete the PROJECT within the period stipulated in the INSTRUCTIONS TO BIDDERS. BIDDER further agrees to pay as liquidated damages and that the VILLAGE may retain from monies that are, or which may become due. The amount of such liquidated damages shall be as stipulated in the CONTRACT AGREEMENT FORM (Section 00500 herein).

* Insert "a corporation", "a partnership", or "an individual" as applicable.

The Bidder hereby acknowledges receipt of the following addenda:				
ADDENDUM NO.	DATE			
We further agree that the Owner may reject any or all bids.				
SUBMITTED BY:				
Firm, Corporation or Individual				
Address				
Telephone Number				
Contractor License Number				
Signature:	Date:			
NOTE: Evidence of authority to sign and the corporate seal must	it be affixed and attested by the Secretary.			
,	·····, · · · · · · · · · · · · · · · ·			
COMPLETION DATE: 90 Calendar Days commencing on the d	late as shown on Notice to Proceed for Final Completion.			

PROPOSAL TO THE VILLAGE OF WELLSVILLE, OHIO 12th Street Forcemain Improvements

BID SCHEDULE

Bid Iten	ltem Description	Est. Qty.	Unit	Unit Price Material	Unit Price Labor	Total Unit Price	Total Price
	General						
1	Bond & Insurance	1	Lump Sum			\$	\$
2	Mobilization	1	Lump Sum			\$	\$
3	Maintenance of Traffic	1	Lump Sum			\$	\$
	Base Bid		•				
4	Test of Existing Pipe	1	Lump Sum			\$	\$
5	12" HDPE Forcemain (Section "A")	1	Lump Sum			\$	\$
6	Air Release Station #1	1	Each			\$	\$
7	12" HDPE Forcemain (Section "B")	1	Lump Sum			\$	\$
8	Air Release Station #2	1	Each			\$	\$
9	12" HDPE, DR17 Forcemain (Section "C")	80	LF			\$	\$
10	12" DIP CL52, 20" Steel Casing Jack & Bore (SECTION "D")	120	LF			\$	\$
11	12" HDPE, DR17 Forcemain (Section "E")	240	LF			\$	\$
12	Testing (Points 1-2)	1	Lump Sum			\$	\$
13	Connect (Tie-in Points #1- #2)	1	Lump Sum			\$	\$
	Alternates						
A1	12" HDPE, DR11 HDD (Section "E")	320	LF			\$	\$
A2	12" HDPE, DR11 Pipe Bursting (Section "F")	320	LF			\$	\$
A3	Testing (Point 1-3)	1	Lump Sum			\$	\$
A4	CONNECT (TIE-IN POINTS #1- #3)	1	Lump Sum			\$	\$
	TOTAL						\$

TOTAL AMOUNT OF PROJECT (IN FIGURES)	
TOTAL AMOUNT OF PROJECT (IN WORDS)	

THIS PAGE INTENTIONALLY LEFT BLANK

BIDDER'S GENERAL INFORMATION

The Bidder shall furnish and notarize the following information. Additional sheets shall be attached as required. Failure to complete will cause the Bid to be non-responsive and may cause its rejection. No award will be made until all of the Bidder's General Information is provided to the Owner.

Names of Responsible Man	nagement Officer or Responsibl	e Management Employee	
BIDDER'S telephone number: ()			
Name of person who inspected the site of the proposed Work for the Bidder:			
Name: Date of inspection:			
Identify Surety Company and Agent who will provide the required Bonds on this Contract:		ract:	
Name of Surety:			
Address			
Surety Company Agent:			
Telephone Numbers: Agen	nt: ()	Surety: ()	
When was Bidder Company	y Organized?		
How many years has Bidde	r been engaged in the construc	tion business under the pr	esent firm or trad
List current contracts under construction by the Bidder, showing amount of each contract and completi			
CONTRACT/PROJECT		<u>AMOUNT</u>	COMPLETION
1			
2			- -
3			
Briefly describe the general	character of work normally per	formed by the Bidder.	

9.	Has Bidder ever failed to complete any contract awarded to you? If so, describe, list contract, amount, date and why:							
10.	Has Bidder ever defaulted on a contract? If so, list contract, amount, date and reason:							
11.	Attach to this BID the resume of the person who will be designated as General Construction Superintendent or on- site Construction Manager for the Bidder.							
12.	Attach to the BID a financial statement, references, and other information sufficiently comprehensive to permit an appraisal of the Bidder's current financial condition.							
13. The undersigned hereby authorizes and requests any person, firm, or corporation to furnish requested by the Local Public Agency in verification of the recitals comprising this state Qualifications.								
Date	d at	this	day of	, 20				
Bidde	er:	By	Title:					
State	of	County of						
being	duly sworn deposes and says that he	is	of	and that the answers to				
the fo	oregoing questions and all statements	therein contained are	e true and correct.					
Subs	cribed and sworn to before me this	day of		,20				
Nota	ry Public							
เพบเส	y Fubilic							
Му с	ommission expires:	20						

LIST OF SUBCONTRACTORS

The BIDDER is required to list in the spaces provided below, the SUBCONTRACTORS who will perform work under this BID in excess of 1% of the Contractor's Total Bid Price. The BIDDER shall also list the other required information for each SUBCONTRACTOR (Name, Address, Phone No., License Number, Work To Be Performed, MBE/WBE Business Owned Company, total amount of work to be performed in dollars and percent of total contract amount). Failure to comply with this requirement will render the BID as non-responsive and may cause its rejection.

The total cost of the work performed by SUBCONTRACTORS must not be more than fifty percent (50% of the total contract amount.

Work to be performed				
Subcontractor, Address, Phone Number				
License Number	MBE/WBE (Yes or No)			
	Percent of Total Contract			
Subcontractor, Address, Phone Number				
License Number	MBE/WBE (Yes or No)			
Total Dollar Amount	Percent of Total Contract			
Work to be performed				
Subcontractor, Address, Phone Number				
License Number	MBE/WBE (Yes or No)			
Total Dollar Amount	Percent of Total Contract			
Work to be performed				
Subcontractor, Address, Phone Number				
License Number	MBE/WBE (Yes or No)			
Total Dollar Amount	Percent of Total Contract			
Work to be performed				
Subcontractor, Address, Phone Number				
License Number	MBE/WBE (Yes or No)			
	Percent of Total Contract			
License Number	MBE/WBE (Yes or No)			
	Percent of Total Contract			

(Add additional sheets, if necessary.)

EXPERIENCE RECORD

The BIDDER shall furnish the following information on a minimum of three (3) completed projects, of recent date, involving work of similar type and complexity to this Project that the BIDDER successfully completed. List below all information to enable the OWNER to judge the experience and capability of the BIDDER to perform this Project work.

1.	Project Name	
	Contract Price	
	Owner:	Engineer:
	Name	Name
	Address	Address
	Phone No.	Phone No
	Contact	Contact
2.	Project Name	
	Contract Price	
	Date Completed	
	Owner:	Engineer:
	Name	Name
	Address	Address
	Phone No	Phone No
	Contact	
	Project Name	
	Contract Price	
	Date Completed	
	Owner:	Engineer:
	Name	Name
	Address	Address
	Phone No	Phone No
	Contact	Contact
	Project Name	
	Contract Price	
	Date Completed	
	Owner:	Engineer:
	Name	Name
	Address	Address
	Phone No	
	Contact	Contact

(Add additional sheets, if necessary.)

RECORD OF BIDDER'S EQUIPMENT

The BIDDER shall indicate below construction equipment he has available for Work under this CONTRACT. Information should include age of equipment, description, and existing physical conditions. Also list any equipment you intend to purchase or rent for use on the proposed work. If the BIDDER has previously prepared a description of their construction equipment with the information below, it may be attached to this sheet.

EQUIPMENT DESCRIPTION	AG	<u>SE</u>	CONDITION
1			
2			
3			
4			
5			
6			
7			
8			
9			
10			
11			
12			
13			
14			
15			
16			
17			
18			
19			
20			
21			
22			
23.			
(Add additional sheets, if necessary.)			

KNOW ALL PERSONS B	BY THESE PRESENTS, that w	ve, the under	signed,		
[Bidder]	, as PRINCI	IPAL, and			
		, a	s surety (ies), are	hereby held and	d firmly bound unto
_Village of Wellsville [Owner]		_, as OBLIG	EE in the penal s	um of the dollar	amount of the BID
submitted by the PRINCII	PAL to the OBLIGEE on the $_$		day of	, 20_	to undertake
the project known as	12 th Street Forcemain Improve	ements			
additive or deductive alter accepted by the OBLIGE (If this blank is not filled alternates.) Alternatively, including all accepted alter	herein shall be the dollar amornate proposals made by the PFE. In no case shall the penal sin, the penal sum will be the if the blank is filled in, the dollar arnates, in dollars and cents. (Amade, we hereby jointly and	RINCIPAL or sum exceed e full amount ar amount sta A percentag	t of the PRINCIF ated must not be I le is not accepta	PAL'S BID, incluess than the full ble) For the page	OBLIGEE that are dollars. dollars. ding all accepted amount of the BID yment of the penal
way impaired or affected b	vived, hereby stipulates and agr by any extension of time within vertice of any such extension.	which the OE			
Signed this	day of, 2	20			
Surety					

THE CONDITION OF THE ABOVE OBLIGATION IS SUCH, that whereas the above named PRINCIPAL has submitted a BID for the above referenced project;

Now, therefore, if the OBLIGEE accepts the BID of the PRINCIPAL and the PRINCIPAL fails to enter into a proper CONTRACT in accordance with the CONTRACT DOCUMENTS; and in the event the PRINCIPAL pays to the OBLIGEE the difference, not to exceed ten percent of the penalty hereof between the amount stated in the BID, and such larger amount for which the OBLIGEE may in good faith CONTRACT with the next lowest BIDDER to perform the work covered by the BID; or in the event the OBLIGEE does not award the CONTRACT to the next lowest BIDDER and resubmits the project for BIDDING, the PRINCIPAL pays to the OBLIGEE the difference not to exceed ten percent of the penalty hereof between the amount stated in the BID, or the costs, in connection with the resubmission, of printing new CONTRACT DOCUMENTS, required advertising, and printing and mailing notices to prospective BIDDERS, whichever is less, then this obligation shall be null and void, otherwise to remain in full force and effect. If the OBLIGEE accepts the BID of the PRINCIPAL, and the PRINCIPAL, within ten days after the awarding of the contract, enters into a proper contract in accordance with the CONTRACT DOCUMENTS, which said CONTRACT is made a part of this BOND the same as though set forth herein;

If PRINCIPAL shall well and faithfully do and perform the things agreed to be done and performed according to the terms of said contract; and shall pay all lawful claims of SUBCONTRACTORS, MATERIAL SUPPLIERS, AND LABORERS, for labor performed and materials furnished in the carrying forward, performing, or completing of said contract; we agreeing and assenting that this undertaking shall be for the benefit of any MATERIAL SUPPLIER OR LABORER having a just claim, as well as for the OBLIGEE herein; then this obligation shall be void; otherwise the same shall remain in full force and effect; it being expressly understood and agreed that the liability of the surety for any and all claims hereunder shall in no event exceed the penal amount of this obligation as herein stated.

The said surety hereby stipulates and agrees that no modifications, omissions, or additions, in or to the terms of the CONTRACT or in or to the Drawings or Specifications therefore shall in any way affect the obligations of said surety on its BOND.

IN WITNESS WHEREOF, the PRINCIPAL and the Surety have hereunto set their hands and seals, and such of them as are corporations have caused their corporate seals to be hereto affixed and these presents to be signed by their proper officers, the day and year first set forth above.

	, 20		day of	SIGNED and SEALED this
Principa				
		by:		
		title:		
Suret				
		by:		
Attorney-in-Fac				

NOTES: Attorney-in-Fact must attach certified and dated copy of this Power of Attorney.

Name and address of both Agent and Surety Company for the issued Bond must accompany bond.

Surety companies executing Bonds must appear on the Treasury Department's most current list (Circular 570 as amended) and must not exceed the underwriting limitation. Surety companies and their agents or attorneys-in-fact must be authorized to transact business in the state where the PROJECT is located and shall furnish proof of such authorization in the BID.

CERTIFICATION OF NON-SEGREGATED FACILITIES

their employees any segregated facilities at employees to perform their services at an maintained. The BIDDER certifies further segregated facilities at any of the BIDDERS perform their services at any location unde BIDDER agrees that a breach of this certific contract resulting from acceptance of this bemeans any waiting rooms, work areas, restrictocks, locker rooms and other storage or entertainment areas, transportation, and ho explicit directive or are, in fact, segregated chabit, local custom, or otherwise. The BIDD certification from proposed subcontractors for proposed subcontractors prior to the award	, certifies that they do not maintain or provide for any of the BIDDERS establishments, and that they do not permit y location, under their control, where segregated facilities are that they will not maintain or provide for their employees any establishments, and that they will not permit their employees to r their control where segregated facilities are maintained. The cation will be a violation of the Equal Opportunity clause in any oid. As used in this certification, the term "segregated facilities" froms and washrooms, restaurants and other eating areas, time dressing areas, parking lots, drinking fountains, recreation or using facilities provided for employees which are segregated by on the basis of race, color, religion, or national origin, because of ER agrees that (except where the BIDDER has obtained identical or specific time periods) they will obtain identical certifications from of subcontractors prior to the award of subcontracts exceeding risions of the Equal Opportunity clause, and that the BIDDER will
Note: The penalty for making false state	ements in offers is prescribed in 18 U.S.C. 1001.
Date	,20
	(Signature of Bidder's Representative)
	(Printed Name of Representative)
	(Title of Bidder's Representative)

SECTION 00440

CERTIFICATION OF NON-COLLUSION AFFIDAVIT

The undersigned BIDDER,	, certifies
partnership, company, association, organization of collusive or sham; that said bidder has not in a false or sham bid, and has not directly bidder or anyone else to put in a sham bid, not in any manner, directly or indirectly, sought the bid price of said bidder or of any other bid price, nor of that of any other bidder, nor to awarding the contract or anyone interested indirectly submitted his bid price or any break or data relative thereto, nor paid and will not company, association, organization, bid depositions.	made in the interest of or on behalf of any undisclosed person, ation, or corporation; that such bid proposal form is genuine and of directly or indirectly induced or solicited any other bidder to put or indirectly colluded, conspired, connived, or agreed with any or that anyone shall refrain from bidding; that said bidder has not by agreement, communication, or conference with anyone to fix dder, nor to fix any overhead, profit, or cost element of such bid secure any advantage against the VILLAGE OF WELLSVILLE in the proposed contract; that said bidder has not directly or down thereof, nor the contents thereof, nor divulged information pay a fee in connection therewith to a corporation, partnership, cository, nor to any member or agent thereof, nor to any other as have a partnership or other financial interest with said bidder in
Date, 20	
	Signature of Bidder's Representative
	Printed Name of Representative
	Title of Bidder's Representative

		Contract/Bid No
Stat	ate of:	
Cou	ounty of:	S
l sta	tate that I am(Title)	of and that I am authorized
		ners, directors, and officers. I am the person responsible in my firm
I sta	tate that:	
1.	The price(s) and amount of this BID have been agreement with any other contractor, bidder or	arrived at independently and without consultation, communication or potential bidder.
2.		and neither the approximate price(s) nor approximate amount of this or person who is a bidder or potential bidder, and they will not be
3.		nduce any firm or person to refrain from bidding on this contract, or to mit any intentionally high or noncompetitive bid or other form of
4.	The BID of my firm is made in good faith and not any firm or person to submit a complementary	of pursuant to any agreement or discussion with, or inducement from, $\boldsymbol{\sigma}$ or other noncompetitive bid.
5.	, its	ts affiliates, subsidiaries, officers, directors and employees are not
		ental agency and have not in the last four years been convicted or Federal law in any jurisdiction, involving conspiracy or collusion with ept as follows:
I sta	tate thatun	nderstands and acknowledges that the above representations are
mate	(Name of firm)	in awarding the
	(Na	lame of Public Entity)
cont is ar	ntract(s) for which this BID is submitted. I understa and shall be treated as fraudulent concealment for	and, and my firm understands, that any misstatement in this affidavit or of (Name of Public Entity)
the t	e true facts relating to the true facts to the submiss	(Name of Public Entity) ssion of bids for this contract.
		Name and Company Position
SW	VORN TO AND SUBSCRIBED BEFORE ME THIS	IS
	DAY OF, 20	20
Nota	tary Public	My Commission Expires

INSTRUCTIONS FOR NON-COLLUSION AFFIDAVIT

- 1. This Non-Collusion Affidavit is material to any contract awarded pursuant to this bid. According to the Ohio Revised Code, governmental agencies may require Non-Collusion Affidavits to be submitted together with bids.
- 2. This Non-Collusion Affidavit must be executed by the member, officer or employee of the bidder who makes the final decision on prices and the amount quoted in the bids.
- 3. Bid rigging and other efforts to restrain competition, and the making of false sworn statements in connection with the submission of bids are unlawful and may be subject to criminal prosecution. The person who signs the Affidavit should examine it carefully before signing and assure himself or herself that each statement is true and accurate, making diligent inquiry, as necessary, of all other persons employed by or associated with the bidder with responsibilities for the preparation, approval or submission of the bid.
- 4. In the case of a bid submitted by a joint venture, each party to the venture must be identified in the bid documents, and an Affidavit must be submitted separately on behalf of each party.
- 5. The term "complimentary bid" as used in the Affidavit has the meaning commonly associated with that term in the bidding process, and includes the knowing submission of bids higher than the bid of another firm, any intentionally high or noncompetitive bid, and any other form of bid submitted for the purpose of giving a false appearance of competition.
- 6. Failure to file an Affidavit in compliance with these instructions will result in disqualification of the bid.

SECTION 00450

CORPORATE RESOLUTION

I,	, Secre	tary of		
,	[NAME]			
a	TION, PARTNERSHIP, OR SOLE PROPRIE	, hereby certif	ies that the following	is a true and
[CORPORAT	FION, PARTNERSHIP, OR SOLE PROPRIE	ETORSHIP]		
correct copy of	f a recolution duly adopted by the Poord of [Directors of		
correct copy of	f a resolution duly adopted by the Board of D	DIRECTORS OF	[COMPANY]	, I
on	. 20 . to wit:		[00](11 7)(11)	
[DATI	, 20, to wit:			
	"Darahard that		- (() - () - () - ()	
	"Resolved, that[NA		or this Company,	
	AVI]	ıvı⊏j	is harahy	
	namely,[COMPAN	Y1	is fieleby	
	authorized and directed to enter into			
	performance bonds with		for the	
		JNICIPALITY]		
	purpose of furnishing labor and materials	as to	at	
	auch price and upon such tarms and	[PROJECT]		
	such price and upon such terms and omodifications thereto, as said			
	modifications thereto, as said	[NAME]		
	sole discretion small deem best, and th		binding upon the	
	Corporation.		0 .	
	Resolved, further, that said			
	is hereby sutherized and directed	[NAME]	divor unto coid	
	is hereby authorized and directed	to execute and de other instru		
	[OWNER]	0011611113010	ITICITIS WITICITITITIS	
	discretion he shall deem necessary to ca	arry out the foregoing re	solution."	
	•	, 5		
IN LAWENCE OF M	AUJEDEGE II. II. II. II. II. II. III. III. II			
IN WITNESS V	WHEREOF, I have hereunto set my hand and	affixed the seal of said (corporation at	
	th	is day of	20	and I further
	[ADDRESS] , thi	[N	MONTHI	, and marino
certify that said	id resolution is still in full force and effect.	•		
-				
				SECRETARY
				GLONLIANI

END OF SECTION

SEAL

READ BEFORE COMPLETING YOUR DMA FORM

Forms not conforming to the specifications listed below or not submitted to the appropriate agency or office will not be processed.

To complete this form, you will need a copy of the Terrorist Exclusion List for reference. The Terrorist Exclusion List can be found on the Ohio Homeland Security Web site at the following address:

http://www.homelandsecurity.ohio.gov/dma.asp

- Be sure you have the correct DMA form. If you are applying for a state issued license, permit, certification or registration, the "State Issued License" DMA form must be completed (HLS 0036). If you are applying for employment with a government entity, the "Public Employment" DMA form must be completed (HLS 0037). If you are obtaining a contract to conduct business with or receive funding from a government entity, the "Government Business and Funding Contracts" DMA form must be completed (HLS 0038). The Pre-certification form (HLS 0035) should only be completed if you are specifically instructed to do so by the agency or office requesting the form.
- Your DMA form is to be submitted to the issuing agency or entity. "Issuing agency or entity" means the government agency or office that has requested the form from you or the government agency or office to which you are applying for a license, employment or a business contract. For example, if you are seeking a business contract with the Ohio Department of Commerce's Division of Financial Institutions, then the form needs to be submitted to the Department of Commerce's Division of Financial Institutions. Do NOT send the form to the Ohio Department of Public Safety UNLESS you are seeking a license from or employment or business contract with one of its eight divisions listed below.
- Department of Public Safety Divisions: Administration Ohio Bureau of Motor Vehicles Ohio Emergency Management Agency Ohio Emergency Medical Services

Ohio Homeland Security* Ohio Investigative Unit Ohio Criminal Justice Services Ohio State Highway Patrol

•	"DO NOT SEND THE FORM TO OHIO HOMELAND SECURITY UNLESS OTHERWISE
	DIRECTED. FORMS SENT TO THE WRONG AGENCY OR ENTITY WILL NOT BE PROCESSED

*********	FOR	INSTRUC	TIONAL	USE O	NLY	*********
-----------	------------	---------	--------	-------	-----	-----------



Ohio Department of Public Safety **DIVISION OF HOMELAND SECURITY**

http://www.homelandsecurity.ohio.gov

PUBLIC EMPLOYMENT

In accordance with section 2909.34 of the Ohio Revised Code

DECLARATION REGARDING MATERIAL ASSISTANCE/NO ASSISTANCE TO A TERRORIST ORGANIZATION

This form serves as a declaration of the provision of material assistance to a terrorist organization or organization that supports terrorism as identified by the U.S. Department of State Terrorist Exclusion List (see the Ohio Homeland Security Division Web site for the Terrorist Exclusion List).

Any answer of "yes" to any question, or the failure to answer "no" to any question on this declaration shall serve as a disclosure that material assistance to an organization identified on the U.S. Department of State Terrorist Exclusion List has been provided. Failure to disclose the provision of material assistance to such an organization or knowingly making false statements regarding material assistance to such an organization is a felony of the fifth degree.

For the purposes of this declaration, "material support or resources" means currency, payment instruments, other financial securities, funds, transfer of funds, and financial services that are in excess of one hundred dollars, as well as communications, lodging, training, safe houses, false documentation or identification, communications equipment, facilities, weapons, lethal substances, explosives, personnel, transportation, and other physical assets, except medicine or religious materials.

"	AST NAME	FIRST N	AME			MIDDLE INITIAL
Н	OME ADDRESS					
CI	тү	STATE		ZIP	COUNTY	
H (OME PHONE		WORK PHONE		I	
In a	ECLARATION accordance with section 2909.32 (A)(2)(b) of reach question, indicate either "yes," or "no" in t			es must be truth	ful to the best of your k	knowledge.
1.	Are you a member of an organization on the U	.S. Department o	f State Terro	rist Exclusion Lis	st?	Yes No
2.	Have you used any position of prominence organization on the U.S. Department of State	•		to persuade of	thers to support an	Yes No
	Have you knowingly solicited funds or other the Terrorist Exclusion List?		· ·			☐Yes ☐No
4.	Have you solicited any individual for member Exclusion List?	ship in an organ	zation on the	e U.S. Departmo	ent of State Terrorist	Yes No
5.	Have you committed an act that you know, resources" to an organization on the U.S. Dep	-			"material support or	☐ Yes ☐ No
6.	Have you hired or compensated a person y Department of State Terrorist Exclusion Lis carrying out an act of terrorism?					Yes No

In the event of a denial of licensure due to a positive indication that material assistance has been provided to a terrorist organization, or an organization that supports terrorism as identified by the U.S. Department of State Terrorist Exclusion List, a review of the denial may be requested. The request must be sent to the Ohio Department of Public Safety's Division of Homeland Security. The request forms and instructions for filing can be found on the Ohio Homeland Security Division Web site.

CERTIFICATION

I hereby certify that the answers I have made to all of the questions on this declaration are true to the best of my knowledge. I understand that if this declaration is not completed in its entirety, it will not be processed and I will be automatically disqualified. I understand that I am responsible for the correctness of this declaration. I understand that failure to disclose the provision of material assistance to an organization identified on the U.S. Department of State Terrorist Exclusion List, or knowingly making false statements regarding material assistance to such an organization is a felony of the fifth degree. I understand that any answer of "yes" to any question, or the failure to answer "no" to any question on this declaration shall serve as a disclosure that material assistance to an organization identified on the U.S. Department of State Terrorist Exclusion List has been provided by myself or my organization. If I am signing this on behalf of a company, business or organization, I hereby acknowledge that I have the authority to make this certification on behalf of the company, business or organization referenced above.

X	
APPLICANT SIGNATURE	DATE

Forms not conforming to the specifications listed below or not submitted to the appropriate agency or office will not be processed.

• To complete this form, you will need a copy of the Terrorist Exclusion List for reference. The Terrorist Exclusion List can be found on the Ohio Homeland Security Web site at the following address:

http://www.homelandsecurity.ohio.gov/dma/dma.asp

- Be sure you have the correct DMA form. If you are applying for a state issued license, permit, certification or registration, the "State Issued License" DMA form must be completed (HLS 0036). If you are applying for employment with a government entity, the "Public Employment" DMA form must be completed (HLS 0037). If you are obtaining a contract to conduct business with or receive funding from a government entity, the "Government Business and Funding Contracts" DMA form must be completed (HLS 0038).
- Your DMA form is to be submitted to the issuing agency or entity. "Issuing agency or entity" means the government agency or office that has requested the form from you or the government agency or office to which you are applying for a license, employment or a business contract. For example, if you are seeking a business contract with the Ohio Department of Commerce's Division of Financial Institutions, then the form needs to be submitted to the Department of Commerce's Division of Financial Institutions. Do NOT send the form to the Ohio Department of Public Safety UNLESS you are seeking a license from or employment or business contract with one of its eight divisions listed below.
- Department of Public Safety Divisions:

Administration
Ohio Bureau of Motor Vehicles
Ohio Emergency Management Agency
Ohio Emergency Medical Services
Ohio Emergency Medical Services
Ohio State Highway Patrol

 * DO NOT SEND THE FORM TO OHIO HOMELAND SECURITY UNLESS OTHERWISE DIRECTED. FORMS SENT TO THE WRONG AGENCY OR ENTITY WILL NOT BE PROCESSED.

********	FOR	INSTRUCTIONAL	USE ONL	Y.	*******



APPLICANT SIGNATURE

X

OHIO DEPARTMENT OF PUBLIC SAFETY DIVISION OF HOMELAND SECURITY

GOVERNMENT BUSINESS AND FUNDING CONTRACTS

In accordance with section 2909.33 of the Ohio Revised Code

DECLARATION REGARDING MATERIAL ASSISTANCE/NONASSISTANCE TO A TERRORIST ORGANIZATION

COMPLETE THIS SECTION ONLY IF YOU ARE AN INDEPENDENT CONTRACTOR

This form serves as a declaration by an applicant for a government contract or funding of material assistance/nonassistance to an organization on the U.S. Department of State Terrorist Exclusion List ("TEL"). Please see the Ohio Homeland Security Division Web site for a copy of the TEL.

Any answer of "yes" to any question, or the failure to answer "no" to any question on this declaration shall serve as a disclosure that material assistance to an organization identified on the U.S. Department of State Terrorist Exclusion List has been provided. Failure to disclose the provision of material assistance to such an organization or knowingly making false statements regarding material assistance to such an organization is a felony of the fifth degree.

For the purposes of this declaration, "material support or resources" means currency, payment instruments, other financial securities, funds, transfer of funds, financial services, communications, lodging, training, safe houses, false documentation or identification, communications equipment, facilities, weapons, lethal substances, explosives, personnel, transportation, and other physical assets, except medicine or religious materials.

LAST NAME		FIRST NAME			MI	
HOME ADDRESS						
CITY	STATE		ZIP		COUNTY	
HOME PHONE			WORK PHONE			
COMPLETE THIS SECTION OF	NLY IF YOU ARE A	COMPA	NY, BUSINESS			
BUSINESS/ORGANIZATION NAME				PHON	E	
BUSINESS ADDRESS				<u> </u>		
CITY	STATE		ZIP		COUNTY	
BUSINESS/ORGANIZATION REPRESE	ENTATIVE NAME				TITLE	
 DECLARATION In accordance with section 2909.32 (A For each question, indicate either "yes," Are you a member of an organizatio Have you used any position of prom Department of State Terrorist Exclus Have you knowingly solicited funds List? Have you solicited any individual for Have you committed an act that you organization on the U.S. Departmen Have you hired or compensated a p Exclusion List, or a person you knew 	or "no" in the space proving on the U.S. Department inence you have with any sion List? or other things of value for membership in an organition know, or reasonably shout of State Terrorist Exclusiverson you knew to be a my to be engaged in planning.	ded. Response of State To country to ran organic zation on the country to the country to ran organic zation on the country to	errorist Exclusion List persuade others to zation on the U.S. D he U.S. Department mown, affords "mater an organization on the g, or carrying out an	st? support an organize partment of S of State Terror rial support or re the U.S. Department of terrorism	anization on the U.S. tate Terrorist Exclusion ist Exclusion List? esources" to an ment of State Terrorist	Yes No
If an applicant is prohibited from receivi Department of Public Safety to review the CERTIFICATION I hereby certify that the answers I have declaration is not completed in its enticorrectness of this declaration. I undo Department of State Terrorist Exclusion of the fifth degree. I understand that a as a disclosure that material assistance myself or my organization. If I am sign make this certification on behalf of the	e prohibition. Please see the prohibition. Please see the emade to all of the querety, it will not be procestand that failure to don List, or knowingly many answer of "yes" to ance to an organization idening this on behalf of a	ne Ohio Ho stions on ssed and lisclose th king false ny question entified or company,	this declaration are I will be automatic the provision of main statements regard in, or the failure to the U.S. Department business or organ	et true to the be ally disqualified terial assistant ling material a answer "no" to tent of State To ization, I here	est of my knowledge. I and the standard that I are to an organization assistance to such an organization or any question on this of the standard that I are to any question on this of the standard that I are to acknowledge that I are to such an organization or this of the standard that I are th	quest for review. understand that if this am responsible for the identified on the U.S. rganization is a felony declaration shall serve has been provided by

DATE

BASIS AND METHOD OF AWARD

- 1. Owner reserves the right to reject any and all Bids, to waive any and all informalities and to negotiate contract terms with the successful Bidder, and the right to disregard all nonconforming, nonresponsive or conditional bids. Discrepancies between words and figures will be resolved in favor of words. Discrepancies between the indicated sum of any column of figures and the correct sum thereof will be resolved in favor of the correct sum.
- 2. In evaluating Bids, Owners shall consider the qualifications of the Bidder, whether or note the Bids comply with the prescribed requirements and alternates and unit prices if requested in the Bid forms. The Owner intends to accept alternates (if any are accepted) in the order in which they are listed in the Bid Form but Owner may accept them in any order or combination.
- 3. Owner may consider the qualifications and experience of Subcontractors and other persons and organizations (including those who are to furnish the principal items of material or equipment) proposed for those portions of the Work as to which the identity of Subcontractors and other persons and organizations must be submitted as provided in the Supplementary Conditions. Operating costs, maintenance considerations, performance data and guarantees of materials and equipment may also be considered by Owner.
- 4. Owner may conduct investigations he deems necessary to assist in the evaluation of any Bid and to establish the responsibility, qualifications and financial ability of the Bidders, proposed Subcontractors, and other persons and organizations to do the Work in accordance with the Contract Documents to Owner's satisfaction within the prescribed time.
- 5. Owner reserves the right to reject the bid of any Bidder who does not pass investigations or evaluations to Owner's satisfaction. Owner my reject any Proposal where the unit price or individual lump sum prices are unbalanced and/or unfavorable to the Owner's interest.
- 6. Owner will not make any award or permit any award (subgrant or contract) at any tier to any party which is debarred or suspended or is otherwise excluded from or ineligible for participation in Federal assistance programs under Executive Order 12549, "Debarment and Suspension". Each Contractor and supplier (over \$25,000) shall complete Form 5700-49.
- 7. If Contract is awarded, it will be awarded to the lowest responsive responsible Bidder whose evaluation by Owner indicates to Owner that the award will be in the best interest of the Project.
- 8. If the Contract is awarded, Owner will give the Successful Bidder a "Notice of Award" within the time stated in the advertisement after the day of the Bid opening.
- 9. When Owner gives a "Notice of Award" to the Successful Bidder, it will be accompanied by at least three unsigned counterparts of the Agreement and three copies of all other Contract Documents. Within ten days thereafter, Contractor shall sign and deliver at least three counterparts of the Agreement to Owner with three copies of all other Contract Documents attached. Within fifteen days thereafter, Owner will deliver one copy of all fully signed counterparts to the Contractor.

CONTRACT AGREEMENT FORM

CONTRACT AGREEMENT FORM FOR VILLAGE OF WELLSVILLE

12th Street Forcemain Improvements

THIS AGREEMENT is dated the day of, 20	
BY AND BETWEEN	, hereinafter called CONTRACTOR and the
OWNER and CONTRACTOR, in consideration of the mutual covenants h	nereinafter set forth, agree as follows:

1. SCOPE OF WORK

The CONTRACTOR shall furnish all labor, materials, supplies, equipment and other facilities and things necessary or proper or incidental to complete performances of the work under this Contract for the OWNER as required by and in strict accordance with the applicable Contract Documents entitled, 12th Street Forcemain Improvement, for Wellsville, Ohio, and shall complete everything required by the Contract and Contract Documents.

2. **ENGINEER**

This project has been designed by GGJ, INC., 35585 Curtis Blvd. Unit C, Eastlake, Ohio 44095, who is hereinafter called ENGINEER and who will assume all duties and responsibilities and will have the rights and authority assigned to ENGINEER in the Contract Documents in connection with completion of the Work in accordance with the Contract Documents.

3. CONTRACT TIME

- 3.1 The Work will be substantially completed within <u>90 calendar days after the date when the contract Time commences to run as provided in Paragraph 2.3 of the General Conditions, and completed and ready for final payment in accordance with Paragraph 14.13 of the General Conditions within <u>30 calendar days after substantial completion.</u></u>
 - 3.1.1 Commencement of the demolition of existing facilities shall not commence without written authorization of the Engineer.
- 3.2 OWNER and CONTRACTOR recognize that time is of the essence of this Agreement and that OWNER will suffer financial loss if the Work is not complete within the time specified in Paragraph 3.1 above, plus any extensions thereof allowed in accordance with Article 12 of the General Conditions. They also recognize the delays, expense and difficulties involved in proving in a legal or arbitration proceeding the actual loss suffered by OWNER if the work is not complete on time. Accordingly, instead of requiring any such proof, OWNER and CONTRACTOR agree that as liquidated damages for delay (but not as a penalty) CONTRACTOR shall pay OWNER Seven Hundred Fifty Dollars (\$750.00) for each day that expires after the time specified in Paragraph 3.1 for Substantial Completion until the Work is substantially complete. After Substantial Completion if CONTRACTOR shall neglect, refuse or fail to complete the remaining work within the Contract Time or any proper extension thereof granted by OWNER, CONTRACTOR shall pay OWNER One-Thousand Dollars (\$1,000.00) for each day that expires after the time specified in paragraph 3.1 for completion and readiness for final payment.

4. CONTRACT PRICE

4.1 OWNER shall pay CONTRACTOR for performance of the Work in accordance with the Contract

Documents, in current funds, the sum of _	Dollars_ \$
(The amount shall be shown in both word	ds and figures; in the case of discrepancy, the amount shown in
words will govern.) in accordance with Art	icle 14 of the General Conditions.

4.2 The following percentages shall be used to calculate CONTRACTOR'S Fee (overhead and profit) for changes in the value of work per Article 11.6 of the General Conditions as modified by the Supplementary Conditions.

421	Labor and Material	(paragraph 11.6.1.1)	75	percent
⊤.∠. ।	Labor and material	(paragraph in.o.i.i	, ,	Perceil

4.2.2 Subcontractors (paragraph 11.6.1.2) 5 percent

5. PAYMENT PROCEDURES

CONTRACTOR shall submit Applications for Payment in accordance with Article 14 of the General Conditions. Applications for Payment will be processed by ENGINEER as provided in the General Conditions.

- 5.1 <u>Progress Payments</u> OWNER shall make progress payments on account of the Contract Price on the basis of CONTRACTOR'S Applications for Payment as recommended by ENGINEER, once each month during construction as provided below. All progress payments will be on the basis of the progress of the Work measured by the Schedule of Values provided for in Paragraph 14.1 of the General Conditions.
 - 5.1.1 Until the Work is 50% complete, progress payments will be in an amount equal to 90% of the work completed and 90% of materials and equipment not incorporated in the Work but delivered and suitably stored, less in each case the aggregate of payments previously made.
 - 5.1.2 When the work is 50% complete, reduction of the withholding to 5% of the dollar value of all Work satisfactorily completed to date will be made provided that the CONTRACTOR is making satisfactory progress and there is no specific cause for greater withholding.
 - 5.1.3 Upon substantial Completion, OWNER shall pay an amount sufficient to increase total payments to CONTRACTOR to 100% of the contract price, less only 1-1/2 times such amount as is required to complete any then remaining, uncompleted, minor items, which amount shall be certified by the ENGINEER.
- 5.2 <u>Final Payment</u> Upon final completion and acceptance of the Work in accordance with Paragraph 14.13 of the General Conditions, OWNER shall pay the remainder of the Contract Price as recommended by ENGINEER.

6. <u>INTEREST</u>

All monies not paid when due hereunder shall bear interest at the maximum rate allowed by law in Ohio for public contracts.

7. CONTRACTOR'S REPRESENTATIONS

In order to induce OWNER to enter into this Agreement, CONTRACTOR makes the following representations:

- 7.1 CONTRACTOR has familiarized himself with the nature and extent of the Contract Documents, Work, locality and with all local conditions and federal, state and local laws, ordinances, rules and regulations that in any manner may affect cost, progress or performance of the Work.
- 7.2 CONTRACTOR has studied carefully all reports of investigations and tests of subsurface and latent physical conditions at the site or otherwise affecting cost, progress or performance of the Work which were relied upon by ENGINEER in the preparation of the Drawings and Specifications and which have been identified in the Supplementary Conditions.
- 7.3 CONTRACTOR has made or caused to be made examinations, investigations and tests and studies of such reports and related data in those referred to in Paragraph 7.2 as he deems necessary for the performance of the Work at the Contract Price, within the Contract Time and in accordance with the other

- items and conditions of the Contract Documents; and no additional examinations, investigations, tests, reports or similar data are or will be required by CONTRACTOR for such purpose.
- 7.4 CONTRACTOR has correlated the results of all such observations, examination, investigations, tests, reports and data with the terms and conditions of the Contract Documents.
- 7.5 CONTRACTOR has given ENGINEER written notice of all conflicts, errors or discrepancies that he has discovered in the Contract Documents and the written resolution thereof by ENGINEER is acceptable to CONTRACTOR.

8. CONTRACT DOCUMENTS

The Contract Documents which comprise the entire agreement between OWNER and CONTRACTOR are attached to this Agreement, and made a part hereof and consists of the following:

- 8.1 This Agreement identified as Section 00500.
- 8.2 Contract Bonds, identified as Section 00610.
- 8.3 Workmen's Compensation Certification, identified as Section 00630.
- 8.4 Certificate of Owner's Fiscal Officer, identified as Section 00635.
- 8.5 Certificate of Owner's Legal Counsel, identified as Section 00640.
- 8.6 Notice of Commencement, identified as Section 00645.
- 8.7 Notice of Award, identified as Section 00680.
- 8.8 Notice to Proceed, identified as Section 00681.
- 8.9 Standard General Conditions of the Construction Contract, identified as Section 00700.
- 8.10 Supplementary Conditions, identified as Section 00800.
- 8.11 Evidence of insurance.
- 8.12 Specifications bearing the title <u>Project Manual</u>, including specifications for construction of: **12**th **Street Forcemain Improvements** for Wellsville, Ohio.
- 8.13 Drawings consisting of a Cover Sheet and Drawings numbered inclusive with each sheet bearing the general title as outlined in the Drawings Index of the Project Manual.
- 8.14 Addenda numbers ______ to _____ inclusive.
- 8.15 CONTRACTOR'S Bid. identified as Sections 00300, 00410, 00420, 00430, 00440, and 00450.
- 8.16 Documentation submitted by CONTRACTOR prior to Notice of Award.
- 8.17 Any Modification, including Change Orders, duly delivered after execution of Agreement.

There are no Contract Documents other than those listed above in this Article 8. The Contract Documents may only be altered, amended or repealed by a Modification (as defined in Section 1 of the General Conditions).

9. MISCELLANEOUS

- 9.1 Terms used in this Agreement which are defined in Article 1 of the General Conditions shall have the meanings indicated in the General Conditions.
- 9.2 No assignment by a party hereto of any rights under or interests in the Contract Documents will be binding

on another party hereto without the written consent of the party sought to be bound; and specifically but without limitation, monies that may become due and monies that are due may not be assigned without such consent (except to the extent that the effect of this restriction may be limited by law), and unless specifically stated to the contrary in any written consent to an assignment, no assignment will release or discharge the assignor from any duty or responsibility under the Contract Documents.

9.3 OWNER and CONTRACTOR each binds himself, his partners, successors, assigns and legal representatives to the other party hereto, his partners, successors, assigns and legal representatives in respect to all covenants, agreements and obligations contained in the Contract Documents.

IN WITNESS WHEREOF, the parties hereto have signed this Agreement in triplicate. One counterpart each has been delivered to OWNER, CONTRACTOR and ENGINEER. All portions of the Contract Documents have been signed or identified by OWNER and CONTRACTOR or by ENGINEER on their behalf.

This Agreement will be effective on	, 20
(SEAL) (Owner's Representative)	(SEAL (Contractor's Representative
Susan A Haugh	(Drinted Name of Department)
(Printed Name of Representative) Witness	(Printed Name of Representative
Address for giving notices to OWNER	Address for giving notices to CONTRACTOR
Village of Wellsville	
1200 Main Street	
Wellsville, Ohio 43968	

BID GUARANTY AND CONTRACT BOND

KNOW ALL PEOPLE BY THESE PRESENTS, that we, the undersigned
(Name and Address of Principal)
as Principal, and
(Name and Address of Surety)
as Surety, are hereby held and firmly bound unto
Village of Wellsville, 1200 Main Street, Wellsville, Ohio 43968
(Name and Address of Obligee/Owner)
hereinafter called the Obligee, in the penal sum of the dollar amount of the bid submitted by the Principal to the
Obligee on
to undertake the project known as: 12 th Street Forcemain Improvements
The penal sum referred to herein shall be the dollar amount of the Principal's bid to the Obligee, incorporating an additive or deductive alternate proposals made by the Principal on the date referred to above to the Obligee, whic are accepted by the Obligee. In no case shall the penal sum exceed the amount of
(\$

(IF THE ABOVE LINES ARE LEFT BLANK, THE PENAL SUM WILL BE THE FULL AMOUNT OF THE PRINCIPAL'S BID, INCLUDING ALTERNATES. ALTERNATIVELY, IF COMPLETED, THE AMOUNT STATED MUST NOT BE LESS THAN THE FULL AMOUNT OF THE BID, INCLUDING ALTERNATES, IN DOLLARS AND CENTS. A PERCENTAGE IS NOT ACCEPTABLE.) For the payment of the penal sum well and truly to be made, we hereby jointly and severally bind ourselves, our heirs, executors, administrators, successors, and assigns.

THE CONDITION OF THE ABOVE OBLIGATION IS SUCH, that whereas the above named Principal has submitted a bid on the above referred to project;

NOW THEREFORE, if the Obligee accepts the bid of the Principal and the Principal fails to enter into a proper contract in accordance with the bid, plans, details, specifications, and bills of material; and in the event the Principal pays to the Obligee the difference not to exceed ten percent (10%) of the penalty hereof between the amount specified in the bid and such larger amount for which the Obligee may in good faith contract with the next lowest bidder to perform the work covered by the bid; or in the event the Oblique does not award the contract to the next lowest bidder and resubmits the project for bidding, the Principal will pay the Obligee the difference not to exceed ten percent (10%) of the penalty hereof between the amount specified in the bid, or the costs, in connection with the resubmission, of printing new contract documents, required advertising and printing and mailing contract documents, required advertising and printing and mailing notices to prospective bidders, whichever is less, then this obligation shall be void, otherwise to remain in full force and effect. If the Obligee accepts the bid of the Principal and the Principal within ten (10) days after the awarding of the contract, enters into a proper contract in accordance with the bid, plans, details, specifications, and bills of material which said contract is made a part of this bond the same as though set forth herein, and IF THE SAID Principal shall well and faithfully perform each and every condition of such contract; and indemnify the Obligee against all damage suffered by failure to perform such contract according to the provisions thereof and in accordance with the plans, details, specifications, and bills of material therefore; and shall pay all lawful claims of subcontractors, material suppliers, and laborers, for labor performed and materials furnished in the carrying forward performing, or completing of said contract; we agreeing and assenting that this undertaking

shall be for the benefit of any material supplier or laborer having a just claim, as well as for the Obligee herein; then this obligation shall be void; otherwise the same shall remain in full force and effect; it being expressly understood and agreed that the liability of the Surety for any and all claims hereunder shall in no event exceed the penal amount of this obligation as herein stated.

THE SAID Surety hereby stipulates and agrees that no modification, omissions or additions, in or to the terms of said contract or in or to the plans and specifications therefore shall in any way affect the obligations of said Surety on this bond, and it does hereby waive notice of any such modifications, omissions or additions to the terms of the contract or to the work or to the specifications.

SIGNED AND SEALED this	day of	, 20	_•	
			-	Principa
			Ву:	
Witness				Title
				Surety
				Surety
			Ву:	
Witness				
				Attorney-In-Fac
				Surety Agents Address

SECTION 00620

PAYMENT BOND

	, as PRINCIPAL, and
· · · · · · · · · · · · · · · · · · ·	y bound unto the VILLAGE OF WELLSVILLE , its certain attorney,
successors, or assigns (hereinafter called the OBL	Inited State, for the payment of which sum will and truly to be made,
•	tives, successors, and assigns, jointly and severally firmly by these
	certain contract with said OBLIGEE, dated20, orcemain Improvements which contract and the specifications for as if set out herein.

NOW, THEREFORE, THE CONDITION OF THIS OBLIGATION IS SUCH that if said PRINCIPAL and all subcontractors to whom any portion of the work provided for in said contract is sublet and all assignees of said PRINCIPAL and of such subcontractors shall promptly make payment for all material furnished, labor supplied or performed, rental for equipment employed, and services rendered by public utilities in or in connection with the prosecution of the work, whether or not the said material, labor, equipment, or services enter into and become component parts of the work or improvement contemplated in said contract, of in any amendment or extension of or addition to said Contract, then the above obligation shall be void; otherwise to remain in full force and effect, PROVIDED, however, that this bond is subject to the following conditions and limitations:

- (a) All persons who have performed labor, rendered services or furnished materials or machinery, shall have a direct right of action against the PRINCIPAL and surety on this bond, which right of action shall be asserted in proceedings instituted in the State in which labor was performed, services rendered of materials furnished under said contract in more than one state, then in any such state). Insofar as permitted by laws of such state, such right of action shall be asserted in a proceeding instituted in the name of the OBLIGEE to the right and benefit of the person instituting such action and any or all other persons having claims hereunder, and any other person having a claim hereunder shall have the right to be made a party to such proceedings (but not later than 2 years after the complete performance of said Contract and final settlement thereof) and to have such claim adjudicated in such action and judgment rendered thereon.
- (b) The surety shall not be liable hereunder for any damages or compensation recoverable under any workmen's compensation or employer's liability statute.
- (c) In no event shall the surety be liable for a greater sum than the penalty of this bond, or subject to any suit, action or preceding thereon that is instituted later than 2 years after the complete performance of said Contract and final settlement thereof.
- (d) As used herein: The term "person" refers to any individual, firm or corporation who have furnished materials or machinery or public utility services to be used on or incorporated in the work or the prosecution thereof provided for in said Contract or in any amendment or extension of or addition to said Contract, and/or to any person engaged in the prosecution of the work provided for in said Contract of in any amendment or extension of or addition to said Contract who is an agent, servant or employee of the PRINCIPAL or of any subcontractor, or of any assignee of said PRINCIPAL, or any subcontractor, or any assignee of said principal or of said subcontractor, and such labor or mechanic, but shall not include office employees not regularly stationed at the site of the work.

The said surety, for value received, hereby stipulates and agrees that no charge, extension of time, alteration or addition to the terms of the Contract, or to the work to be performed thereunder or the Specifications accompanying the same, shall in any way affect its obligations on this bond, and it does hereby waive notice of any such change, extension of time alteration of addition to the terms of the Contract or to the work or to the Specifications.

SIGNED, SEALED AND DELIVERED IN	ORIGINAL COUNTERPARTS THIS	day of, 20
		(Individual Principals sign here)
	BY:	
	TITLE:	(SEAL)
	BY:	
Attest:	TITLE:	(SEAL)
Ву:	BY:	
Title:	TITLE:	(SEAL)
Attest:		(Corporate Principal sign here)
Ву:	BY:	
Title:	TITLE:	(SEAL)
		(Surety Sign Here)
	BY:	
	TITLE:	(SEAL)
The rate of premium charges is \$	per thousand.	
The total amount of the premium charged \$		
(The above must be filled in by the Corporate	Surety.)	

NOTE: Date of Bond must not be prior to date of NOTICE OF AWARD. If CONTRACTOR is Partnership, all partners should execute Bond.

Surety companies executing Bonds must appear on the Treasury Department's most current list (Circular 70 as amended) and be authorized to transact business in the State where the Project is located.

SECTION 00630

WORKERS' COMPENSATION CERTIFICATION

deposes and accepts	s the provisions of Workers Co	, being duly sworn according to law ompensation for the State of Ohio, with its supplements and r in accordance with the terms of said Act with
	(Name of Insurance	Company, with Policy Number)
Date	, 20	(Signature of Contractor's Representative)
		(Printed Name of Representative)
		(Title of Contractor's Representative)

SECTION 00635

CERTIFICATE OF FISCAL OFFICER

I, <u>Cassandra Bloor</u>		, duly	appointed and	acting Fiscal Officer of the
Village of Wellsville	, do	hereby certify that a	copy of the fore	egoing CONTRACT has beer
received by me from the Auditor o	of Village of Wellsy	ville	and	that I hereby certify that the
amount of		(\$	5) required to meet the paymen
of this CONTRACT has been lawfu	ally appropriated or a	uthorized or directed	for such purpo	se of complying with the terms
and conditions of the foregoing (CONTRACT, and is	on deposit or in th	e process of c	collection to the credit of the
appropriate fund and the same is	free from any previo	us encumbrances.		
WITNESS MY HAND this(Day)	day of	(Month)	, 20	_, at
(Day)		(MOHUI)	(Teal)	
				Fiscal Office
				i iscai Office
			(Pr	inted Name of Fiscal Officer

SECTION 00640

CERTIFICATE OF LEGAL COUNSEL

On t	his day of		, 20, I,	Andrew Beech	, Solicitor
of _	Village of Wellsville	(Month)	(Year)	do hereby approve the foregoin	ng CONTRACT with
	(0 , i , i)		as to form.		
	(Contractor)				
				S	ignature of Solicitor
					Andrew Beech
				Printe	ed Name of Solicitor

OWNER'S NOTICE OF COMMENCEMENT

NOTICE OF COMMENCEMENT OF A PUBLIC IMPROVEMENT PURSUANT TO OHIO REVISED CODE §1311.25.2

State of Oh County of C) ss.		
	Susan A. Haugh (Public Authority's Authoriz		ant"), being first duly sworn, says that:
1.	Affiant is the Mayor Title	of the	Village of Wellsville "Public Authority"
2.	The name and address of the P Mayor Susan A. Haugh Village of Wellsville 1200 Main Street Wellsville, Ohio 43968	•	
3.	The Public Authority will be comrand any identification number) Wellsville, Ohio 43968	mencing a public improvement iden 12 th Street Forcemain Improvemen	tified as follows: (project name, location, ts, Village of Wellsville, 1200 Main Street,
4.	the day of	, 20	oal Contractor for the improvement was: and their trades working on this public
	improvement: NAME	ADDRESS	TRADE
5.	The following are the names and PRINCIPAL CONTRACTOR	d addresses of the sureties of the p	orincipal contractors: ADDRESS OF SURETY

6. For the purpose of serving an affidavit pursuant to Revised Code §1311.26, serv	rice may be mad	le upon the
following representative of the Public Authority: Susan A. Haugh Name 1200 Main Street. Wellsville, Ohio 43968 Address	Mayor Title	at
FURTHER AFFIANT SAYETH NAUGHT.		
Signature		
SWORN TO BEFORE ME and subscribed in my presence this day of _		_, 20
Notary Public		(SEAL)

ONE-YEAR GUARANTEE

Contractor shall guarantee all work, labor, materials, and equipment provided for a period of one year from the date that final payment is due. The following shall be completed as part of the project closeout process.

Project: <u>12^t</u>	Street Forcemain Improvements
Owner:	Village of Wellsville
Contractor:	
Contractor Address:	
Project Manager:	
Phone Number:	
Contract Start	
Contract Completion Date:	
One-Year Guarantee Start Date:	(Date of Contract Completion Certificate)
One-Year Guarantee Completion Date:	
owner(s). All available mar subject contract are attached correct defects or deficienci improper use, extremely heastorms or flooding if the spectrum of the undersigned hereby certhereof. The undersigned fut o sub-contractors, laborers receipt of requested final parameters.	
	nt, the undersigned does hereby release the property owner(s) and the Owner, Village of claims which may arise under or by virtue of this contract.
Contractor (Company Name)
Signature and Title of Office	, Partner or Individual
Date	
Witness	<u></u>

DELINQUENT PERSONAL PROPERTY STATEMENT

Name of Bidder:	
Address:	
Having been awarded a contract by Village of Wellsville, C	hio, hereby affirms under oath, pursuant to the Ohio Revised
Code Section 5719.042 (see Section 00610-2) that at the	e time this bid was submitted, my company (was) (was not)
charged with delinquent personal property taxes on the ger	neral tax list of personal property for Columbiana County, Ohio.
If such charge for delinquent personal property tax exists	s on the general tax list of personal property of Columbiana
County, Ohio the amount of such due and unpaid delinque	nt taxes, including due and unpaid penalties and interest shall
be set forth below.	
A copy of this statement shall be transmitted by the Bido	ler to the county treasurer within thirty days of the date it is
submitted. A copy of this statement shall also be incorpor	rated into the contract made between the
Village of Wellsville and	
(Name of Owner)	(Name of Bidder)
thereof.	
Delinquent Personal Property Tax: \$	
Penalties: \$.
Interest: \$	S
Bidder:	
Ву	:
Title	:
Subscribed in my presence, and sworn to me this	day of, 20
	Notary Public

SEAL

Ohio Revised Code Section 5791.042

5791.042 Successful bidders on contract with a taxing district to disclose any delinquent personal property taxes.

After the award by a taxing district of any contract let by competitive bid and prior to that time the contract is entered into, the person making a bid shall submit to the district's fiscal officer a statement affirmed under oath that the person with whom the contract is to be made was not charged at the time the bid was submitted with any delinquent personal property taxes on the general tax list of personal property of any county in which the taxing district has territory or that such person was charged with delinquent personal property taxes on any such tax list, in which case the statement shall also set for the amount of such due and unpaid delinquent taxes and any due and unpaid penalties and interest thereon. If the statement indicates that the taxpayer was charged with any such taxes, a copy of the statement shall be transmitted by the fiscal officer to the county treasurer within thirty days of the date it is submitted.

A copy of the statement shall also be incorporated into the contract, and no payment shall be made with respect to any contract to which this section applies unless such statement has been so incorporated as a part thereof.

HISTORY: 1982 H 379, eff. 9-21-82

CROSS REFERENCES

See Baldwin's Ohio School Law, Text 105.07

NOTICE OF AWARD

		EFFECTIVE DATE	20
ГО:		-	
ADDRESS	[BIDDER] S:	-	
		-	
PROJECT	: 12 th Street Forcemain Improvements	-	
CONTRAC	CT FOR: VILLAGE OF WELLSVILLE	-	
You are he are the app	ereby notified that your Bid dated	for the above Contract has been ntract for the above named project.	considered. You
Γhe Bid Pr	rice of your contract is \$	_	
	ies of each of the proposed Contract Documents accon vered separately or otherwise made available to you in		s of the Drawings
ou must	comply with the following conditions precedent within 1	4 days of the Effective Date of this N	lotice of Award.
	u must deliver to the Owner six (6) fully executed cou cuments.	nterparts of the Agreement, including	g all the Contract
Cer	u must deliver with the executed Agreement, the Partificate as specified in the Instructions to Bidders, The inditions.		
	comply with these conditions within the time specified w Notice of Award, and to declare your Bid Security forfe		id abandoned, to
	days after you comply with the foregoing conditions, the ment with the Contract Documents attached.	Owner will return to you one fully sign	ed counterpart of
OWNER: _	VILLAGE OF WELLSVILLE		
Ву:			
Γitle:			
Copy to Er	ngineer by Certified Mail		
	Return Receipt Requested		
	ACCEPTANCE OF	<u>NOTICE</u>	
	the above NOTICE OF AWARD is hereby acknowledged day of, 20	ged by(Bidder)	,
Зу:			
Γitle			

NOTICE TO PROCEED

			EFFECTIVE DA	TE	20
To:					
Address:					
Address.					
	46				
Project Title:	12 th Street Forcemain Impr	ovements			
Contract for:	Village of Wellsville				
this Notice to	oy notified that the Contract T Proceed. By that date, you ith the provisions in Section 3	are to start perf	orming your obligation		
The Time or D calendar days	Pate of Final Completion is _ after the Effective Date of th	on is Notice to Proc	eed.	, 20	_, which is
	the Contract Agreement prov shed contract completion date			nages for each ca	alendar day after the
	g any Work at the site, Paragra uments and verify figures and				
Also, before s	tarting any Work at the site, 0	Contractor must:			
1. Submit to	o the Engineer the Proposed	Schedule called	for in Section 01300 S	Submittals.	
		VILLA	GE OF WELLSVILLE		
		Ву:			_
		Title: _			_
ACCEPTANC	E OF NOTICE				
Receipt of the	above NOTICE TO PROCE	ED is hereby acl	knowledged by		
	, this the	day of		, 20	_
			(month)	(yea	ar)
Bidder					
Ву					
Title		<u>—</u>			
Copy to Engin	eer (Use Certified Mail, Retu	rn Receipt Requ	ested)		

CONTRACTOR'S PAY REQUEST

OWNER:	APPLICATION NO.: WORK COMPLETED TO:	
	JOB NUMBER:	
CONTRACTOR:	ENGINEER: GGJ., INC.	oulevard, Unit C
PROJECT:		
1 ORIGINAL CONTRACT PRICE 2 APPROVED CHANGE ORDERS 3 CURRENT CONTRACT PRICE (Line 1 + 2) 4 CONTRACT COMPLETED TO DATE 5 CHANGE ORDER COMPLETED TO DATE 6 STORED MATERIAL 7 TOTAL COMPLETED TO DATE (Line 4 + 5 +6)		
8 RETAINAGE a. 8% of completed work b. 10% of stored work Total Retainage (Line 8a + 8b)		- -
9 TOTAL EARNED LESS RETAINAGE (Line 7 less Line 8 total)		
10 LESS PREVIOUS PAYMENTS (Line 9 from prior certificate)		
11 CURRENT PAYMENT DUE		
CHANGE ORDER SUMMARY Total changes approved in previous months by Owner	ADDITIONS	DEDUCTIONS
Total approved this Month		
TOTALS		
NET CHANGES by Change Order	r	
CONTRACTOR: CONTRACTOR'S CERTIFICATE: I hereby certify that the above material conditions of the contract for the above work, and that payment has BY:	not been recevied and therefore is due ar	
ENGINEER: GGJ., INC. ENGINEER'S CERTIFICATE FOR PAYMENT: In accordance with t above application, the Engineer certifies to the Owner that to the be indicated, the quality of the Work is in accordance with the Contract	st of the Engineer's knowledge, Informatio Documents, and the Contractor is entitled	on and belief, the Work has progressed as it to payment of the AMOUNT CERTIFIED.
<u>BY:</u>	DATE:	
OWNER:		
BY:	DATE:	

APPLICATION FOR PAYMENT UNIT PRICE BREAKDOWN

Cut Off Date: Pay Request No.:

	Description of Work	Units	Bid Quanity	Unit Price	Total Bid Price	Total Completed Quanity	Total Completed Price	Previous Completed Quanity	Previous Completed Price	Current Inv. Completed Quanity	Current Inv. Completed Price	Percent Complete
1												
2												
3												
4												
5												
6 7												
8												
9												
10												
11												
12												
13												
14												
15												
16												
17												
18												
19												
20												
21												
22												
23												
24												
25												
26												
27												
28												

TOTALS:

CHANGE ORDER

No.

PROJECT:				GGJ NO.			
DATE OF ISSUA	NCE:			EFFECTIVE DATE:			
						L	
OWNER:				OWNER's CO	NTRACT NO		
CONTRACTO R				ENGINEER:	GGJ, Inc. 34675 Melinz Eastlake, Ohio	Parkway, Suite 106 0 44095	
You are directed t	You are directed to make the following changes in the Contract Documents:						
Description:							
Reason for change	Order:						
Attachments:							
CITAN	CE IN CONTE		DICE.	CITT	ANCE DI CO		
	GE IN CONTR	RACTP	RICE:			NTRACT TIMES:	
Original Contract	Price:			Original Contra		(days or dates)	
				Substantial Com			
				Ready for Final	Payment:		
Net changes from pr	revious Change O	Orders No	o to No	Net changes from previous Change Orders No to No			
Contract Price pri	or to this Chan	ge Orde	er:	Contract Times	s prior to this	Change Order:	
		6		Substantial Com		- · · · · · · · · · · · · · · · · · · ·	
				Ready for Final Payment:			
				•	•		
Net Increase (Deci	rease) of this Ch	hange O	rder:	Net Increase (D	Decrease) of thi	s Change Order: (days)	
Contract Price wit	h all annroved	Change	Orders:	Contract Times	s with all annr	oved Change Orders:	
	ar un upproveu	Change	o Gracis.	Substantial (oved Shange States.	
		Days or	r dates				
		Ready for fin	1 .				
RECOMMENDE	D:		APPROVED:		ACCEP	ΓED:	
By:			By:		By:		
	J, Inc.		Owner (Author	ized Signature)		ntractor (Authorized Signature)	
Date:			Date:		Date:		

CERTIFICATE OF SUBSTANTIAL COMPLETION

PROJECT
DATE OF ISSUANCE
OWNER
OWNER'S CONTRACT NO
CONTRACTORENGINEER
This Certificate of Substantial Completion applies to all Work under the Contract Documents or to the following specified parts thereof:
TOOWNER
OWNER
AND TOCONTRACTOR
CONTRACTOR
The Work to which this Certificate applies has been inspected by authorized representatives of OWNER CONTRACTOR and ENGINEER, and that Work is hereby declared to be substantially complete in accordance with the Contract Documents on
DATE OF SUBSTANTIAL COMPLETION
A tentative list of items to be completed or corrected is attached hereto. This list may not be all-inclusive, and the failure to include an item in it does not alter the responsibility of CONTRACTOR to complete all the Work accordance with the Contract Documents. The items in the tentative list shall be completed or corrected by CONTRACTOR withindays of the above date of Substantial Completion.
EJCDC No. 1910-8-D (1990 Edition) Prepared by the engineers Joint Contract Documents Committee and endorsed by the Associated General Contractors of America.

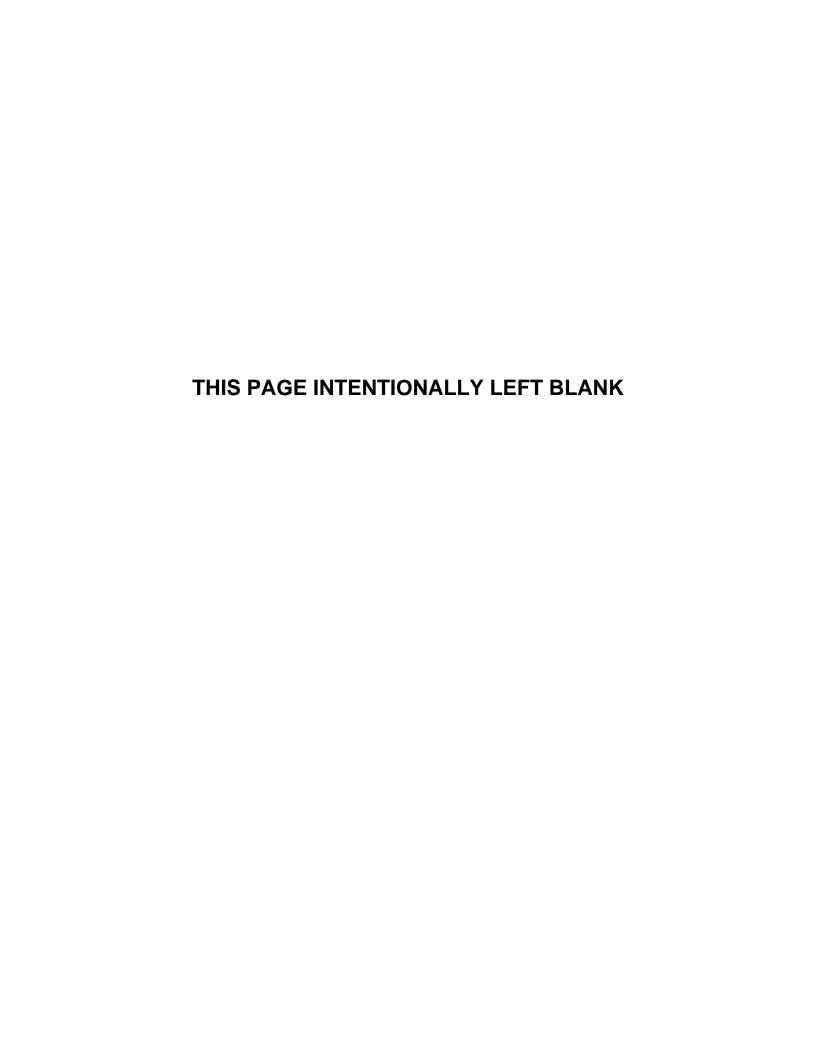


To All Whom It May Concern:		
WHEREAS, the undersigned has be	een employed by (A)	
to furnish labor and materials for (B)		
under a contract (C)		
for the improvement of the premises descr	ibed as (D)	
in the (City-V	/illage) of	
County of	, State of	
of which		
		is the Owner.
NOW, THEREFORE, this	day of	, 20
does hereby waive and release to the exte to and on said above-described premises, or to become due from the owner, by virtu	receipt whereof is hereby acknown only of the aforesaid amount and the improvements thereon, ue of said contract, on account of	owledged by the undersigned, the undersigned, any lien rights to, or claim of lien with respect and on the monies or other considerations due of labor, services, materials, fixtures, apparatus premises, but only to the extent of the payment
	(F)(Name of sole ov	vnership, corporation or partnership) (SEAL)
(Affix Corporate Seal Here)	(Signature o	(SEAL) f Authorized Representative)
		TITI C

INSTRUCTIONS FOR PARTIAL WAIVER:

- A) Name person or firm with whom you agreed to furnish either labor, or services, or materials, or both.
- B) Fill in nature and extent of work; strike the work labor or the word materials if not in your contract.
- C) If you have more than one contract on the same premises, describe the contract by number if available, date and extent of work.
- D) Furnish an accurate enough description of the improvements and location of the premises so that it can be distinguished from any other property.
- E) Amount shown should be the amount actually received on that date.
- F) If waiver is for a corporation, corporate name should be used, corporate seal affixed and title of officer signing waiver should be set forth; if waiver is for a partnership, the partnership name should be used, partner should sign and designate himself as partner.
- G) To be prepared and submitted with each estimate; preparation to be by Prime, Sub-Contactors, and Suppliers that are included in the estimate.

Construction Industry Affairs Committee of Chicago



To All Whom It May Concern:		
WHEREAS, the undersigned has b	peen employed by (A)	
to furnish labor and materials for (B)		
under a contract (C)		
for the improvement of the premises desc		
in the (City-	Village) of	
County of	, State of	
of which		
		is the Owner.
NOW, THEREFORE, this	day of	, 20
for and in consideration of the sum of (E) Dollars paid simultaneously herewith, undersigned does hereby waive and reledescribed premises, and the improveme due from the owner, on account of labor may hereafter be furnished by the unders	the receipt whereof is hereby ac ease any lien rights to, or claim of l nts thereon, and on the monies or r, services, materials, fixtures, appa	lien with respect to and on said above- other considerations due or to become tratus or machinery heretofore or which
	(F)(Name of sole owne	(SEAL) ership, corporation or partnership)
(Affix Corporate Seal Here)	(Signature of Au	(SEAL) uthorized Representative)
		TITLE

INSTRUCTIONS FOR FINAL WAIVER:

- (A) Name person or firm with whom you agreed to furnish either labor, or services, or materials, or both.
- (B) Fill in nature and extent of work; strike the work labor or the word materials if not in your contract.
- (C) If you have more than one contract on the same premises, describe the contract by number if available, date and extent of work.
- (D) Furnish an accurate enough description of the improvements and location of the premises so that it can be distinguished from any other property.
- (E) Amount shown should be the amount actually received and equal to total amount of contract as adjusted.
- (F) If waiver is for a corporation, corporate name should be used, corporate seal affixed and title of officer signing waiver should be set forth; if waiver is for a partnership, the partnership name should be used, partner should sign and designate himself as partner.

Construction Industry Affairs Committee of Chicago



STANDARD GENERAL CONDITIONS OF THE CONSTRUCTION CONTRACT

Prepared by

Engineers Joint Contract Documents Committee

And

Issued and Published Jointly By

PROFESSIONAL ENGINEERS IN PRIVATE PRACTICE
A Practice division of the
NATIONAL SOCIETY OF PROFESSIONAL ENGINEERS

AMERICAN CONSULTING ENGINEERS COUNCIL

AMERICAN SOCIETY OF CIVIL ENGINEERS

CONSTRUCTION SPECIFICATIONS INSTITUTE

This document has been approved and endorsed by

The Associated General

Contractors of America

These General Conditions have been prepared for use with the Owner-Contractor Agreements (No. 1910-A-1 or 1910-8-A-2) (1990 Editions). Their provisions are interrelated and a change in one may necessitate a change in the others. Comments concerning their usage are contained in the Commentary on Agreements for Engineering Services and Contract Documents (No. 1910-9) (1986 Edition). For guidance in the preparation of Supplementary Conditions, see Guide to the Preparation of Supplementary Conditions (No. 1910-17) (1990 Edition). When bidding is involved, the Standard Form of Instructions to Bidders (No. 1910-12) (1990 Edition) may be used.

TABLE OF CONTENTS OF GENERAL CONDITIONS

Δr	ticle or Pa	aragraph	Page	Article or F	Paragraph	Page
	ımber & T		Number	Number &		Number
			Nullibel	2.5-2.7	Before Starting Construction	
١.	DEFINITI		40	2.0 2.1	CONTRACTOR's Respons	
	1.1	Addenda				
	1.2	Agreement			Report: Preliminary Schedu	iles.
	1.3	Application for Payment	13		Delivery of Certificates of	
	1.4	Asbestos	13		Insurance	
	1.5	Bid	13	2.8	Preconstruction Conference	
	1.6	Bidding Documents		2.9	Initially Acceptable Schedule	es16
	1.7	Bidding Requirements				
	1.8	Bonds		3. CONTRA	ACT DOCUMENTS: INTENT,	
	1.9	Change Order			ING, REUSE	16
				3.1-3.2	Intent	
	1.10	Contract Documents		3.3	Reference to Standards and	
	1.11	Contract Price		0.0	Specifications of Technical	
	1.12	Contract Times				Societies.
	1.13	CONTRACTOR			Reporting and Resolving	40
	1.14	defective	13		Discrepancies	
	1.15	Drawings	13	3.4	Intent of Certain Terms or Ad	
	1.16	Effective Date of the Agreement	13	3.5	Amending Contract Docume	
	1.17	ENGINEER		3.6	Supplementing Contract Doo	cuments .17
	1.18	ENGINEER'S Consultant		3.7	Reuse of Documents	17
	1.19	Field Order				
	1.20	General Requirements		4. AVAILAB	ILITY OF LANDS: SUBSURFA	ACE & PHYSICAL
	1.21	Hazardous Waste			ONS: REFERENCE POINTS.	
			14	4.1	Availability of Lands	
	1.22	Laws and Regulations: Laws or	4.4	4.2	Subsurface and Physical Co	
	4.00	Regulations		4.2.1	Reports and Drawings	
	1.23	Liens		4.2.1		
	1.24	Milestone		4.2.2	Limited Reliance by CONTR	
	1.25	Notice of Award	14		Authorized: Technical Data	
	1.26	Notice to Proceed	14	4.2.3	Notice of Differing Subsurfac	
	1.27	OWNER	14		Physical Conditions	
	1.28	Partial Utilization	14	4.2.4	ENGINEER's Review	
	1.29	PCBs	14	4.2.5	Possible Contract Document	s Change.18
	1.30	Petroleum		4.2.6	Possible Price and Times Ac	ljustments.18
	1.31	Project		4.3	Physical Conditions - Under	ground
	1.32	Radioactive Material			Facilities	
	1.33	Resident Project Representative		4.3.1	Shown or Indicated	
	1.34			4.3.2	Not Shown or Indicated	
		Samples		4.4	Reference Points	
	1.35	Shop Drawings		4.5	Asbestos, PCBs, Petroleum,	
	1.36	Specifications		4.5		
	1.37	Subcontractor			Waste or Radioactive Mate	11a1 20
	1.38	Substantial Completion			NE BIOLE ANGE	
	1.39	Supplementary Conditions	14		ND INSURANCE	
	1.40	Supplier	14		Performance, Payment & Ot	
	1.41	Underground Facilities		5.3	Licensed Sureties and Insure	ers;
	1.42	Unit Price Work			Certificates of Insurance	21
	1.43	Work		5.4	CONTRACTOR's Liability In:	surance 21
	1.44	Work Change Directive		5.5	OWNER's Liability Insurance	
	1.45	Written Amendment		5.6	Property Insurance	
	1.40	with Amendinell	10	5.7	Boiler and Machinery or Add	
2	DDEI IM	NARY MATTERS	1 <i>E</i>	0.1	Property Insurance	
۷.				5.8	Notice of Cancellation Provis	
	2.1	Delivery of Bonds	15	5.9	CONTRACTOR's Responsib	
	2.2	Copies of Documents		0.0	Deductible Amounts	
	2.3	Commencement of Contract Times		E 10		
		Notice to Proceed		5.10	Other Special Insurance	
	24	Starting Work	15	5.11	Waiver of Rights	22

Α	rticle or F	Paragraph	Page	Art	icle or Para	graph	Page
	ımber & 1		Number		mber & Title		Numbe
		Receipt & Application of Insura			8.6	Change Orders	
	0 0	Proceeds			8.7	Inspections, Tests and Approvals	
	5.14	Acceptance of Bonds and Insu			8.8		01
	5.14				0.0	Stop or Suspend Work: Terminate	04
		Option to Replace	23			CONTRACTOR's Services	31
	5.15	Partial UtilizationProperty			8.9	Limitations on OWNER's	
		Insurance	23			Responsibilities	31
					8.10	Asbestos, PCBs, Petroleum, Hazaro	suot
6.	CONTRA	CTOR'S RESPONSIBILITIES	24			Waste or Radioactive Material	
٠.	6.1-6.2	Supervision and Superintender			8.11	Evidence or Financial Arrangements	
	6.3-6.5	Labor, Materials and Equipmer			0.11	Evidence of Financial Arrangement	,
				0	ENCINEED!	S STATUS DURING	
	6.6	Progress Schedule		_	_		0.4
	6.7	Substitutes and "Or-Equal" Item	ns:			TION	
		CONTRACTOR's Expense:			9.1	OWNER's Representative	
		Substitute Construction			9.2	Visits to Site	31
		Methods or Procedures:			9.3	Project Representative	32
		ENGINEER's Evaluation	24-25		9.4	Clarifications and Interpretations	
	6.8-6.11	Concerning Subcontractors, Su			9.5	Authorized Variations in Work	
	0.0 0.11	and Others: Waiver of Rights			9.6	Rejecting Defective Work	
	6.40				9.7 - 9.9		
	6.12	Patent Fees and Royalties			9.7-9.9	Shop Drawings, Change Orders and	
	6.13	Permits				Payments	
	6.14	Laws and Regulations			9.10	Determination for Unit Prices	
	6.15	Taxes	27		9.11-9.12	Decisions on Disputes: ENGINEER	L.
	6.16	Use of Premises	27			as Initial Interpreter	32-33
	6.17	Site Cleanliness	27		9.13	Limitations on ENGINEER's	
	6.18	Safe Structural Loading				Authority and Responsibilities	33
	6.19	Record Documents				rationty and reopendismiles	00
	6.20			10	CHANCES	IN THE WORK	22
		Safety and Protection		10.			
	6.21	Safety Representative			10.1	OWNER Ordered Change	
	6.22	Hazard Communication Progra			10.2	Claim for Adjustment	33
	6.23	Emergencies			10.3	Work Not Required by Contract	
	6.24	Shop Drawings and Samples .	28			Documents	33
	6.25	Submittal Procedures:			10.4	Change Orders	33
		CONTRACTOR's Review Price	or to		10.5	Notification of Surety	
		Shop Drawing or Sample Sub	mittal .28			,	
	6.26	Shop Drawing & Sample Subm		11	CHANGE	OF CONTRACT PRICE	34
	0.20	Review by ENGINEER			11.1-11.3	Contract Price: Claim for Adjustmen	
	6.27				11.1-11.5		
	6.27	Responsibility for Variation Fro			44.4	Value of the Work	
		Contract			11.4	Cost of the Work	
	6.28	Related Work Performed Prior			11.5	Exclusions to Cost of the Work	
		ENGINEER's Review and App	proval		11.6	CONTRACTOR's Fee	36
		Of Required Submittals	29		11.7	Cost Records	36
	6.29	Continuing the Work			11.8	Cash Allowances	36
	6.30	CONTRACTOR's General			11.9	Unit Price Work	
	0.00	Warranty and Guarantee	20		11.0	Office Floo Work	00
	0.04.0.00			40	CHANCE		27
		Indemnification		12.		OF CONTRACT TIMES	
	6.34	Survival of Obligations	30		12.1	Claim for Adjustment	
					12.2	Time of the Essence	37
7.	OTHER \	VORK			12.3	Delays Beyond CONTRACTOR's	
	7.1-7.3	Related Work at Site	30			Control	37
	7.4	Coordination	30		12.4	Delays Beyond OWNER's and	
						CONTRACTOR's Control	37
8	OWNER'	S RESPONSIBILITIES	31				
Ο.	8.1	Communications to Contractor		13	TESTS AN	D INSPECTIONS: CORRECTION,	
	-			13.			
	8.2	Replacement of ENGINEER				OR ACCEPTANCE OF DEFECTIVE	^=
	8.3	Furnish Data and Pay Promptly			WORK		
		When Due			13.1	Notice of Defects	
	8.4	Lands and Easements: Report	ts		13.2	Access to the Work	
		and Tests	31		13.3	Tests and Inspections: CONTRACT	OR's
	8.5	Insurance	31			Cooperation	

Article or Pa		Page
Number & T		Numbe
13.4	OWNER's Responsibilities:	
	Independent Testing Laboratory	
13.5	CONTRACTOR's Responsibilities	38
13.6-13.7	Covering Work Prior to Inspection.	
	Testing or Approval	38
13.8-13.9	Uncovering Work at ENGINEER's	
	Request	38
13.10	OWNER May Stop the Work	38
13.11	Correction or Removal of Defective	00
	Work	38
13.12	Correction Period	
13.13	Acceptance of Defective Work	
13.14	OWNER May Correct Defective	00
13.14	Work	30
	VVOIR	00
14 DAVMEN	TS TO CONTRACTOR AND	
	TION	20
14.1	Schedule of Values	
14.1	Application for Progress Payment	40
14.3	CONTRACTOR's Warranty of Title	40
14.4-14.7	Review of Applications for	10 11
440440	Progress Payments	10-41
	Substantial Completion	
14.10	Partial Utilization	
14.11	Final Inspection	
14.12	Final Application for Payment	
	14 Final Payment & Acceptance	
14.15	Waiver of Claims	42
	SION OF WORK AND	
TERMINA	ATION	
15.1	OWNER May Suspend Work	
15.2-15.4	OWNER May Terminate	43
15.5	CONTRACTOR May Stop Work or	
	Terminate	43
16. DISPUT	E RESOLUTION	44
17. MISCELL	ANEOUS	44
17.1	Giving Notice	
17.2	Computation of Times	
17.3	Notice of Claim	
17.4	Cumulative Remedies	44
17.5	Professional Fees and Court Costs	
17.0	Included	44
	morado	
EXHIBIT GO	-A (Optional):	
	Dution Agreement (Optional)	. 45
	Arbitration	
	Mediation	45 45

INDEX TO GENERAL CONDITIONS

Article or Paragraph Number	Article or Paragraph Number
Acceptance of—	Bidding Requirements—definitions of1.7 (1.1, 4.2.6.2)
Bonds and Insurance5.14	Bonds—
Defective Work10.4.1, 13.13, 13.15	Acceptance of5.14
Final payment9.12, 14.15	Additional bonds10.5, 11.4.5.9
Insurance5.14	Cost of the work11.4.9
Other Work, by CONTRACTOR7.3	Definition of1.8
Substitutes and "Or-Equal" Items6.7.1	Delivery of2.1, 5.1
Work by OWNER2.5, 6.30, 6.34	Final application for payment14.12-14.14
Access to the—	General1.10, 5.1-5.3, 5.13, 9.13, 10.5, 14.7.6
Lands, OWNER and CONTRACTOR	Performance, Payment and Other5.1-5.2
Responsibilities4.1	Bonds and Insurance—in general5
Site, related work7.2	Builder's risk "all risk" policy form5.6.2
Work13.2, 13.14, 14.9	Cancellation Provisions, Insurance5.4.11, 5.8, 5.15
Acts or OmissionsActs and Omissions-	Cash Allowances
CONTRACTOR	Certificate of Substantial Completion1.38, 6.30.2.3
ENGINEER	
OWNER6.20, 8.9	Certificates of Inspection
Addenda—definition of (also see	Certificates of Insurance 2.7, 5.3, 5.4.11, 5.4.13, 5.6.5,
Definition of Specifications) (1.6, 1.10, 6.19) 1.1	5.8, 5.14, 9.13.4, 14.12
Additional Property Insurances5.7	Change in Contract Price—
Adjustments	Cash Allowances
Contract Price or Contract Times1.5, 3.5, 4.1, 4.3.2,	Claim for price adjustment
4.5.2, 4.5.3, 9.4, 9.5, 10.2-10.4, 11.12, 14.8, 15.1	
Progress Schedule	13.9, 13.13, 13.14, 15.1, 15.5
Agreement—	CONTRACTOR's fee11.6
Definition of	Cost of the Work
All Risk Insurance, policy form5.6.2	General11.4-11.7
Allowances, Cash11.8	Exclusions to
Amending Contract Documents	Cost Records11.7
Amendment. Written in General1.10, 1.45,	In general
3.5, 5.10, 5.12, 6.6.2, 6.8.2, 6.19, 10.1, 10.4, 11.2,	Lump Sum Pricing11.3.2
12.1, 13.12.2, 14.7.2	Notification of Surety
Appeal. OWNER or CONTRACTOR	Scope of
Intent to	Testing and Inspection. Uncovering the Work13.9
Application for Payment—	Unit Price Work
Definition of	Value of Work11.3
ENGINEER's Responsibility9.9	Change in Contract Times—
Final payment9.13.4, 9.13.5, 14.12-14.15	Claim for times adjustment 4.1, 4.2.6, 4.5, 5.15,
In general2.8, 2.9, 5.6.4, 9.10, 15.5	6.8.2, 9.4, 9.5, 9.11, 10.2, 10.5, 12.1, 13.9, 13.13,
Progress payment14.1, 14.7	
Review of	Contractual time limits
Arbitration (Optional)16.1-16.6	Delays beyond CONTRACTOR's control12.3
Asbestos—	Delays beyond OWNER's and CONTRACTOR's
Claims pursuant thereto	Control 12.4
CONTRACTOR authorized to stop Work4.5.2	Notification of surety
Definition of	Scope of change
OWNER responsibility for4.5.1, 8.10	Change Orders—
Possible price and times change	Acceptance of Defective Work13.13
Authorized Variations in Work	Cash Allowances
Availability of Lands	Change of Contract Price
Award, Notice of—defined	
Bid—definition of	Changes in the Work
(1.1, 1.10, 2.3, 3.3, 4.2.6.4, 6.13, 11.4.3, 11.9.1)	Cost of the Work
Bidding Documents—definition of	003t of tile work11.4-11.7
Didding Documents—definition of	

Article or Paragraph Number	Article or Paragraph Number
Cost Records11.7	General 6.2, 6.9.2, 8.1
Definition of1.9	Hazard Communication Programs6.22
Emergencies 6.23	Completion—
ENGINEER's responsibility9.8, 10.4, 11.2, 12.1	Final Application for Payment14.12
Execution of10.4	Final Inspection14.11
Indemnification 6.12, 6.16, 6.31, 6.33	Final Payment and Acceptance14.13-14.14
Insurance, Bonds and in general5.1, 5.13, 10.5	Partial Utilization14.10
OWNER may terminate15.2-15.4	Substantial Completion
OWNER's Responsibility8.6, 10.4	Waiver of Claims14.15
Physical Conditions—	Computation of Times17.2.1-17.2.2
Subsurface and 4.2	Concerning Subcontractors
Underground Facilities4.3.2	Suppliers and Others6.8-6.11
Record Documents6.19	Conferences—
Scope of Change10.3-10.4	Initially acceptable schedules2.9
Substitutes	Preconstruction2.8
Unit Price Work11.9	Conflict, Error, Ambiguity, Discrepancy—
Value of Work, covered by change order11.3	CONTRACTOR to Report2.5, 3.3.2
Changes in the Work10	Construction, before starting by CONTRACTOR2.5-2.7
Notification of surety10.5	Construction Machinery, Equipment, etc6.4
OWNER's and CONTRACTOR's responsibilities10.4	Continuing the Work6.29, 10.4
Right to an adjustment10.2	Contract Documents—
Scope of change10.3-10.4	Amending3.5
Claims—	Bonds5.1
Against CONTRACTOR6.16	Cash Allowance11.8
Against ENGINEER6.32	Change of Contract Price11
Against OWNER6.32	Change of Contract Times12
Change of Contract Price9.4, 11.2	Changes in the Work10.4-10.5
Change of Contract Times9.4, 12.1	Check and verify2.5
CONTRACTOR's 4.7.1, 9.4, 9.5, 9.11, 10.2, 11.2,	Clarifications and Interpretations3.2, 3.6, 9.4, 9.11
11.9, 12.1, 14.8, 15.1, 15.5, 17.3	Definition of1.10
CONTRACTOR's Fee11.6	ENGINEER as initial interpreter of9.11
CONTRACTOR's liability5.4, 6.12, 6.16, 6.31	ENGINEER as OWNER's representative9.1
Cost of the Work11.4, 11.5	General3
Decisions on Disputes9.11, 9.12	Insurance5.3
Dispute Resolution	Intent3.1-3.4
Dispute Resolution Agreement16.1-16.6	Minor Variations in the Work
ENGINEER as initial interpreter9.11	OWNER's responsibility to furnish data8.3
Lump Sum Pricing11.3.2	OWNER's responsibility to make
Notice of	Prompt payment8.3, 14.4, 14.13
OWNER's 9.4, 9.5, 9.11, 10.2, 11.2, 11.9, 12.1	Precedence
	Record Documents6.19 Reference to Standards and Specifications
OWNER's liability5.5 OWNER may refuse to make payment14.7	Of Technical Societies
Professional Fees & Court Costs Included17.5	Related Work 7.2
Request of Formal Decision on9.11	Reporting & Resolving Discrepancies2.5, 3.3
Substitute items	Reuse of
Time Extension	Supplementing
Time Requirements9.11, 12.1	Termination of ENGINEER's Employment8.2
Unit Price Work11.9.3	Unit Price Work11.9
Value of11.3	Variations
Waiver of—on Final Payment 14.14, 14.15	Visits to Site. ENGINEER's
Work Change Directive	Contract Price—
Written notice required 9.11, 11.2, 12.1	Adjustment of
Clarifications and Interpretations 3.6.3, 9.4, 9.11	Change of11
Clean Site	Decision of Disputes9.11
Codes of Technical Society, Organization or	Definition of1.11
Association	Contract Times—
Commencement of Contract Times	Adjustment of
Communications—	Change of

Article or Paragraph Number	Article or Paragraph Number
Commencement of	For Acts & Omissions of Others .6.9.1-6.9.2, 9.13 For Deductible Amounts, Insurance5.9
CONTRACTOR—	
Acceptance of Insurance5.14	General
Limited Reliance on Technical Data Authorized4.2.2	Indemnification6.31-6.33
Communications	Labor, Materials & Equipment6.3-6.5
Continue Work	Laws and Regulations6.14
Coordination and Scheduling6.9.2	Liability Insurance
Definition of	Notice of Variation from Contract Documents .6.27
May Stop Work or Terminate15.5	Patent Fees and Royalties6.12
Provide Site Access to Others	Permits
Safety and Protection4.3.1.2, 6.16, 6.18, 6.21-6.23	Progress Schedule
7.2, 13.2	Record Documents6.19
Shop Drawing & Sample Review Prior to Submittal 6.25	Related Work Performed Prior to ENGINEER'S
Stop Work Requirements4.5.2	Approval of Required Submittals6.28
CONTRACTOR's—	Safe Structural Loading6.18
Compensation11.1-11.2	Safety and Protection 6.20, 7.2, 13.2
Continuing Obligation14.15	Safety Representative6.21
Defective Work9.6,13.1-13.14	Scheduling the Work6.9.2
Duty to Correct Defective Work13.11	Shop Drawings and Samples6.24
Duty to Report—	Shop Drawings and Samples Review
Changes in the Work Caused by	By ENGINEER6.26
Emergency 6.23	Site Cleanliness6.17
Defects in Work of Others7.3	Submittal Procedures6.25
Differing Conditions4.2.3	Substitute Construction Methods and
Discrepancy in Documents2.5, 3.3.2, 6.14.2	Procedures
Underground Facilities not Indicated4.3.2	Substitutes and "Or-Equal" Items6.7.1
Emergencies	Superintendence
Equipment and Machinery Rental. Cost of the Work11.4.5.3	Supervision
	Survival of Obligations6.34
Fee—Cost-Plus11.4.5.6, 11.5.1, 11.6 General Warranty and Guarantee6.30	Taxes6.15 Test and Inspections13.5
Hazard Communication Programs6.22	To Report2.5
Indemnification6.12, 6.16, 6.31-6.33	Use of Premises
Inspection of the Work	Review Prior to Shop Drawing or Sample Submittal
Labor, Materials and Equipment6.3-6.5	6.25
Laws & Regulations. Compliance by6.14.1	Right to Adjustment for Changes in the Work10.2
Liability Insurance5.4	Right to Claim 4, 7.1, 9.4, 9.5, 9.11, 10.2, 11.2, 11.9,
Notice of Intent to Appeal9.10, 10.4	12.1, 13.9, 14.8, 15.1, 15.5, 17.3
Obligation to Perform & Complete the Work6.30	Safety and Protection6.20-6.22, 7.2, 13.2
Patent Fees & Royalties, Paid for by6.12	Safety Representative6.21
Performance & Other Bonds5.1	Shop Drawings and Samples Submittals6.24-6.28
Permits, Obtained & Paid for by6.13	Special Consultants11.4.4
Progress Schedule 2.6, 2.8, 2.9, 6.6, 6.29, 10.4, 15.2.1	Substitute Construction Methods & Procedures 6.7
Request for Formal Decision on Disputes9.11	Substitutes & "Or-Equal" Items. Expense 6.7.1. 6.7.2
Responsibilities—	Subcontractors, Suppliers and Others6.8-6.11
Changes in the Work10.1	Supervision and Superintendence6.1, 6.2, 6.21
Concerning Subcontractors, Suppliers & Others6.3-	Taxes. Payment by
6.11	Use of Premises
Continuing the Work6.29, 10.4	Warranties and Guarantees6.30, 6.5
CONTRACTOR's Expense	Warranty of Title
CONTRACTOR's General Warranty & Guarantee6.30	Written Notice Required— CONTRACTOR Stop Work or Terminate15.5
CONTRACTOR's Review Prior to Shop Drawing or	Reports of Differing Subsurface & Physical
Sample Submittal	Conditions4.2.3
Bidding documents—Definition of Coordination of	Substantial Completion
Work6.9.2	CONTRACTORS—Other
Emergencies	Contractual Liability Insurance5.4.10
ENGINEER's Evaluation. Substitutes or	Contractual Time Limits
"Or-Equal" Items6.7.3	Coordination
- 1	

Article or Paragraph Number	Article or Paragraph Number
CONTRACTOR's responsibility6.9.2	Determinations for Unit Prices9.10
Copies of Documents2.2	Differing Subsurface or
Correction Period13.12	Physical Conditions
Correction, Removal or Acceptance of	Notice of4.2.3
Defective Work	ENGINEER's Review4.2.4
In General10.4.1, 13.10-13.14	Possible Contract Documents Change4.2.5
Acceptance of Defective Work13.13	Possible Price and Times Adjustments4.2.6
Correction or Removal of Defective Work6.30, 13.11	Discrepancies-Reporting & Resolving 2.5, 3.3.2, 6.14.2
Correction Period13.12	Dispute Resolution—
OWNER May Correct Defective Work13.14	Agreement16.1-16.6
OWNER May Stop Work13.10	Arbitration16.1-16.5
Cost—	General16
Of Tests and Inspections13.4	Mediation16.6
Records11.7	Dispute Resolution Agreement16.1-16.6
Cost of the Work—	Disputes. Decisions by ENGINEER9.11-9.12
Bonds and Insurance, Additional11.4.5.9	Documents—
Cash Discounts11.4.2	Copies of2.2
CONTRACTOR's Fee11.6	Record6.19
Employee Expenses11.4.5.1	Reuse of
Exclusions to11.5	Drawings—Definition of1.15
General11.4-11.5	Easements4.1
Home Office and Overhead Expenses11.5	Effective Date of Agreement—Definition of1.16
Losses and Damages11.4.5.6	Emergencies
Materials and Equipment11.4.2	ENGINEER—
Minor expenses11.4.5.8	As Initial Interpreter on Disputes9.11-9.12
Payroll Costs on Changes11.4.1	Definition of
Performed by Subcontractors	Limitations on Authority and
Records11.7	Responsibilities9.13
Rentals of construction Equipment & Machinery	
	Replacement of
11.4.5.3 Royalty Payments, Permits & License Fees11.4.5.5	Resident Project Representative
Site Office and Temporary Facilities11.4.5.2	ENGINEER's—
Special Consultants, CONTRACTOR's11.4.4	Authority & Responsibility, Limitations on9.13
Supplemental11.4.5	Authorized Variations in the Work9.5
Taxes Related to the Work11.4.5.4	Change Orders, Responsibility for9.7, 10, 11, 12
Tests and Inspection13.4	Clarifications and Interpretations3.6.3, 9.4
Trade Discounts11.4.2	Decisions on Disputes9.11-9.12
Utilities, Fuel and Sanitary Facilities11.4.5.7	Defective Work, Notice of13.1
Work After Regular Hours11.4.1	Evaluation of Substitute Items6.7.3
Covering work13.6-13.7	Liability6.32, 9.12
Cumulative Remedies17.4-17.5	Notice Work is Acceptable14.13
Cutting, Fitting & Patching7.2	Observations
Data to be Furnished by OWNER8.3	OWNER's Representative9.1
Day—Definition of17.2.2	Payments to the CONTRACTOR.
Decisions on Disputes9.11, 7.12	Responsibility for9.9, 14
Defective—Definition of1.14	Recommendation of Payment14.4, 14.13
Defective work—	Responsibilities—
Acceptance of	Limitations on
Correction or Removal of10.4.1, 13.11	Review of Reports on Differing Subsurface
Correction Period13.12	And Physical Conditions4.2.4
In General13, 14.7, 14.11	Shop Drawings and Samples, Review
Observation by ENGINEER9.2	Responsibility6.26
OWNER May Stop Work13.10	Status During Construction—
Prompt Notice of Defects13.1	Authorized Variations in the Work9.5
Rejecting9.6	Clarifications and Interpretations9.4
Uncovering the Work13.8	Decisions on Disputes9.11-9.12
Definitions1	Determinations on Unit Price
Delays4.1, 6.29, 12.3-12.4	ENGINEER as Initial Interpreter93.11-9.12
Deliver of Bonds	ENGINEER's Responsibilities9.1-9.12
Delivery of Certificates of Insurance	
2 3 3. 3 3 3 4 Mind and 5 Mind	

Article or Paragraph Number	Article or Paragraph Number
Limitations on ENGINEER's Authority and	Deductible Amounts, CONTRACTOR's
Responsibilities9.13	Responsibility5.9
OWNER's Representative9.1	Final Application for Payment14.12
Project Representative9.3	Licensed Insurers5.3
Rejecting Defective Work9.6	Notice Requirements, Material
Shop Drawings, Change Orders and	Changes5.8, 10.50
Payments9.7-9.9	Option to Replace5.14
Visits to Site9.2	Other Special Insurances
Unit Price Determinations	OWNER as Fiduciary for Insured's5.12-5.13
Visits to Site9.2	OWNER's Liability5.5
Written Consent Required7.2, 9.1	OWNER's Responsibility8.5
Equipment, Labor, Materials and	Partial Utilization, Property Insurance5.15
Equipment Rental, Cost of the Work11.4.5.3	Property
Equivalent Materials and Equipment6.7	Receipt & Application of Insurance Proceeds.5.12-5.13
Errors or Omissions	Special Insurance5.10
Evidence of Financial Arrangements	Waiver of Rights5.11
	Intent of Contract Documents
Explorations of Physical Conditions	
Fee, CONTRACTOR's—Costs-Plus11.6	Interpretations and Clarifications
Field Order—	Investigations of Physical Conditions
Definition of	Labor, Materials and Equipment6.3-6.5
Issued by ENGINEER3.6.1, 9.5	Lands—
Final Application for Payment	And Easements8.4
Final Inspection14.11	Availability of4.1, 8.4
Final Payment—	Reports and Tests
And Acceptance14.13-14.14	Laws & Regulations—Laws or Regulations—
Prior to, for Cash Allowances11.8	Bonds5.1-5.2
General Provisions17.3-17.4	Changes in the Work10.4
General Requirements—	Contract Documents3.1
Definition of1.20	CONTRACTOR's Responsibilities6.14
Principal References to2.6, 6.4, 6.6-6.7, 6.24	Correction Period, Defective Work13.12
Giving Notice17.1	Cost of the Work, Taxes11.4.5.4
Guarantee of Work—by	Definition of1.22
CONTRACTOR6.30, 14.12	General6.14
Hazard Communication Programs6.22	Indemnification6.31-6.33
Hazardous Waste—	Insurance5.3
Definition of1.21	Precedence
General4.5	Reference to3.3.1
OWNER's Responsibility for8.10	Safety and Protection6.20, 13.2
Indemnification4.12, 6.16, 6.31-6.33	Subcontractors, Suppliers and Others6.8-6.11
Initially Acceptable Schedules2.9	Test and Inspections13.5
Inspection—	Use of Premises6.16
Certificates of	Visits to Site9.2
Final14.11	Liability Insurance—
Special, Required by ENGINEER9.6	CONTRACTOR's5.4
Test and Approval8.7, 13.3-13.4	OWNER's5.5
Insurance—	Licensed Sureties and Insurers5.3
Acceptance of, by OWNER5.14	Liens—
Additional, Required by Changes	Application for Progress Payment14.2
In the Work11.4.5.9	CONTRACTOR's Warranty of Title14.3
Before Starting the Work2.7	Final Application for Payment14.12
Bonds and—in General5	Definition of1.23
Cancellation Provisions5.8	Waiver of Claims14.15
Certificates of 2.7, 5, 5.3, 5.4.11, 5.4.13, 5.6.5, 5.8,	Limitations on ENGINEER's Authority and
5.14, 9.13.4, 14.12	Responsibilities
Completed Operations5.4.13	Limited Reliance by CONTRACTOR Authorized4.2.2
CONTRACTOR's Liability5.4	Maintenance and Operating Manuals—
CONTRACTOR's Dijection to Coverage	Final Application for Payment14.12
Contractual Liability5.4.10	Manuals (of others)—
Oomiraotaar Elability	Precedence
	1 1000001100

Article or Paragraph Number	Article or Paragraph Number
Reference to in Contract Documents3.3.1	Inspections, Test & Approvals8.7, 13.4
Materials and Equipment—	Liability Insurance5.5
Furnished by CONTRACTOR6.3	Notice of Defects13.1
Not Incorporated in Work14.2	Representative—During Construction,
Materials or Equipment—Equivalent6.7	ENGINEER's Status
Mediation (Optional)16.7	Responsibilities—
Milestones—Definition of1.24	Asbestos, PCB's, Petroleum, Hazardous Waste on
Miscellaneous—	Radioactive Material8.10
Computation of Times17.2	Change Orders8.6
Cumulative Remedies17.4	Changes in the Work10.1
Giving Notice17.1	Communications
Notice of Claim17.3	CONTRACTOR's Responsibilities8.9
Professional Fees & Court Costs Included17.5	Evidence of Financial Arrangements8.11
Multi-Prime Contracts7	Inspections, Tests & Approvals8.7
Not Shown or Indicated4.3.2	Insurance8.5
Notice of—	Lands and Easements8.4
Acceptability of Project	Prompt Payment by8.3
Award, Definition of1.25	Replacement of ENGINEER8.2
Claim	Report and Tests8.4
Defects	Stop or Suspend Work
Differing Subsurface or Physical Conditions4.2.3	Terminate CONTRACTOR's Services8.8, 15.2
Giving17.1	Separate Representative at Site9.3
Tests and Inspections13.3	Independent Testing13.4
Variation, Shop Drawing & Sample6.27	Use or Occupancy of the Work5.15, 14.10
Notice to Proceed—	Written Consent or Approval
Definition of1.26	Required9.1, 6.3, 11.4
Giving of2.3	Written Notice
Notification to Surety10.5	Required 7.1, 9.4, 9.11, 11.2, 11.9, 14.7, 15.4
Observations, by ENGINEER6.30, 9.2	PCBs—
Occupancy of the Work5.15, 6.30.2.4, 14.10	Definition of1.29
Omissions or Acts by CONTRACTOR6.9, 9.13	General4.5
"Open Peril" Policy Form, Insurance5.6.2	OWNER's Responsibility for8.10
Option to Replace5.14	Partial Utilization—
"Or Equal" Items6.7	Definition of1.28
Other Work7	General
Overtime Work—Prohibition of6.3	Property Insurance5.15
OWNER—	Patent Fees and Royalties6.12
Acceptance of Defective Work13.13	Payment Bonds5.1-5.2
Appoint an ENGINEER8.2	Payments, Recommendation of14.4-14.7, 14.13
As Fiduciary5.12-5.13	Payments to CONTRACTOR and Completion—
Availability of Lands, Responsibility4.1	Application for Progress Payments14.2
Definition of	CONTRACTOR's Warranty of Title14.3
	Final Application for Payment14.12
Data, Furnish	
May Correct Defective Work	Final Inspection
May Refuse to Make Payment14.7	Final Payment & Acceptance14.13-14.14
May Stop the Work13.10	General8.3, 14
May Suspend Work,	Partial Utilization14.10
Terminate8.8, 13.10, 15.1-15.4	Retainage14.2
Payment, Make Prompt8.3, 14.4, 14.13	Review of Applications for Progress
Performance of Other Work7.1	Payments14.4-14.7
Permits & Licenses, Requirements6.13	Prompt Payment8.3
Purchased Insurance Requirements5.6-5.10	Schedule of Values14.1
OWNER's—	Substantial Completion14.8-14.9
Acceptance of the Work6.30.2.5	Waiver of Claims14.15
Change Orders, Obligation to	When Payments Due14.4, 14.13
Execute8.6, 10.4	Withholding Payment14.7
Communications8.1	Performance Bonds5.1-5.2
Coordination of the Work7.4	Permits6.13
Disputes, Request for Decision9.11	

Article or Paragraph Number	Article or Paragraph Number
Petroleum—	Related Work—
Definition of1.30	At Site7.1-7.3
General4.5	Performed Prior to Shop Drawings
OWNER's Responsibility for8.10	And Samples Submittals Review6.28
Physical Conditions—	Remedies, Cumulative
Drawings of, in or relating to4.2.1.2	Removal or Correction of Defective Work
ENGINEER's Review4.2.4	Rental Agreements, OWNER Approval Required11.4.5.3
Existing Structures	Replacement of ENGINEER by OWNER8.2
General4.2.1.2	Reporting & Resolving Discrepancies2.5, 3.3.2, 6.14.2
Subsurface and4.2	Reports—
Underground Facilities4.3	And Drawings4.2.1
Possible Contract Documents Change4.2.5	And Tests, OWNER's Responsibility8.4
Possible Price and Times Adjustments4.2.6	Resident Project Representative—
Reports and Drawings4.2.1	Definition of1.33
Notice of Differing Subsurface or4.2.3 Subsurface and4.2	Provision for
Subsurface Conditions4.2.1.1	
	Responsibilities—
Technical Data, Limited Reliance by	CONTRACTOR's – in General
CONTRACTOR Authorized4.2.2	
Underground Facilities—	Limitations on
General4.3	OWNER's – in General8
Not Shown or Indicated4.3.2	Retainage14.2
Protection of4.3, 6.20	Reuse of Documents
Shown or Indicated4.3.1	Review by CONTRACTOR: Shop Drawings and
Technical Data4.2.2	Samples Prior to Submittal
Preconstruction Conference	Review of Applications for Progress
Preliminary Matters2	Payments14.4-14.7
Preliminary Schedules2.6	Right to an Adjustment10.2
Premises, Use of6.16-6.18	Rights of Way4.1
Price, Change of Contract11	Royalties, Patent Fees and6.12
Price, Contract—Definition of1.11	Safe Structural Loading6.18
Progress Payment, Applications for14.2	Safety—
Progress Payment—Retainage14.2	And Protection 4.3.2, 6.16, 6.18, 6.20-6.21, 7.2, 13.2
Progress Schedule, CONTRACTOR's2.6, 2.8, 2.9, 6.6	General6.20-6.23
6.29, 10.4, 15.2.1	Representative, CONTRACTOR's6.21
Project—Definition of1.31	Samples—
Project Representative—	Definition of1.34
ENGINEER's Status During Construction9.3	General6.24-6.28
Project Representative, Resident—	Review by CONTRACTOR6.25
Definition of1.33	Review by ENGINEER6.26, 6.27
Prompt Payment by OWNER8.3	Related Work6.28
Property Insurance	Submittal of6.24.2
Additional5.7	Submittal Procedures6.25
General5.6-5.10	Schedule of Progress 2.6, 2.8-2.9, 6.6, 6.29, 10.4, 15.2.1
Partial Utilization5.15, 14.10.2	Schedule of Shop Drawings and Sample
Receipt and Application of Proceeds5.12-5.13	Submittals2.6, 2.8-2.9, 6.24-6.28
Protection, Safety and6.20-6.21, 13.2	Schedule of Values2.6, 2.8-2.9, 14.1
Punch List14.11	Schedules—
Radioactive Material—	Adherence to15.2.1
Definition1.32	Adjusting6.6
General4.5	Change of Contract times10.4
OWNER's Responsibility for8.10	Initially Acceptable2.8-2.9
Recommendation of Payment14.4, 14.5, 14.13	Preliminary2.6
Record Documents6.19, 14.12	Scope of Changes10.3-10.4
Records, Procedures for Maintaining2.8	Subsurface Conditions4.2.1.1
Reference Points4.4	Shop Drawings—
Reference to Standards and Specifications of	And Samples, general6.24-6.28
Technical Societies	Change Orders & Applications for
Regulations, Laws and (or)6.14	Payments, and
Rejecting Defective Work9.6	Definition of
-,	

Review 9.7, 6.24-6.28 Related Work 9.7, 6.24-6.28 Related Work 9.7, 6.24-6.28 Related Work 9.7, 6.24-6.28 Related Work 9.7, 6.24-6.28 Review Procedures 2.2, 8, 6.24-6.28 Submittal Required 6.24-1 Submittal Procedures 6.25 Use to Approve Substitutions 6.73 Subsurface and 4.2 Subsurface	Article or Paragraph Number	Article or Paragraph Number
Review Procedures		Authorized
Related Work		* · · · · · · · · · · · · · · · · · · ·
Review Procedures		
Submittal Procedures 6.24 Submittal Procedures 6.25 Use to Approve Substitutions 6.73 Shown or Indicated 4.3.1 Site Access 7.2, 13.2 Site Cleanliness 6.71 Site, Visits to— By ENGINEER 92, 13.2 By Others 13.2 Special Causes of Loss' Policy Form, Insurance 5.6.2 Specifications— Definition of 1.36 Technical Societies, Reference to 3.3.1 Precedence 3.3.3 Standards and Specifications of Technical Societies 8.3 Societies 3.3 Standards and Specifications of Technical Societies 8.3 Starting the Work 2.4 Stop of Suspend Work 8.4 Sy OWNER 8.8, 13.10, 15.1 By OWNER 8.8, 13.10, 15.1 Definition of 1.37 Delays 12.3 Waiver of Rights 6.11 Subcontractors—In General 6.8-6.11 Subcontractors—Required Provisions 5.11, 6.11, 11.4, 22 Maintenance and Operation Manuals 14.12 Schedule of Shop Drawings and Samples Submissions 2, 6, 28-29 Shop Drawings 6, 24-6, 28 Substitute Construction Methods or Procedures 6.72 Substitute Construction Methods of Procedures 6.72 Substitute Construction Methods of Procedures 6.73 Or Fequal* Items 6.71 Substitute Construction Methods of Procedures 6.72 Substitute Construction Methods of Procedures 6.73 Substitute Construction Methods of Procedures 6.74 Substitute Construction Methods of Procedures		
Submittal Procedures		
Subsurface and 4.2		
Shown or Indicated		Subsurface and4.2
Site Cleanliness. 6.17		
Site Ny Isits to— Sy NGINEER 9.2, 13.2 By Others. 13.2 Special Causes of Loss" Policy Form, Insurance 5.6.2 Specifications— 1.36 Technical Societies, Reference to 3.3.3 Technical Societies, Reference to 3.3.3 Standards and Specifications of Technical Societies 3.3 Starting Construction, Before 2.5-2.8 Starting the Work 2.4 Stop of Suspend Work— By CONTRACTOR 15.5 By OWNER 8.8, 131.0 15.1 Storage of Materials & Equipment 4.1, 7.2 Structural Loading, Safety 5.11 Subcontractor— Concerning 6.8-6.11 Subcontractor— Concerning 6.8-6.11 Subcontractor— General 6.24-6.28 Schedule of Shop Drawings and Samples 6.24-6.28 Schedule of Values 2.6, 14.1 Schedule of Shop Drawings and Substitute Construction Methods or Procedures 6.7 CONTRACTOR 5.30.23, 14.8-14.9 Definitions of 5.30.2	Site Access7.2, 13.2	Technical Data4.2.2
By ENGINEER 9.2, 13.2 By Olivers 13.2 Special Causes of Loss" Policy Form, Insurance 5.6.2 Specifications— Definition of. 1.36 Technical Societies, Reference to 3.3.1 Precedence 3.3.3 Standards and Specifications of Technical Societies. 3.3.3 Standards and Specifications of Technical Societies. 3.3.3 Staring Construction, Before. 2.5-2.8 Starring Construction, Before. 2.5-2.8 By CONTRACTOR 15.5 By OWNER 5.8, 13.10, 15.1 By OWNER 6.8, 13.10, 15.1 By OWNER 6.8, 13.10, 15.1 By OWNER 7.8, 13.10, 15.1 By OWNER 7.8, 13.10, 15.1 By OWNER 6.8, 13.10, 15.1 By Owner of Rights 6.11 Subcontractor— Concerning 6.8-6-11 Definition of 1.37 Delays 12.3 Waiver of Rights 6.11 Subcontractors—Required Provisions 5.11, 6.11, 11.4.3 Submittals— Applications for Payment 1.4.2 Procedures 6.2-6.2 Samples Schedule of Values 2.6, 14.1 Schedule of Shop Drawings and Samples Submissions 2.6, 2.8-2.9 Schedule of Values 2.6, 14.1 Schedule of Shop Drawings 6.24-6.28 Substantial Completion— Certification of 5.30.2.3, 14.8-14.9 Definition of 5.70-C Figural Flemms 6.7 CONTRACTOR S Resident 6.2 Superintendent, CONTRACTOR's Resident 6.2 Superintendent Contrius. 9.2 Supplemental Coditions— Definition of 1.36 Supplemental Coditions— Definition of 1.14.5 Supplemental Coditions— Definition of 1.10, 1.18, 2.2, 2.7, 4.2, 4.3, 3.1, 5.1, 5.3, 4.5.6-5.9, 5.11, 5.6, 13, 7.4, 8.11, 5.1, 5.3, 4.5.6-5.9, 5.11, 5.6, 13, 7.4, 8.11, 5.1, 5.3, 4.5.6-5.9, 5.11, 5.6, 13, 7.4, 8.11, 5.1, 5.3, 4.5.6-5.9, 5.11, 5.6, 13, 7.4, 8.11, 5.1, 5.3, 4.5.6-5.9, 5.11, 5.6, 13, 7.4, 8.11, 5.1, 5.3, 4.5.6-5.9, 5.11, 5.6, 13, 7.4, 8.11, 5.1, 5.3, 4.5.6-5.9, 5.11, 5.6, 13, 7.4, 8.11, 5.1, 5.3, 4.5.6-5.9, 5.11, 5.6, 13, 7.4, 8.11, 5.1, 5.3, 4.5.6-5.9, 5.11, 5.6, 13, 7.4, 8.11, 5.1, 5.3, 4.5.6-5.9, 5.11, 5.6, 13, 7.4, 8.11, 5.1, 5.3, 4.5, 6-5.9, 5.11, 5.6, 13, 7.4, 8.11, 5.1, 5.3, 4.5, 6-5.9, 5.11, 5.6, 13, 7.4, 8.11, 5.1, 5.3, 4.5, 6-5.9, 5.11, 5.6, 13, 7.4, 8.11, 5.1, 5.3, 4.5, 6-5.9, 5.11, 5.6, 13, 7.4, 8.11, 5.1, 5.1, 5.3, 4.5, 6-5.9, 5.11, 5.6, 13, 7.4, 8.11, 5.1, 5.1,	Site Cleanliness6.17	
Sy Others. 13.2		
Special Causes of Loss Policy Form, Insurance . 5.6.2 Specifications— Definition of		
Specifications		
Definition of.		
Technical Societies, Reference to	·	
Precedence		
Standards and Specifications of Technical Societies		
Societies		
Starting Construction, Before 2.5-2.8 3.9, 3, 9.10 Starting the Work 2.4 Supplementing Contract Documents 3.6 Stop of Suspend Work 5.5 By OWNER 8.8, 13.10, 15.1 By CONTRACTOR 1.5.5 By OWNER 8.8, 13.10, 15.1 Subcontractor 6.18 Supplementing Contract Documents 3.6 Supplementing Contrac		
Starting the Work		
Stop of Suspend Work—		
By CONTRACTOR		
By OWNER		
Storage of Materials & Equipment		
Structural Loading, Safety 6.18 Surety Concerning Surety Concerning Surety Concerning Surety Consent to Final Payment 14.12, 14.14 ENGINEER has no Duty to 9.13 Notification of 5.15.3 Subcontractors General 6.8-6.11 Surety Consent to Final Payment 14.12, 14.14 ENGINEER has no Duty to 9.13 Notification of 5.15.3 Subcontractors General 6.8-6.11 Surety Consent to Final Payment 14.12, 14.14 ENGINEER has no Duty to 9.13 Notification of 5.15.3 Subcontractors General 6.8-6.11 Surety Consent to Final Payment 14.12, 14.14 ENGINEER has no Duty to 9.13 Notification of 5.15.3 Subcontractors Required Provisions 5.11, 6.11, 11.43 Subcontractors Required Provisions 5.11, 6.11, 11.42 Subcontractors Required Provisions 6.24 Reports of Differing Subcontractors Reports of Differing Subcontrac		
Subcontractor— Concerning		
Concerning		
Definition of	Concerning	
Waiver of Rights 6.11 Qualification of 5.1-5.3 Subcontractors—in General 6.8-6.11 Survival of Obligations 6.34 Subcontractors—Required Provisions 5.11, 6.11, 11.4.3 Suspension of Work MWER May 13.10, 15.1 Submittals— Applications for Payment 14.2 CONTRACTOR May Stop Work or 15.5 Maintenance and Operation Manuals 14.12 Terminate 15.5 Procedures 6.25 OWNER May Suspend Work 15.1 Progress Schedules 2.6, 2.9 OWNER May Suspend Work 15.1 Samples 6.24-6.28 Schedule of Values 2.6, 14.1 Taxes – Payment by CONTRACTOR 6.15 Schedule of Shop Drawings 6.24-6.28 Taxes – Payment by CONTRACTOR 4.2.2 Substantial Completion— 6.24-6.28 Possible Price and Times Adjustments 4.2.6 Substitute Construction Methods or Procedures 6.7.2 By CONTRACTOR 15.5 Substitute English of Construction Methods or Procedures 6.7.1 Suspension of Work – In General 15.5 Substitute Lornstruction Methods or Procedures 6.7.1 Term	Definition of1.37	
Subcontractors—in General 6.8-6.11 Survival of Obligations 6.34 Subcontractors—Required Provisions 5.11, 6.11, 11.4.3 Suspend Work, OWNER May 13.10, 15.1 Submittals— Applications for Payment 14.2 Suspend Work, OWNER May 13.10, 15.1 Maintenance and Operation Manuals 14.12 CONTRACTOR May Stop Work or 15.5 Procedures 6.25 OWNER May Suspend Work 15.1 Progress Schedules 2.6, 2.9 OWNER May Terminate 15.2 Samples 6.24-6.28 OWNER May Terminate 15.2 Schedule of Values 2.6, 14.1 Taxes – Payment by CONTRACTOR 6.15 Schedule of Shop Drawings and Samples Submissions 2.6, 2.8-2.9 Possible Price and Times Adjustments 4.2.2 Substitute Construction Methods or Procedures 6.7.2 Reports of Differing Subsurface and Physical Conditions 4.2.3 Substitutes and "Or Equal" Items 6.7 By OWNER 8.8, 15.1-15.4 CONTRACTOR's Expense 6.7.1.3 Of ENGINEER's Employment 8.2 Substitute Construction Methods of Procedures 6.7.2 Substitute Owerstruction Met	Delays12.3	
Subcontractors—Required Provisions 5.11, 6.11, 11.4.3 Suspend Work, OWNER May 13.10, 15.1 Submittals—Applications for Payment 14.2 14.2 14.2 15.5 Applications for Payment 14.2 14.12 15.5 Procedures 6.25 6.25 0WNER May Suspend Work or 15.5 Progress Schedules 2.6, 2.9 0WNER May Suspend Work or 15.5 Samples 6.24-6.28 0WNER May Suspend Work or 15.5 Schedule of Values 2.6, 14.1 0WNER May Suspend Work or 15.5 Schedule of Values 2.6, 14.1 0WNER May Suspend Work or 15.5 Schedule of Values 2.6, 14.1 0WNER May Suspend Work or 15.2 Schedule of Values 2.6, 14.1 15.2 0WNER May Suspend Work or 15.5 Schedule of Values 2.6, 14.1 15.2 15.4 15.2 15.4 Schedule of Shop Drawings and Samples Submissions 2.6, 2.8-2.9 2.8-2.9 2.8-2.9 2.8-2.9 2.8-2.9 2.8-2.9 2.8-2.9 2.8-2.9 2.8-2.9 2.8-2.9 2.8-2.9		
Submittals—		
Applications for Payment		
Maintenance and Operation Manuals		
Procedures 6.25 OWNER May Suspend Work 15.1 Progress Schedules 2.6, 2.9 OWNER May Terminate 15.2-15.4 Samples 6.24-6.28 Taxes – Payment by CONTRACTOR 6.15 Schedule of Values 2.6, 14.1 Schedule of Shop Drawings and Limited Reliance by CONTRACTOR 4.2.2 Samples Submissions 2.6, 2.8-2.9 Possible Price and Times Adjustments 4.2.6 Shop Drawings 6.24-6.28 Reports of Differing Subsurface and Physical Conditions 4.2.3 Certification of 5.30.2.3, 14.8-14.9 Termporary Construction Facilities 4.1 Definitions of 1.38 Termination 15.7 Substitute Construction Methods or Procedures 6.7.2 By CONTRACTOR 15.5 Substitutes and "Or Equal" Items 6.7.1 6.7.1 Suspension of Work – In General 1.5 Fermination Suspension of Work – In General 15.5 15.5 By OWNER 8.8, 15.1-15.4 15.5 By OWNER 8.8, 15.1-15.4 15.5 By OWNER 8.8, 15.1-15.4 15.5 <tr< td=""><td></td><td></td></tr<>		
Progress Schedules		
Samples 6.24-6.28 Taxes - Payment by CONTRACTOR 6.15 Schedule of Values 2.6, 14.1 Technical Data— Limited Reliance by CONTRACTOR 4.2.2 Samples Submissions 2.6, 2.8-2.9 Possible Price and Times Adjustments 4.2.6 Shop Drawings 6.24-6.28 Reports of Differing Subsurface and Physical Conditions 4.2.3 Substantial Completion— Physical Conditions 4.2.3 Certification of 5.30.2.3, 14.8-14.9 Temporary Construction Facilities 4.1 Definitions of 1.38 Termination— By CONTRACTOR 15.5 Substitute Construction Methods or Procedures 6.7.2 By OWNER 8.8, 15.1-15.4 CONTRACTOR's Expense 6.7.1.3 Suspension of Work – In General 1.5 "Or-Equal" 6.7.1 Terms and Adjectives 3.4 Substitute Construction Methods of Procedures 6.7.2 Tests and Inspections— Substitute Items 6.7.1.2 Access to the Work, by Others 13.5 Substitute Items 6.7.1.2 Cost of 13.5 Substitute Items 6.7.1.2 Acc		
Schedule of Values		
Schedule of Shop Drawings and Samples Submissions	· ·	
Samples Submissions 2.6, 2.8-2.9 Shop Drawings 6.24-6.28 Substantial Completion— Certification of 5.30.2.3, 14.8-14.9 Definitions of 6.24-6.28 Substitute Construction Methods or Procedures 6.7.2 Substitutes and "Or Equal" Items 6.7 CONTRACTOR's Expense 6.7.1.3 ENGINEER's Evaluation 6.7.1 Substitute Construction Methods of Procedures 6.7.2 Substitute Items 6.7.1 Substitute Items 6.7.1 Substitute Items 6.7.1 Substitute Construction Methods of Procedures 6.7.2 Substitute Items 6.7.1 Substitute Items 6.7		
Shop Drawings		
Substantial Completion— Certification of		
Certification of		
Definitions of 1.38 Termination— Substitute Construction Methods or Procedures 6.7.2 By CONTRACTOR 15.5 Substitutes and "Or Equal" Items 6.7 By OWNER 8.8, 15.1-15.4 CONTRACTOR'S Expense 6.7.1.3 Of ENGINEER'S Employment 8.2 ENGINEER'S Evaluation 6.7.3 Suspension of Work – In General 15 "Or-Equal" 6.7.1 Terms and Adjectives 3.4 Substitute Construction Methods of Procedures 6.7.2 Tests and Inspections— Subsurface and Physical Conditions— Access to the Work, by Others 13.2 Drawings of, in or Relating to 4.2.1.2 Cost of 13.4 ENGINEER's Review 4.2.4 Covering Work Prior to 13.6-13.7 General 4.2 Laws and Regulations (or) 13.5		
Substitute Construction Methods or Procedures 6.7.2 Substitutes and "Or Equal" Items 6.7 CONTRACTOR'S Expense 6.7.1.3 ENGINEER'S Evaluation 6.7.1 Substitute Construction Methods of Procedures 6.7.2 Substitute Construction Methods of Procedures 6.7.2 Substitute Items 6.7.1 Substitute Items 6.7.1 Drawings of, in or Relating to 4.2.1.2 ENGINEER'S Review 4.2.4 ENGINEER'S Review 4.2.4 ENGINEER'S Review 4.2.4 General 4.2 Substitute Construction Methods of Procedures 6.7.2 CONTRACTOR 8.8, 15.1-15.4 Suby OWNER 8.8, 15.1-15.4 Of ENGINEER'S Employment 8.2 Suspension of Work – In General 15 Terms and Adjectives 3.4 Tests and Inspections— CONTRACTOR'S Responsibilities 13.5 Cost of 13.4 Covering Work Prior to 13.6-13.7 Laws and Regulations (or) 13.5	Definitions of	
Substitutes and "Or Equal" Items 6.7 By OWNER 8.8, 15.1-15.4 CONTRACTOR'S Expense 6.7.1.3 Of ENGINEER'S Employment 8.2 ENGINEER'S Evaluation 6.7.3 Suspension of Work – In General 15 "Or-Equal" 6.7.1 Terms and Adjectives 3.4 Substitute Construction Methods of Procedures 6.7.2 Tests and Inspections— Subsurface and Physical Conditions— Access to the Work, by Others 13.2 Drawings of, in or Relating to 4.2.1.2 Cost of 13.4 ENGINEER'S Review 4.2.4 Covering Work Prior to 13.6-13.7 General 4.2 Laws and Regulations (or) 13.5		
CONTRACTOR's Expense 6.7.1.3 Of ENGINEER's Employment 8.2 ENGINEER's Evaluation 6.7.3 Suspension of Work – In General 15 "Or-Equal" 6.7.1 Terms and Adjectives 3.4 Substitute Construction Methods of Procedures 6.7.2 Tests and Inspections— Subsurface and Physical Conditions— Access to the Work, by Others 13.2 Drawings of, in or Relating to 4.2.1.2 Cost of 13.4 ENGINEER's Review 4.2.4 Covering Work Prior to 13.6-13.7 General 4.2 Laws and Regulations (or) 13.5		
ENGINEER's Evaluation 6.7.3 Suspension of Work – In General 15 "Or-Equal" 6.7.1 Terms and Adjectives 3.4 Substitute Construction Methods of Procedures 6.7.2 Tests and Inspections— Subsurface and Physical Conditions— CONTRACTOR's Responsibilities 13.5 Drawings of, in or Relating to 4.2.1.2 Cost of 13.4 ENGINEER's Review 4.2.4 Covering Work Prior to 13.6-13.7 General 4.2 Laws and Regulations (or) 13.5	CONTRACTOR's Expense6.7.1.3	Of ENGINEER's Employment8.2
"Or-Equal"6.7.1Terms and Adjectives3.4Substitute Construction Methods of Procedures6.7.2Tests and Inspections—Substitute Items6.7.1.2Access to the Work, by Others13.2Subsurface and Physical Conditions—CONTRACTOR's Responsibilities13.5Drawings of, in or Relating to4.2.1.2Cost of13.4ENGINEER's Review4.2.4Covering Work Prior to13.6-13.7General4.2Laws and Regulations (or)13.5		
Substitute Items 6.7.1.2 Access to the Work, by Others 13.2 Subsurface and Physical Conditions— CONTRACTOR's Responsibilities 13.5 Drawings of, in or Relating to 4.2.1.2 Cost of 13.4 ENGINEER's Review 4.2.4 Covering Work Prior to 13.6-13.7 General 4.2 Laws and Regulations (or) 13.5		
Subsurface and Physical Conditions— CONTRACTOR's Responsibilities 13.5 Drawings of, in or Relating to 4.2.1.2 ENGINEER's Review 4.2.4 General 4.2 Laws and Regulations (or) 13.6		Tests and Inspections—
Subsurface and Physical Conditions— CONTRACTOR's Responsibilities 13.5 Drawings of, in or Relating to 4.2.1.2 ENGINEER's Review 4.2.4 General 4.2 Laws and Regulations (or) 13.6		
ENGINEER's Review 4.2.4 Covering Work Prior to 13.6-13.7 General 4.2 Laws and Regulations (or) 13.5		CONTRACTOR's Responsibilities13.5
General	Drawings of, in or Relating to4.2.1.2	
General		Covering Work Prior to13.6-13.7
Limited Reliance by CONTRACTOR Notice of Defects 13.1		
The local Control of the local	Limited Reliance by CONTRACTOR	Notice of Defects13.1

Article or Paragraph
Number 12.42
OWNER May Stop Work
OWNER's Independent Testing13.4
Special, Required by ENGINEER9.6
Timely Notice Required13.4
Uncovering the Work, at ENGINEER's
Request
Times—
Adjusting
Change of Contract
Computation of
Day17.72
Milestones
Requirements— Appeals16
Clarifications, Claims & Disputes9.12, 11.2, 12
Commencement of Contract Times2.3
Preconstruction Conference
Schedules2.6
Starting the Work2.4
Title, Warranty of
Uncovering Work
Underground Facilities, Physical Conditions—
Definition of1.41
Not Shown or Indicated4.3.2
Protection of
Shown or Indicated4.3.1
Unit Price Work—
Claims11.9.3
Definition of
General11.9, 14.1, 14.5
Unit Prices—
General11.3.1
Determination for9.10
Use of Premises
Utility Owners
Utilization, Partial1.28, 5.15, 6.30.2.4, 14.10
Value of the Work11.3
Values, Schedule of2.6, 2.8-2.9, 14.1
Variations in Work—Minor
Authorized
Visits of Site—by ENGINEER9.2
Waiver of Claims – on Final Payment14.15
Waiver of Rights by Insured Parties5.11, 6.11
Warranty and Guarantee, General – by
CONTRACTOR6.30
Warranty of Title, CONTRACTOR's14.3
Work—
Access to13.2
By Others7
Changes in the10
Continuing the6.29
CONTRACTOR May Stop Work or
Terminate15.5
Coordination of7.4
Cost of the11.4-11.5
Definition of1.43
Neglected by CONTRACTOR13.14
Other Work7
OWNER May Stop Work13.10

	Article or Paragraph
	Number
OWNER May Suspend Work	13.10, 15.1
Related, Work at Site	
Starting the	2.4
Stopping by CONTRACTOR	15.5
Stopping by OWNER	15.1-15.4
Variation and Deviation Authorize	d,
Minor	3.6
Work change Directive—	
Claims Pursuant to	10.2
Definition of	
Principal References to	
Written Amendment—	•
Definition of	1.45
Principal References to 1.10,	
6.8.2, 6.19, 10.1, 10.4, 11.2	
Written Clarifications and	,,,
Interpretations	363 94 911
Written Notice Required—	
By CONTRACTOR 7.1, 9.10-	9 11 10 4 11 2 12 1
By OWNER9.10-9	
Dy OVVINEIX9.10-9	7.11, 10. 4 , 11.2, 13.14

GENERAL CONDITIONS

ARTICLE 1 – DEFINITIONS

Wherever used in these General Conditions or in the other Contract Documents, the following terms have the meanings indicated which are applicable to both the singular and plural thereof:

- 1.1 Addenda—Written or graphic instruments issued prior to the opening of Bids, which clarify, correct or change the Bidding Requirements or the Contract Documents.
- 1.2 Agreement—The written contract between OWNER and CONTRACTOR covering the Work to be performed: other Contract Documents are attached to the Agreement and made a part thereof as provided therein.
- 1.3 Application for Payment—The form accepted by ENGINEER which is to be used by CONTRACTOR in requesting progress or final payments and which is to be accompanied by such supporting documentation as is required by the Contract Documents.
- 1.4 Asbestos—Any material that contains more than one percent asbestos and is friable or is releasing asbestos fibers into the air above current action levels established by the United States Occupational Safety and Health Administration.
- 1.5 *Bid*—The offer or proposal of the bidder submitted on the prescribed form setting form the prices for the Work to be performed.
- 1.6 Bidding Documents—The advertisement or invitation to Bid, instructions to bidders, the Bid form, and the proposed Contract Documents (including all Addenda issued prior to receipt of Bids).
- 1.7 Bidding Requirements—The advertisement of invitation to Bid, instructions to bidders and the Bid Form.
- 1.8 Bonds—Performance and Payment bonds and other instruments of security.
- 1.9 Change Order—A document recommended by ENGINEER, which is signed by CONTRACTOR and OWNER and authorizes an addition, deletion or revision in the Work, or an adjustment in the Contract Price or the Contract Times, issued on or after the Effective Date of the Agreement.
- 1.10 Contract documents—The Agreement. Addenda (which pertain to the Contract Documents), CONTRACTOR's Bid (including documentation accompanying the Bid and any post Bid documentation submitted prior to the Notice of Award) when attached as an exhibit to the Agreement, the Notice to Proceed, the Bonds, these General Conditions, the Supplementary

Conditions, the Specifications and the Drawings as the same are more specifically identified in the Agreement, together with all Written Amendments, Change Orders, Work Change Directives, Field Orders and ENGINEER's written interpretations and clarifications issued pursuant to paragraphs 3.5, 3.6.1 and 3.6.3 on or after the Effective Date of the Agreement. Shop Drawing submittals approved pursuant to paragraphs 6.26 and 6.27 and the reports and drawings referred to in paragraphs 4.2.1.1 and 1.2.2.2 are not Contract Documents.

- 1.11 Contract Price—The moneys payable by OWNER to CONTRACTOR for completion of the Work in accordance with the Contract Documents as stated in the Agreement (subject to the provisions of paragraph 11.9.1 in the case of Unit Price Work).
- 1.12 Contract Times—The numbers of days or the dates stated in the Agreement: (i) to achieve Substantial Completion, and (ii) to complete the Work so that it is ready for final payment as evidenced by ENGINEER's written recommendation of final payment in accordance with paragraph 14.13.
- 1.13 CONTRACTOR—The person, firm or corporation with whom OWNER has entered into the Agreement.
- 1.14 Defective—An adjective which when notifying the word Work refers to Work that is unsatisfactory, faulty or deficient, in that it does not conform to the Contract Documents, or does not meet the requirements of any inspection, reference standard, test or approval referred to in the Contract Documents, or has been damaged prior to ENGINEER's recommendation of final payment (unless responsibility for the protection thereof has been assumed by OWNER at Substantial Completion in accordance with paragraph 14.8 or 14.10).
- 1.15 *Drawings*—The drawings which show the scope, extent and character of the Work to be furnished and performed by CONTRACTOR and which have been prepared or approved by ENGINEER and are referred to in the Contract Documents. Shop drawings are not Drawings as so defined.
- 1.16 Effective Date of the Agreement—The date indicated in the Agreement on which it becomes effective, but if no such date is indicated, it means the date on which the Agreement is signed and delivered by the last of the two parties to sign and deliver.
- 1.17 *ENGINEER*—The person, firm or corporation named as such in the Agreement.
- 1.18 ENGINEER's Consultant—A person, firm or corporation having a contract with ENGINEER to furnish services as ENGINEER's independent professional associate or consultant with respect to the Project and who is identified as such in the Supplementary Condition.
- 1.19 Field Order—A written order issued by ENGINEER which orders minor changes in the Work in

accordance with paragraph 9.5 but which does not involve a change in the contract Price or the Contract Times.

- 1.20 General Requirements—Sections of Division 1 of the Specifications.
- 1.21 Hazardous Waste—The term Hazardous Waste shall have the meaning provided in Section 1004 of the Solid Waste Disposal Act (42 USC Section 6903) as amended from time to time.
- 1.22 Laws and Regulations: Laws or Regulations— Any and all applicable laws, rules, regulations, ordinances, codes and orders of any and all governmental bodies, agencies, authorities and courts having jurisdiction.
- 1.23 *Liens*—Liens, charges, security interests or encumbrances upon real property or personal property.
- 1.24 *Milestone*—A principal event specified in the Contract Documents relating to an intermediate completion date or time prior to Substantial Completion of all the Work.
- 1.25 Notice of Award—The written notice by OWNER to the apparent successful bidder stating that upon compliance by the apparent successful bidder with the conditions precedent enumerated therein, within the time specified, OWNER will sign and deliver the Agreement.
- 1.26 Notice to Proceed—A written notice by OWNER to CONTRACTOR (with a copy to ENGINEER) fixing the date on which the Contract Times will commence to run and on which CONTRACTOR shall start to perform CONTRACTOR's obligations under the Contract Documents.
- 1.27 OWNER—The public body or authority, corporation, association, firm or person with whom CONTRACTOR has entered into the Agreement and for whom the Work is to be provided.
- 1.28 Partial Utilization—Use by OWNER of a substantially completed part of the Work for the purpose for which it is intended (or a related purpose) prior to Substantial Completion of all the Work.
 - 1.29 PCB's—Polychlorinated biphenyls.
- 1.30 Petroleum—Petroleum, including crude oil or any fraction thereof which is liquid at standard conditions of temperature and pressure (60 degrees Fahrenheit and 14.7 pounds per square inch absolute), such as oil, petroleum, fuel oil, oil sludge, oil refuse, gasoline, kerosene and oil mixed with other non-Hazardous Wastes and crude oils.
- 1.31 *Project*—The total construction of which the Work to be provided under the Contract Documents may be the whole, or a part as indicated elsewhere in the Contract Documents.
- 1.32 Radioactive Material—Source, special nuclear, or by-product material as defined by the Atomic Energy Act of

- 1954 (42 USC Section 2011 et seq.) as amended from time to time.
- 1.33 Resident Project Representative—The Authorized representative of ENGINEER who may be assigned to the site or any part thereof.
- 1.34 Samples—Physical examples of materials, equipment, or workmanship that are representative of some portion of the Work and which establish the standards by which such portion of the Work will be judged.
- 1.35 Shop Drawings—All drawings, diagrams, illustrations, schedules and other data or information which are specifically prepared or assembled by or for CONTRACTOR and submitted by CONTRACTOR to illustrate some portion of the Work.
- 1.36 Specifications—Those portions of the Contract Documents consisting of written technical descriptions of materials, equipment, construction systems, standards and workmanship as applied to the Work and certain administrative details applicable thereto.
- 1.37 Subcontractor—An individual, firm or corporation having a direct contract with CONTRACTOR or with any other Subcontractor for the performance of a part of the Work at the site.
- 1.38 Substantial Completion—The Work (or a specified part thereof) has progressed to the point where, in the opinion of ENGINEER as evidenced by ENGINEER's definitive certificate of Substantial Completion, it is sufficiently complete, in accordance with the Contract Documents, so that the Work (or specified part) can be utilized for the purposes for which it is intended; or if no such certificate is issued, when the Work is complete and ready for final payment as evidenced by ENGINEER's written recommendation of final payment in accordance with paragraph 14.13. The terms "substantially complete" and "substantially completed" as applied to all or part of the Work refer to Substantial Completion thereof.
- 1.39 *Supplementary Conditions*—The part of the Contract Documents which amends or supplements these General Conditions.
- 1.40 Supplier—A manufacturer, fabricator, supplier, distributor, material man or vendor have a direct contract with CONTRACTOR or with any Subcontractor to furnish materials or equipment to be incorporated in the Work by CONTRACTOR or any Subcontractor.
- 1.41 Underground Facilities—All pipelines, conduits, ducts, cables, wires, manholes, vaults, tanks, tunnels or other such facilities or attachments and any encasements containing such facilities which have been installed underground to furnish any of the following services or materials: electricity, gases, steam, liquid petroleum products, telephone or other communications, cable television, sewage and drainage removal, traffic or other control systems or water.

- 1.42 *Unit Price Work*—Work to be paid for on the basis of unit prices.
- 1.43 Work—The entire completed construction or the various separately identifiable parts thereof required to be furnished under the Contract Documents. Work includes and is the result of performing or furnishing labor and furnishing and incorporating materials and equipment into the construction, and performing or furnishing services and furnishing documents, all as required by the Contract Documents.
- 1.44 Work Change Directive—A written directive to CONTRACTOR, issued on or after the Effective Date of the Agreement and signed by OWNER and recommended by ENGINEER, ordering an addition, deletion or revision in the Work, or responding to differing or unforeseen physical conditions under which the Work is to be performed as provided in paragraph 4.2 or 4.3 or to emergencies under paragraph 6.23. A Work Change Directive will not change the Contract Price or the Contract times, but is evidence that the parties expect that the change directed or documented by a Work Change Directive will be incorporated in a subsequently issued Change Order following negotiations by the parties as to its effect, if any, on the Contract Price or Contract Times as Provided in Paragraph 10.2.
- 1.45 Written Amendment—A written amendment of the Contract Documents, signed by OWNER and CONTRACTOR on or after the Effective Date of the Agreement and normally dealing with the non-engineering or non-technical rather than strictly construction-related aspects of the Contract Documents.

ARTICLE 2—PRELIMINARY MATTER

Delivery of Bonds:

2.1 When CONTRACTOR delivers the executed Agreements to OWNER, CONTRACTOR shall also deliver to OWNER such Bonds as CONTRACTOR may be required to furnish in accordance with paragraph 5.1.

Copies of Documents:

2.2 OWNER shall furnish to CONTRACTOR up to ten copies (unless otherwise specified in the Supplementary Conditions) of the Contract Documents as are reasonable necessary for the execution of the Work. Additional copies will be furnished, upon request, at the cost of reproduction.

Commencement of Contract Times: Notice to Proceed:

2.3 The Contract Times will commence to run on the thirtieth day after the Effective Date of the Agreement, or, if a Notice to Proceed is given, on the day indicated in the Notice to Proceed. A Notice to Proceed may be given at any time within thirty days after the Effective Date of the Agreement. In no event will the Contract Times commence to run later that the sixtieth day after the day of Bid opening or the thirtieth day after the Effective Date of the Agreement, whichever date is earlier.

Starting the Work:

2.4 CONTRACTOR shall start to perform the Work on the date when the Contract Times commence to run, but no Work shall be done at the site prior to the date on which the Contract Times commence to run.

Before Starting Construction:

- 2.5 Before undertaking each part of the Work, CONTRACTOR shall carefully study and compare the Contract Documents and check and verify pertinent figures shown thereon and all applicable field measurements. CONTRACTOR shall promptly report in writing to ENGINEER any conflict, error, ambiguity or discrepancy which CONTRACTOR may discover and shall obtain a written interpretation or clarification from ENGINEER before proceeding with any Work affected thereby; however, CONTRACTOR shall not e liable to OWNER or ENGINEER for failure to report any conflict, error, ambiguity or discrepancy in the Contract Documents, unless CONTRACTOR knew or reasonably should have known thereof.
- 2.6 Within ten days after the Effective Date of the Agreement (unless otherwise specified in the General Requirements), CONTRACTOR shall submit to ENGINEER for review:
 - 2.6.1 A preliminary progress schedule indicating the times (numbers of days or dates) for starting and completing the various stages of the Work, including any Milestones specified in the contract Documents.
 - 2.6.2 A preliminary schedule of Shop Drawing and Sample submittals which will list each required submittal and the times for submit, reviewing and processing such submittal.
 - 2.6.3 A preliminary schedule of values for all of the Work which will include quantities and prices of items aggregating the Contract Price and will subdivide the Work into component parts in sufficient detail to serve as the basis for progress payments during construction. Such prices will include an appropriate amount of overhead and profit applicable to each item of Work.

2.7 Before any Work at the site is started, CONTRACTOR and OWNER shall each deliver to the other, with copies to each additional insured identified in the Supplementary Conditions, certificates of insurance (and other evidence of insurance which either of them or any additional insured may reasonably request) which CONTRACTOR and OWNER respectively are required to purchase and maintain in accordance with paragraphs 5.4, 5.6 and 5.7.

Preconstruction Conference:

2.8 Within twenty days after the Contract Times start to run, but before any Work at the site is started, a conference attended by CONTRACTOR, ENGINEER and others as appropriate will be held to establish a working understanding among the parties as to the Work and to discuss the schedules referred to in paragraph 2.6, procedures for handling Shop Drawings and other submittals, processing Applications for Payment and maintaining required records.

Initially Acceptable Schedules:

2.9 Unless otherwise provided in the Contract Documents, at least ten days before submission of the first Application for Payment a conference attended by CONTRACTOR, ENGINEER and others as appropriate will be held to review for acceptability to ENGINEER as provided below the schedules submitted in accordance with paragraph 2.6, CONTRACTOR shall have an additional ten days to make corrections and adjustments and to complete and resubmit the schedules. No progress payment shall be made to CONTRACTOR until the schedules are submitted to and acceptable to ENGINEER as provided below. The progress schedule will be acceptable to ENGINEER as providing an orderly progression of the Work to completion within any specified Milestones and the Contract Times, but such acceptance will neither impose on ENGINEER responsibility for the sequencing, scheduling or progress of the Work nor interfere with or relieve CONTRACTOR from CONTRACTOR's responsibility full therefore, CONTRACTOR's schedule of shop Drawing and Sample submissions will be acceptable to ENGINEER as providing a workable arrangement for reviewing and processing the required submittals. CONTRACTOR's schedule of values will be acceptable to ENGINEER as to form and substance.

ARTICLE 3—CONTRACT DOCUMENTS: INTENT, AMENDING, REUSE

Intent:

3.1 The Contract Documents comprise the entire agreement between OWNER and CONTRACTOR

concerning the Work. The Contract Documents are complementary; what is called for by one is as binding as if called for by all. The Contract Documents will be construed in accordance with the law of the place of the Project.

- 3.2 It is the intent of the Contract Documents to describe a functionally complete Project (or part thereof) to be constructed in accordance with the Contract Documents. Any Work, materials or equipment that may reasonably be inferred from the Contract Documents or from prevailing custom or trade usage as being required to produce the intended result will be furnished and performed whether or not specifically called for. When words or phrases, which have a well-known technical or construction industry or trade meaning, are used to describe Work, materials or equipment, such words or phrases shall be interpreted in accordance with that meaning. Clarifications and interpretations of the Contract Documents shall be issued by ENGINEER as provided in paragraph 9.4.
- 3.3 Reference to Standards and Specifications of Technical Societies: Reporting and Resolving Discrepancies:
 - 3.3.1 Reference to standards, specifications, manuals or codes of any technical society, organization or association, or the Laws or Regulations of any governmental authority, whether such reference be specific or by implication, shall mean the latest standard, specification, manual, code or Laws or Regulations in effect at the time of opening of Bids (or, on the Effective Date of the Agreement if there were no Bids), except as may be otherwise specifically stated in the Contract Documents.
 - 3.3.2 If, during the performance of the Work, CONTRACTOR discovers any conflict, error, ambiguity or discrepancy with the Contract Documents or between the Contract Documents and any provision of any such Law or Regulation applicable to the performance of the Work or of any such standard, specification, manual or code or of any instruction of any Supplier referred to in paragraph 6.5, CONTRACTOR shall report it to ENGINEER in writing at once, and, CONTRACTOR shall not proceed with the Work affected thereby (except in an emergency as authorized by paragraph 6.23) until an amendment or supplement to the Contract Documents has been issued by one of the methods indicated in paragraph 3.5 or 3.6; provided, however, that CONTRACTOR shall not be liable to OWNER or ENGINEER for failure to report any such conflict, error, ambiguity or discrepancy unless CONTRACTOR knew reasonably should have known thereof.
 - 3.3.3 Except as otherwise specifically stated in the Contract Documents or a may be provided by amendment or supplement thereto issued by one of the methods indicated in paragraph 3.5 or 3.6, the provisions of the Contract Documents shall take precedence in resolving any conflict, error, ambiguity or

discrepancy between the provisions of the Contract Documents and:

- 3.3.3.1 The provisions of any such standard, specification, manual, code or instruction (whether or not specifically incorporated by reference in the Contract Documents); or
- 3.3.3.2 The provisions of any such Laws or Regulations applicable to the performance of the Work (unless such an interpretation of the provisions of the Contract Documents would result in violation of such Law or regulation).

No provision of any such standard, specification manual, code or instruction shall be effective to change the duties and responsibilities of OWNER, CONTRACTOR or ENGINEER or any of their subcontractors, consultants, agents, or employees from those set forth in the Contract Documents, nor shall it be effective to assign to OWNER, ENGINEER or any of ENGINEER's Consultants, agents or employees any duty or authority to supervise or direct the furnishing or performance of the Work or any duty or authority to undertake responsibility inconsistent with the provisions of paragraph 9.13 or any other provision of the Contract Documents.

Whenever in the Contract Documents the terms "as ordered", "as directed", "as require", "as allowed", "as approved" or terms of like effect or import are used, or the adjectives "reasonable", "suitable", "acceptable", "proper" or "satisfactory" or adjectives of like effect or import are used to describe a requirement, direction, review or judgment of ENGINEER as to the Work, it is intended that such requirement, direction, review or judgment will be solely to evaluate, in general, the completed Work for compliance with the requirements of and information in the Contract Documents and conformance with the design concept of the completed Project as a functioning whole as shown or indicated in the Contract Documents (unless there is a specific statement indicating otherwise). The use of any such term or adjective shall not be effective to assign to ENGINEER any duty or authority to supervise or direct the furnishing or performance of the Work or any duty or authority to undertake responsibility contrary to the provisions of paragraph 9.13 or any other provision of the Contract Documents.

Amending and Supplementing Contract Documents:

- 3.5 The Contract Documents may be amended to provide for additions, deletions and revisions in the Work or to modify the terms and conditions thereof in one or more of the following ways:
 - 3.5.1 A Formal Written Amendment.
 - $3.5.2\,$ A Change Order (pursuant to paragraph 10.4), or

- 3.5.3 A Work change Directive (pursuant to paragraph 10.1).
- 3.6 In addition, the requirements of the Contract Documents may be supplemented and minor variations and deviations in the Work may be authorized, in one or more of the following ways:
 - 3.6.1 A Field Order (pursuant to paragraph 9.5).
 - 3.6.2 ENGINEER's approval of a Shop Drawing or Sample (pursuant to paragraphs 6.26 and 6.27), or
 - 3.6.3 ENGINEER's written interpretation or clarification (pursuant to paragraph 9.4).

Reuse of Documents:

3.7 CONTRACTOR and any subcontractor or Supplier or other person or organization performing or furnishing any of the Work under a direct or indirect contract with OWNER (i) shall not have or acquire any title to or ownership rights in any of the Drawings, Specifications or other documents (or copies of any thereof) prepared by or bearing the seal of ENGINEER or ENGINEER's Consultant, and (ii) shall not reuse any of such Drawings, Specifications, other documents or copies on extensions of the Project or any other project without written consent of OWNER and ENGINEER and specific written verification or adaptation by ENGINEER.

ARTICLE 4—AVAILABILITY OF LANDS; SUBSURFACE AND PHYSICAL CONDITIONS; REFERENCE POINTS

Availability of Lands:

4.1 OWNER shall furnish, as indicated in the Contract Documents, the lands upon which the Work is to be performed, rights-of-way and easements for access thereto, and such other lands which are designated for the use of CONTRACTOR. Upon reasonable written request, OWNER shall furnish CONTRACTOR with a correct statement of record legal title and legal description of the lands upon which the Work is to be performed and OWNER's interest therein as necessary for giving notice of or filing a mechanic's lien against such lands in accordance with applicable Laws and Regulations. OWNER shall identify any encumbrances of restrictions not of general application but specifically related to use of lands so furnished with which CONTRACTOR will have to comply in performing the Work. Easements for permanent structures of permanent changes in existing facilities will be obtained

and paid for by OWNER, unless otherwise provided in the Contract Documents. If CONTRACTOR and OWNER are unable to agree on entitlement to or the amount or extent of any adjustments in the Contract Price or the Contract Times as a result of any delay in OWNER's furnishing these lands, rights-of-way or easements, CONTRACTOR may make a claim therefore as provided in Articles 11 and 12. CONTRACTOR shall provide for all additional lands and access thereto that may be required for temporary construction facilities or storage of materials and equipment.

- 4.2 Subsurface and Physical Conditions:
- 4.2.1 Reports and Drawings: Reference is made to the Supplementary Conditions for identification of:
 - 4.2.1.1 Subsurface Conditions: Those reports of explorations and tests of subsurface conditions at or contiguous to the site that have been utilized by ENGINEER in preparing the Contract Documents: and
 - 4.2.1.2 Physical Conditions: Those drawings of physical conditions in or relating to existing surface or subsurface structures at or contiguous to the site (except Underground Facilities) that have been utilized by ENGINEER in preparing the Contract Documents.
- 4.2.2 Limited Reliance by CONTRACTOR Authorized: Technical Data: CONTRACTOR may rely upon the general accuracy of the "technical data" contained in such reports and drawings, but such reports and drawings are not Contract Documents. Such "technical data is identified in the Supplementary Conditions, except for such reliance on such "technical data." CONTRACTOR may not rely upon or make any claim against OWNER, ENGINEER or any of ENGINEER's Consultants with respect to:
 - 4.2.2.1 The completeness of such reports and drawings for CONTRACTOR's purposes, including, but not limited to, any aspects of the means, methods, techniques, sequences and procedures of construction to be employed by CONTRACTOR and safety precautions and programs incident thereto, or
 - 4.2.2.2 Other data, interpretations, opinions and information contained in such reports or shown or indicated in such drawings, or
 - 4.2.2.3 Any CONTRACTOR interpretation of or conclusion drawn from any "technical data" or any such data, interpretations, opinions or information.
- 4.2.3 Notice of Differing Subsurface or Physical Conditions: If CONTRACTOR believes that any

subsurface or physical condition at or contiguous to the site that is uncovered or revealed either:

- 4.2.3.1 Is of such a nature as to establish that any "technical data" on which CONTRACTOR is entitled to rely as provided in paragraphs 4.2.1 and 4.2.2 is materially inaccurate, or
- 4.2.3.2 Is of such a nature as to require a change in the Contract Document, or
- 4.2.3.3 Differs materially from that shown or indicated in the Contract Documents, or
- 4.2.3.4 Is of an unusual nature, and differs materially from conditions ordinarily encountered and generally recognized as inherent in work of the character provided for in the Contract Documents: then

CONTRACTOR shall, promptly after becoming aware thereof and before further disturbing conditions affected thereby or performing any Work in connection therewith (except in an emergency as permitted by paragraph 6.23), notify OWNER and ENGINEER in writing about such condition. CONTRACTOR shall not further disturb such conditions or perform any Work in connection therewith (except as aforesaid) until receipt of written order to do so.

- 4.2.4 ENGINEER'S Review: ENGINEER will promptly review the pertinent conditions, determine the necessity of OWNER's obtaining additional exploration or tests with respect thereto and advise OWNER in writing (with a copy to CONTRACTOR) of ENGINEER's findings and conclusions.
- 4.2.5 Possible Contract Documents Change: If ENGINEER concludes that a change in the Contract Documents is required as a result of a condition that meets one or more of the categories in paragraph 4.2.3, a Work Change Directive or a Change Order Will be issued as provided in Article 10 to reflect and document the consequences of such change.
- 4.2.6 Possible Price and Times Adjustments: An equitable adjustment in the Contract Price or in the Contract Times, or both, will be allowed to the extent that the existence of such uncovered or revealed condition causes an increase or decrease in CONTRACTOR's cost of, or time, required for performance of the Work: Subject, however, to the following:
 - 4.2.6.1 Such condition must meet any one or more of the categories described in paragraphs 4.2.3.1 through 4.2.3.4 inclusive:
 - 4.2.6.2 A change in the Contract Documents pursuant to paragraph 4.2.5 will not be an automatic authorization or nor a condition

precedent to entitlement to any such adjustments:

- 4.2.6.3 With respect to Work that is paid for on a Unit Price Basis, any adjustment in Contract Price will be subject to the provisions of paragraph 9.10 and 11.9: and
- 4.2.6.4 CONTRACTOR shall not be entitled to any adjustment in the Contract Price or times if:
 - 4.2.6.4.1 CONTRACTOR knew of such conditions at the time CONTRACTOR made a final commitment to OWNER in respect of Contract Price and Contract times by the submission of a bid or becoming bound under a negotiated contract: or
 - 4.2.6.4.2 The existence of such condition could reasonably have been discovered or revealed as a result of any examination, investigation, exploration, test or study of the site and contiguous areas required by the Bidding Requirements or Contract Documents to be conducted by or for CONTRACTOR prior to CONTRACTOR's making such final commitment: or
 - 4.2.6.4.3 CONTRACTOR failed to give the written notice within the time and as required by paragraph 4.2.3.

If OWNER and CONTRACTOR are unable to agree on entitlement to or as to the amount or length of any such equitable adjustment in the Contract Price or Contract Times, a claim may be made therefore as provided in Articles 11 and 12. However, OWNER, ENGINEER and ENGINEER's Consultants shall not be liable to CONTRACTOR for any claims, costs, losses or damages sustained by CONTRACTOR on or in connection with any other or anticipated project.

4.3 Physical Conditions—Underground Facilities:

- 4.3.1 Shown or Indicated: The information and data shown or indicated in the Contract Documents with respect to existing Underground Facilities at or contiguous to the site is based on information and data furnished to OWNER or ENGINEER by the owners of such Underground Facilities or by others, unless it is otherwise expressly provided in the Supplementary Conditions:
 - 4.3.1.1 OWNER and ENGINEER shall not be responsible for the accuracy or completeness of any such information or data; and
 - 4.3.1.2 The cost of all of the following will be included in the Contract Price and

CONTRACTOR shall have full responsibility for: (i) reviewing and checking all such information and data, (ii) locating all Underground Facilities shown or indicated in the Contract Documents, (iii) coordination of the Work with the owners of such Underground Facilities during construction, and (iv) the safety and protection of all such Underground Facilities as provided in paragraph 6.20 and repairing any damage thereto resulting from the Work.

4.3.2 Not shown or Indicated: If an Underground Facility is uncovered or revealed at or contiguous to the site which was not shown or indicated in the Contract Documents, CONTRACTOR shall, promptly after becoming aware thereof and before further disturbing conditions affected thereby or performing any Work in connection therewith (except in an emergency as required by paragraph 6.23), identify the owner of such Underground Facility and give written notice to that owner and to OWNER and ENGINEER. ENGINEER will promptly review the Underground Facility and determine the extent, if any, to which a change is required in the Contract Documents to reflect and document consequences of the existence of the Underground Facility. If ENGINEER concludes that a change in the Contract Documents is required, a Work Change Directive or a Change Order will be issued as provided in Article 10 to reflect and document such consequences. During such time, CONTRACTOR shall be responsible for the safety and protection of such Underground Facility is provided in paragraph 6.20. CONTRACTOR shall be allowed an increase in the Contract Price or an extension of the Contract Times, or both, to the extent that they are attributable to the existence of any Underground Facility that was not shown or indicated in the Contract Documents and that CONTRACTOR did not know of and could not reasonably have been expected to be aware of or to have anticipated. If OWNER and CONTRACTOR are unable to agree on entitlement to or the amount or length of any such adjustment in Contract Price or Contract Times, CONTRACTOR may make a claim therefore as provided in Articles 11 and 12. However, OWNER, ENGINEER and ENGINEER's Consultants shall not be liable to CONTRACTOR for any claims, costs, losses or damages incurred or sustained by CONTRACTOR on or in connection with any other project or anticipated project.

Reference Points:

4.4 OWNER shall provide engineering surveys to establish reference points for construction, which in ENGINEER's judgment are necessary to enable CONTRACTOR to proceed with the Work. CONTRACTOR hall be responsible for laying out the Work, shall protect and preserve the established reference points and shall make no changes or relocations without the prior written approval of OWNER. CONTACTOR shall report to ENGINEER whenever any reference point is lost or destroyed or

requires relocation because of necessary changes in grades or locations, and shall be responsible for the accurate replacement or relocations of such reference points by professionally qualified personnel.

- 4.5 Asbestos, PCBs, Petroleum, Hazardous Waste or Radioactive Material:
 - 4.5.1 OWNER shall be responsible for any Asbestos, PCBs, Petroleum, Hazardous Waste or Radioactive Material uncovered or revealed at the site which was not shown or indicated in Drawings or Specifications or identified in the Contract Documents to e within the scope of the Work and which may present a substantial danger to persons or property exposed thereto in connection with the Work at the site. OWNER shall not be responsible for any such materials brought to the site by CONTRACTOR. Subcontractor, Suppliers or anyone else for whom CONTRACTOR is responsible.
 - CONTRACTOR shall immediately: (i) stop all Work in connection with such hazardous condition and in any area affected thereby (except in an emergency as required by paragraph 6.23), and (ii) notify OWNER and ENGINEER (and thereafter confirm such notice in writing). OWNER shall promptly consult with ENGINEER concerning the necessity for OWNER to retain a qualified expert to evaluate such hazardous condition or take corrective action, if any. CONTRACTOR shall not be required to resume Work in connection with such hazardous condition or in any such affected area until after OWNER has obtained any required permits related thereto and delivered to CONTRACTOR special written notice: (i) specifying that such condition and any affected area is or has been rendered safe for the resumption of Work, or (ii) specifying any special conditions under which such Work may be resumed safely. If OWNER and CONTRACTOR cannot agree as to entitlement to or the amount or extent of an adjustment, if any, in Contract Price or Contract Times as a result of such Work stoppage or such special conditions under which Work is agreed by CONTRACTOR to be resumed, either party may make a claim therefore as provided in Articles 11 and 12.
 - If after receipt of such special written 4.5.3 notice CONTRACTOR does not agree to resume such Work based on a reasonable belief it is unsafe, or does not agree to resume such Work under such special conditions, then OWNER may order such portion of the Work that is in connection with such hazardous condition or in such affected area to be deleted from the Work. If OWNER and CONTRACTOR cannot agree as to entitlement to or the amount or extent of an adjustment, if any, in Contract Price or Contract Times as a result of deleting such portion of the Work, then either party may make a claim therefore as provided in Articles 11 and 12. OWNER may have such deleted portion of

the Work performed by OWNER's own forces or others in accordance with Article 7.

- 4.5.4 To the fullest extent permitted by Laws and Regulations, OWNER shall indemnify and hold CONTRACTOR, Subcontractors. harmless ENGINEER. ENGINEER's Consultants and the officers, directors, employees, agents, consultants and subcontractors of each and any of them from and against all claims, costs, losses and damages arising out of or resulting from such hazardous condition, provided that: (i) any such claim, cost, loss or damage is attributable to bodily injury, sickness, disease or death, or to injury to or destruction of tangible property (other than the Work itself), including the loss of use resulting therefrom, and (ii) nothing in this subparagraph 4.5.4 shall obligate OWNER to indemnify any person or entity from and against the consequences of that person's or entity's own negligence.
- 4.5.5 The provisions of paragraphs 4.2 and 4.3 are not intended to apply to Asbestos, PCBs, Petroleum, Hazardous Waste or Radioactive Material uncovered or revealed at the site.

ARTICLE 5—BONDS AND INSURANCE

Performance, Payment and Other Bonds:

- 5.1 CONTRACTOR shall furnish Performance and Payment Bonds, each in an amount at least equal to the Contract Price as security for the faithful performance and payment of all CONTRACTOR's obligations under the Contract Documents. These Bonds shall remain in effect at least until one year after the date when final payment becomes due, except as provided otherwise by Laws or Contract Regulations by the Documents. or CONTRACTOR shall also furnish such other Bonds as are required by the Supplementary Conditions. All Bonds shall be in the form prescribed by the Contract Documents except as provided otherwise by Laws or Regulations, and shall be executed by such sureties as are named in the current list of "Companies Holding Certificates of Authority as Acceptable Sureties on Federal Bonds and as Acceptable Reinsuring Companies "as published in Circular 570 (amended) by the Audit Staff, Bureau of Government Financial Operations, U.S. Treasury Department. All Bonds signed by an agent must be accompanied by a certified copy of such agent's authority to act.
- 5.2 If the surety on any Bond furnished by CONTRACTOR is declared a bankrupt or becomes insolvent or its right to do business is terminated in any state where any part of the Project is located or it ceases to meet the requirements of paragraph 5.1, CONTRACTOR shall within ten days thereafter substitute another Bond and surety, both of which must be acceptable to OWNER.

- 5.3 Licensed Sureties and Insurers; Certificates of Insurance:
 - 5.3.1 All Bonds and insurance required by the Contract Documents to be purchased and maintained by OWNER or CONTRACTOR shall be obtained from surety or insurance companies that are duly licensed or authorized in the jurisdiction in which the Project is located to issue Bonds or insurance policies for the limits and coverage's so required. Such surety and insurance companies shall also meet such additional requirements and qualifications as may be provided in the supplementary Conditions.
 - shall CONTRACTOR 5.3.2 deliver OWNER, with copies to each additional insured identified in the Supplementary Conditions. certificates of insurance (and other evidence of insurance requested by OWNER or any other additional insured) which CONTRACTOR is required to purchase and maintain in accordance with OWNER shall deliver to paragraph 5.4. CONTRACTOR, with copies to each additional insured identified in the Supplementary Conditions, certificates of insurance (and other evidence of insurance requested by CONTRACTOR or any other additional insured) which OWNER is required to purchase and maintain in accordance with paragraphs 5.6 and 5.7 hereof.

CONTRACTOR's Liability Insurance:

- 5.4 CONTRACTOR shall purchase and maintain such liability and other insurance as is appropriate for the Work being performed and furnished and as will provide protection from claims set forth below which may arise out of or result from CONTRACTOR's performance and furnishing of the Work and CONTRACTOR's other obligations under the Contract Documents, whether it is to be performed or furnished by CONTRACTOR, any Subcontractor or Supplier, or by anyone directly or indirectly employed by any of them to perform or furnish any of the Work, or bay anyone for whose acts any of them may be liable:
 - 5.4.1 Claims under Worker's Compensation, disability benefits and other similar employee benefit acts:
 - 5.4.2 Claims for damages because of bodily injury, occupational sickness or disease, or death of CONTRACTOR's employees:
 - 5.4.3 Claims for damages because of bodily injury, sickness or disease, or death of any person other than CONTRACTOR's employees:
 - 5.4.4 Claims for damages insured by customary personal injury liability coverage which are sustained: (i) by any person as a result of an offense directly or indirectly related to the employment of such

person by CONTRACTOR, or (ii) by any other person for any other reason:

- 5.4.5 Claims for damages, other than to the Work itself, because of injury to or destruction of tangible property wherever located, including loss of use resulting therefrom and:
- 5.4.6 Claims for damages because of bodily injury or death of any person or property damage arising out of the ownership, maintenance or use of any motor vehicle.

The policies of insurance so required by this paragraph 5.4 to be purchased and maintained shall:

- 5.4.7 With respect to insurance required by paragraphs 5.4.3 through 5.4.6 inclusive, include as additional insured's (subject to any customary exclusion in respect of professional liability) OWNER, ENGINEER, ENGINEER's Consultants and any other persons or entities identified in the Supplementary Conditions, all of whom shall be listed as additional insured's, and include coverage for the respective officers and employees of all such additional insured's:
- 5.4.8 Include specific coverages and be written for not less than the limits of liability provided in the Supplemental Conditions or required by Laws or regulations, whichever is greater:
- 5.4.9 Include completed Operations insurance:
- 5.4.10 Include contractual liability insurance covering CONTRACTOR's indemnity obligations under paragraphs 6.12, 6.16 and 6.31 through 6.33:
- 5.4.11 Contain a provision of endorsement that the coverage afforded will not be cancelled, materially changed or renewal refused until at least thirty days prior written notice has been given to OWNER and CONTRACTOR and to each other additional insured identified in the Supplemental Conditions to whom a certificate of insurance has been issued (and the certificates of insurance furnished by the CONTRACTOR pursuant to paragraph 5.3.2 will so provide):
- 5.4.12 Remain in effect at least until final payment and at all times thereafter when CONTRACTOR may be correcting, removing or replacing *defective work* in accordance with paragraph 13.12 and:
- 5.4.13 With respect to completed operations insurance, and any insurance coverage written on a claims-made basis, remain in effect for at least two years after final payment (and CONTRACTOR shall furnish OWNER and each other additional insured identified in the Supplementary Conditions to whom a

certificate of insurance has been issued evidence satisfactory to OWNER and any such additional insured of continuation of such insurance at final payment and one year thereafter).

OWNERS's Liability Insurance:

5.5 In addition to the insurance required to be provided by CONTRACTOR under paragraph 54. OWNER, at OWNER's option, may purchase and maintain at OWNER's expense OWNER's own liability insurance as will protect OWNER against claim which may arise from operations under the Contract Documents.

Property Insurance:

- 5.6 Unless otherwise provided in the Supplementary Conditions, OWNER shall purchase and maintain property insurance upon the Work at the site in the amount of the full replacement cost thereof (subject to such deductible amounts as may be provided in the Supplementary Conditions or required by Laws and Regulations). This insurance shall:
 - 5.6.1 Include the interests of OWNER, CONTRACTOR, Subcontractors, ENGINEER, ENGINEER's Consultants and any other persons or entities identified in the Supplementary Conditions, each of whom is deemed to have an insurable interest and shall be listed as an insured or additional insured:
 - 5.6.2 Be written on a Builder's Risk "all-risk" or open peril or special causes of loss policy form that shall at least include insurance for physical loss or damage to the Work, temporary buildings, false-work and Work in transit and shall insure against at least fire, lightning, extended the following perils: coverage, theft, vandalism and malicious mischief, earthquake, collapse, debris removal, demolition occasioned by enforcement of Laws and Regulations, water damage, and such other perils as may be specifically required by the Supplementary Conditions:
 - 5.6.3 Include expenses incurred in the repair or replacement of any insured property (including but not limited to fees and charges of engineers and architects):
 - 5.6.4 Cover materials and equipment stored at the site or at another location that was agreed to in writing by OWNER prior to being incorporated in the Work, provided that such materials and equipment have been included in an Application for Payment recommended by ENGINEER, and;
 - 5.6.5 Be maintained in effect until final payment is made unless otherwise agreed to in writing by OWNER, CONTRACTOR and ENGINEER with thirty days written notice to each other additional

insured to whom a certificate of insurance has been issued.

- 5.7 OWNER shall purchase and maintain such boiler and machinery insurance or additional property insurance as may be required by the Supplementary Conditions or Laws and Regulations which will include the interests of OWNER, CONTRACTOR, Subcontractors, ENGINEER, ENGINEER's Consultants and any other persons or entities identified in the Supplementary Conditions, each of whom is deemed to have an insurable interest and shall be listed as an insured or additional insured.
- 5.8 All the policies of insurance (and the certificates or other evidence thereof) required to be purchased and maintained by OWNER in accordance with paragraphs 5.6 and 5.7 will contain a provision or endorsement that the coverage afforded will not be cancelled or materially changed or renewal refused until at least thirty days' prior written notice has been given to OWNER and CONTRACTOR and to each other additional insured to whom a certificate of insurance has been issued and will contain waiver provisions in accordance with paragraph 5.11.
- 5.9 OWNER shall not be responsible for purchasing and maintaining any property insurance to protect the interests of CONTRACTOR, Subcontractors or others in the Work to the extent of any deductible amounts that are identified in the Supplementary Conditions. The risk of loss within such identified deductible amount, will be borne by CONTRACTOR, Subcontractor or others suffering any such loss and if any of them wishes property insurance coverage within the limits of such amounts, each may purchase and maintain it at the purchaser's own expense.
- 5.10 If CONTRACTOR requests in writing that other special insurance be included in the property insurance policies provided under paragraphs 5.6 or 5.7, OWNER shall, if possible, include such insurance and the cost thereof will be charged to CONTRACTOR by appropriate Change Order or Written Amendment, prior to commencement of the Work at the site. OWNER shall in writing advise CONTRACTOR whether or not such other insurance has been procured by OWNER.

5.11 Waiver of Rights:

5.11.1 OWNER and CONTRACTOR intend that all policies purchased in accordance with paragraphs 5.6 and 5.7 will protect OWNER, CONTRACTOR, Subcontractors, ENGINEER, ENGINEER's Consultants and all other persons or entities identified in the Supplementary Conditions to be listed as insured or additional insured in such policies and will provide primary coverage for all losses and damages caused by the perils covered thereby. All such policies shall contain provisions to the effect that in the event of payment of any loss or damage the insurers will have no rights of recovery against any of the insured or additional insured thereunder. OWNER

and CONTRACTOR waive all rights against each other and their respective officers, directors, employees and agents for all losses and damages caused by, arising out of or resulting from any of the perils covered by such policies and any other property insurance applicable to the Work; and, in addition, waive all such rights against Subcontractors, ENGINEER, ENGINEER's Consultants and all other persons or entities identified in the Supplementary Conditions to be listed as insured or additional insured under such policies for losses and damages so caused. None of the above waivers shall extend to the rights that any party making such waiver may have to the proceeds of insurance held by OWNER as trustee or otherwise payable under any policy so issued.

- 5.11.2 In addition, OWNER waives all rights against CONTRACTOR, Subcontractors, ENGINEER, ENGINEER's Consultants and the officers, directors, employees and agents of any of them, for:
- 5.11.2.1 Loss due to business interruption, loss of use or other consequential loss extending beyond direct physical loss or damage to OWNER's property or the Work caused by, arising out of or resulting from fire or other peril, whether or not insured by OWNER, and:
- 5.11.2.2 Loss or damage to the completed Project or part thereof caused by, arising out of or resulting from fire or other insured peril covered by any property insurance maintained on the completed Project or part thereof by OWNER during partial utilization pursuant to paragraph 14.10, after substantial completion pursuant to paragraph 14.8 or after final payment pursuant to paragraph 14.13.

Any insurance policy maintained by OWNER covering any loss, damage or consequential loss referred to in this paragraph 5.11.2 shall contain provisions to the effect that in the event of payment of any such loss, damage or consequential loss, the insurers will have no rights of recovery against any of CONTRACTOR, Subcontractors, ENGINEER, ENGINEER's Consultants and the officers, directors, employees and agents of any of them.

Receipt and Application of Insurance Proceeds

5.12 Any insured loss under the policies of insurance required by paragraphs 5.6 and 5.7 will be adjusted with OWNER and made payable to OWNER as fiduciary for the insured, as their interests may appear, subject to the requirements of any applicable mortgage clause and of paragraph 5.13, OWNER shall deposit in a separate account any money so received, and shall distribute it in accordance with such agreement as the parties in interest may reach. If no other special agreement is reached, the moneys so received applied on account

thereof and the Work and the cost thereof covered by an appropriate Change Order or Written Amendment.

5.13 OWNER as fiduciary shall have power to adjust and settle any loss with the insurers unless one of the parties in interest shall object in writing within fifteen days after the occurrence of loss to OWNER's exercise of this power. If such objection be made, OWNER as fiduciary shall make settlement with the insurers in accordance with such agreement as the parties in interest may reach. If no such agreement among the parties in interest is reached, OWNER as fiduciary shall adjust and settle the loss with insurers and, if required in writing by any party in interest, OWNER as fiduciary shall give bond for the proper performance of such duties.

Acceptance of Bonds and Insurance: Option to Replace:

5.14 If either party (OWNER or CONTRACTOR) has any objection to the coverage afforded by or other provisions of the Bonds or insurance required to be purchased and maintained by the other party in accordance with Article 5 on the basis of non-conformance with the Contract Documents, the objecting party shall so notify the other party in writing within ten days after receipt of the certificates (or other evidence requested) required by paragraph 2.7, OWNER and CONTRACTOR shall each provide to the other such additional information in respect of insurance provided as the other may reasonably request. If either party does not purchase or maintain all of the Bonds and insurance required or such party by the Contract Documents, such party shall notify the other party in writing of such failure to purchase prior to the start of the Work, or of such failure to maintain prior to any change in the required coverage. Without prejudice to any other right or remedy, the other party may elect to obtain equivalent Bonds or insurance to protect such other party's interests at the expense of the party who was required to provide such coverage, and a Change Order shall be issued to adjust the Contract Price accordingly.

Partial Utilization—Property Insurance:

5.15 If OWNER finds it necessary to occupy or use a portion or portions of the Work prior to Substantial Completion of all the Work, such use or occupancy may be accomplished in accordance with paragraph 14.10; provided that no such use of occupancy shall commence before the insurers providing the property insurance have acknowledged notice thereof and in writing effected any changes in coverage necessitated thereby. The insurers providing the property insurance shall consent by endorsement on the policy or policies, but the property insurance shall not be cancelled or permitted to lapse on account of any such partial use or occupancy.

ARTICLE 6—CONTRACTOR'S RESPONSIBILITIES

Supervision and Superintendence:

- 6.1 CONTRACTOR shall supervise, inspect and direct the Work competently and efficiently, devoting such attention thereto and applying such skills and expertise as may be necessary to perform the Work in accordance with the Contract Documents. CONTRACTOR shall be solely responsible for the means, methods, techniques, and procedures of construction, sequences CONTRACTOR shall not be responsible for the negligence of others in the design or specification of a specific means, method, technique, sequence of procedure of construction which is shown or indicated in and expressly required by the Contract Documents. CONTRACTOR shall be responsible to see that the completed Work complies accurately with the Contract Documents.
- 6.2 CONTRACTOR shall keep on the Work at all times during its progress a competent resident superintendent, who shall not be replaced without written notice to OWNER and ENGINEER except under extraordinary circumstances. The superintendent will be CONTRACTOR's representative at the site and shall have authority to act on behalf of CONTRACTOR. All communications to the superintendent shall be as binding as if given to CONTRACTOR.

Labor, Materials and Equipment:

- 6.3 CONTRACTOR shall provide competent, suitably qualified personnel to survey, lay out and construct the Work as required by the Contract Documents. CONTRACTOR shall at all times maintain good discipline and order at the site. Except as otherwise required for the safety or protection of persons or the Work or property at the site or adjacent thereto, and except as otherwise indicated in the Contract Documents, all Work at the site shall be performed during regular working hours and CONTRACTOR will not permit overtime work or the performance of Work on Saturday, Sunday or any legal holiday without OWNER's written consent given after prior written notice to ENGINEER.
- 6.4 Unless otherwise specified in the General Requirements, CONTRACTOR shall furnish and assume full responsibility for all materials, equipment, labor, transportation, construction equipment and machinery, tools, appliances, fuel, power, light, heat, telephone, water, sanitary facilities and all other facilities and incidentals necessary for the furnishing, performance, testing, start-up and completion of the Work.
- 6.5 All materials and equipment shall be of good quality and new, except as otherwise provided in the

Contract Documents. All warranties and guarantees specifically called for by the Specifications shall expressly run to the benefit of OWNER. If required by ENGINEER, CONTRACTOR shall furnish satisfactory evidence (including reports of required tests) as to the kind and quality of materials and equipment. All materials and equipment shall be applied, installed, connected, erected, used, cleaned and conditioned in accordance with instructions of the applicable Supplier, except as otherwise provided in the Contract Documents.

Progress Schedule:

- 6.6 CONTRACTOR shall adhere to the progress schedule established in accordance with paragraph 2.9 as it may be adjusted from time to time as provided below:
 - 6.6.1 CONTRACTOR shall submit to ENGINEER for acceptance (to the extent indicated in paragraph 2.9) proposed adjustments in the progress schedule that will not change the Contract Times (or Milestones). Such adjustments will conform generally to the progress schedule then in effect and additionally will comply with any provisions of the General Requirements applicable thereto.
 - 6.6.2 Proposed adjustments in the progress schedule that will change the Contract Times (or Milestones) shall be submitted in accordance with the requirements of paragraph 12.1. Such adjustments may only be made by a Change Order or Written Amendment in accordance with Article 12.

6.7 Substitutes and "Or-Equal" Items:

- 6.7.1 Whenever an item of material or equipment is specified or described in the Contract Documents by using the name of a proprietary item or the name of a particular Supplier, the specification or description is intended to establish the type, function and quality required. Unless the specification or description contains or is followed by words reading that no like, equivalent or "or-equal" item or no substitution is permitted, other items of material or equipment or material or equipment of other Suppliers may be accepted by ENGINEER under the following circumstances:
 - 6.7.1.1 "Or-Equal": If in ENGINEER's sole discretion an item of material or equipment proposed by CONTRACTOR is functionally equal to that named and sufficiently similar so that no change in related Work will be required, it may be considered by ENGINEER as an "or-equal" item, in which case review and approval of the proposed item may, in ENGINEER's sole discretion, be accomplished without compliance with some or all of the requirements for acceptance of proposed substitute items.

- 6.7.1.2 Substitute Items: If in ENGINEER's sole discretion an item of material or equipment proposed by CONTRACTOR does not quality as an "or-equal" item under subparagraph 6.7.1.1, it will be considered a proposed substitute item. CONTRACTOR shall submit sufficient information as provided below to allow ENGINEER to determine that the item of material or equipment proposed is essentially equivalent to that named and an acceptable substitute therefore. procedure for review by the ENGINEER will include the following as supplemented in the General Requirements and as ENGINEER may decide is appropriate under the circumstances. Requests for review of proposed substitute items of material or equipment will not be accepted by **ENGINEER** from anyone other CONTRACTOR. If CONTRACTOR wishes to furnish or use a substitute item of material or equipment, CONTRACTOR shall first make written application to ENGINEER for acceptance thereof, certifying that the proposed substitute will perform adequately the functions and achieve the results called for by the general design, be similar in substance to that specified and be suited to the same use as that specified. The application will state the extent, if any, to which the evaluation and acceptance of the proposed substitute will CONTRACTOR's achievement of Substantial Completion on time, whether or not acceptance of the substitute for use in the Work will require a change in any of the Contract Documents for in the provisions of any other direct contract with OWNER for work on the Project, to adapt the design to the proposed substitute and whether or not incorporation or use of the substitute in connection with the Work is subject to payment of any license fee or royalty. variations of the proposed substitute from that specified will be identified in the application and available maintenance, repair and replacement service will be indicated. The application will also contain an itemized estimate of all costs or credits that will result directly or indirectly from acceptance of such substitute, including costs of redesign and claims of other contractors affected by the resulting change, all of which will be considered by ENGINEER in evaluating the proposed substitute. ENGINEER may require CONTRACTOR to furnish additional data about the proposed substitute.
- 6.7.1.3 CONTRACTOR's Expense: All data to be provided by CONTRACTOR in support of any proposed "or-equal" or substitute item will be at CONTRACTOR's expense.
- 6.7.2 Substitute Construction Methods or Procedures: If a specific means, method, technique, sequence of procedure of construction is shown or indicated in and expressly required by the Contract

- Documents, CONTRACTOR may furnish or utilize a substitute means, method, technique, sequence or procedure of construction acceptable to ENGINEER. CONTRACTOR shall submit sufficient information to allow ENGINEER, in ENGINEER's sole discretion, to determine that the substitute proposed is equivalent to that expressly called for by the Contract Documents. The procedure for review by ENGINEER will be similar to that provided in subparagraph 6.7.1.2.
- 6.7.3 ENGINEER's Evaluation: **ENGINEER** will be allowed a reasonable time within which to evaluate each proposal or submittal made pursuant to paragraphs 6.7.1.2 and 6.7.2. ENGINEER will be the sole judge of acceptability. No "or-equal" or substitute will be ordered, installed or utilized without ENGINEER's prior written acceptance, which will be evidenced, by either a Change Order or an approved Shop Drawing. OWNER may require CONTRACTOR to furnish at CONTRACTOR's expense a special performance guarantee or other surety with respect to any "or-equal" or substitute. ENGINEER will record time required by ENGINEER and ENGINEER's Consultants in evaluating substitutes proposed or submitted by CONTRACTOR pursuant to paragraphs 6.7.1.2 and 6.7.2 and in making changes in the Contract Documents (or in the provisions of any other direct contract with OWNER for work on the Project) occasioned thereby. Whether or not ENGINEER accepts a substitute item so proposed or submitted by CONTRACTOR shall reimburse CONTRACTOR. OWNER for the charges of ENGINEER and ENGINEER's Consultants for evaluating each such proposed substitute item.
- 6.8-6.11 Concerning Subcontractors, Suppliers and Others:
 - 6.8.1 CONTRACTOR shall not employ any Subcontractor, Supplier or other person or organization (including those acceptable to OWNER and ENGINEER as indicated in paragraph 6.8.2), whether initially or as a substitute, against whom OWNER or ENGINEER may have reasonable objection. CONTRACTOR shall not be required to employ any Subcontractor, Supplier or other person or organization to furnish or perform any of the Work against whom CONTRACTOR has reasonable objection.
 - 6.8.2 If the Supplementary Conditions require the identify of certain Subcontractors, Suppliers or other persons or organizations (including those who are to furnish the principal items of materials or equipment) to be submitted to OWNER in advance of the specified date prior to the Effective Date of the Agreement for acceptance by OWNER and ENGINEER, and if CONTRACTOR has submitted a list thereof in accordance with the Supplementary Conditions, OWNER's or ENGINEER's acceptance (either in writing or by failing to make written objection thereto by the date indicated for acceptance or

objection in the bidding documents or the Contract Documents) of any such Subcontractor, Supplier or other person or organization so identified may be revoked on the basis of reasonable objection after due investigation, in which case CONTRACTOR shall submit an acceptable substitute, the Contract Price will be adjusted by the difference in the cost occasioned by such substitution and an appropriate Change Order will be issued or Written Amendment signed. No acceptance by OWNER or ENGINEER of any such Subcontractor, Supplier or other person or organization shall constitute a waiver of any right of OWNER or ENGINEER to reject defective Work.

- 6.9.1 CONTRACTOR shall be fully responsible to OWNER and ENGINEER for all acts and omissions of the Subcontractors, Suppliers and other persons and organizations performing or furnishing any of the Work under a direct or Indirect contract with CONTRACTOR CONTRACTOR responsible is CONTRACTOR's own acts and omissions. Nothing in the Contract Documents shall create for the benefit of any such Subcontractor, Supplier or other person or organization any contractual relationship between OWNER or ENGINEER and any such Subcontractor, Supplier or other person or organization, nor shall it create any obligation on the part of OWNER or ENGINEER to pay or to see to the payment of any moneys due any such Subcontractor, Supplier or other person or organization except as may otherwise be required by Laws and Regulations.
- 6.9.2 CONTRACTOR shall be solely responsible for scheduling and coordinating the Work of Subcontractors, Suppliers and other persons and organizations performing or furnishing any of the Work under a direct or indirect contract with CONTRACTOR. CONTRACTOR shall require all Subcontractors, Suppliers and such other persons and organizations performing or furnishing any of the Work to communicate with the **ENGINEER** through CONTRACTOR.
- 6.10 The divisions and sections of the Specifications and the identifications of any Drawings shall not control CONTRACTOR in dividing the Work among Subcontractors or Suppliers or delineating the Work to be performed by any specific trade.
- 6.11 All Work performed for CONTRACTOR by a Subcontractor or Supplier will be pursuant to an appropriate agreement between CONTRACTOR and the Subcontractor or Supplier which specifically binds the Subcontractor or Supplier to the applicable terms and conditions of the Contract Documents for the benefit of OWNER and ENGINEER. Whenever any such agreement is with a Subcontractor or Supplier who is listed as an additional insured on the property insurance provided in paragraph 5.6 or 5.7, the agreement between the CONTRACTOR and the Subcontractor or Supplier will contain provisions whereby the Subcontractor or Supplier waives all rights against OWNER, CONTRACTOR, ENGINEER.

ENGINEER's Consultants and all other additional insured for all losses and damages caused by, arising out of or resulting from any of the perils covered by such policies and any other property insurance applicable to the Work. If the insurers on any such policies require separate waiver forms to be signed by any Subcontractor or Supplier, CONTRACTOR will obtain the same.

Patent Fees and Royalties:

6.12 CONTRACTOR shall pay all license fees and royalties and assume all costs incident to the use in the performance of the Work or the incorporation in the Work of any invention, design, process, product or device which is the subject of patent rights or copyrights held by others. If a particular invention, design, process, product or device is specified in the Contract Documents for use in the performance of the Work and if to the actual knowledge of OWNER or ENGINEER its use is subject to patent rights or copyrights calling for the payment of any license fee or royalty to others, the existence of such rights shall be disclosed by OWNER in the Contract Documents. To the fullest extent permitted by Laws and Regulations, CONTRACTOR shall indemnify and hold harmless OWNER, ENGINEER, ENGINEER's Consultants and the officers, directors, employees, agents and other consultants of each and any of them from and against all claims, costs, losses and damages arising out of or resulting from any infringement of patent rights or copyrights incident to the use in the performance of the Work or resulting from the incorporation in the Work of any invention, design, process, product or device not specified in the Contract Documents.

Permits:

6.13 Unless otherwise provided in the Supplementary Conditions, CONTRACTOR shall obtain and pay for all construction permits and licenses. OWNER shall assist CONTRACTOR, when necessary, in obtaining such permits and licenses. CONTRACTOR shall pay all governmental charges and inspection fees necessary for the prosecution of the Work, which are applicable at the time of opening of Bids, or, if there are no Bids, on the Effective Date of the Agreement, CONTRACTOR shall pay all charges of utility owners for connections to the Work, and OWNER shall pay all charges of such utility owners for capital costs related thereto such as plant investment fees.

Laws and Regulations:

6.14.1 CONTRACTOR shall give all notices and comply with all Laws and Regulations applicable to furnishing and performance of the Work. Except where otherwise expressly required by applicable Laws and Regulations, neither OWNER nor ENGINEER shall be responsible for monitoring CONTRACTOR's compliance with any Laws or Regulations.

6.14.2 If CONTRACTOR performs any Work knowing or having reason to know that it is contrary to Laws or Regulations, CONTRACTOR shall bear all claims, costs, losses and damages caused by, arising out of or resulting therefrom; however, it shall not be CONTRACTOR's primary responsibility to make certain that the Specifications and Drawings are in accordance with Laws and Regulations, but this shall not relieve CONTRACTOR or CONTRACTOR's obligations under paragraph 3.3.2.

Taxes:

6.15 CONTRACTOR shall pay all sales, consumer, use and other similar taxes required to be paid by CONTRACTOR in accordance with the Laws and Regulations of the place of the Project, which are applicable during the performance of the Work.

Use of Premises:

6.16 CONTRACTOR shall confine construction equipment, the storage of materials and equipment and the operations of workers to the site and land and areas identified in and permitted by the Contract Documents and other land and areas permitted by Laws and Regulations, rights-of-way, permits and easements, and shall not unreasonable encumber the premises with construction materials equipment or other or equipment. CONTRACTOR shall assume full responsibility for any damage to any such land or area, or to the owner or occupant thereof or of any adjacent land or areas, resulting from the performance of the Work. Should any claim be made by any such owner or occupant because of the performance of the Work, CONTRACTOR shall promptly settle with such other party by negotiation or otherwise resolve the claim by arbitration or other dispute resolution proceeding or at law. CONTRACTOR shall, to the fullest extent permitted by Laws and Regulations, indemnify and hold harmless OWNER, ENGINEER, ENGINEER's Consultant and anyone directly or indirectly employed by any of them from and against all claims, costs, losses and damages arising out of or resulting from any claim or action, legal or equitable, brought by any such owner or occupant against OWNER, ENGINEER or any other party indemnified hereunder to the extent caused by or based upon CONTRACTOR's performance of the Work.

progress Work. 6.17 During the of the CONTRACTOR shall keep the premises free from accumulations of waste materials, rubbish and other debris resulting from the Work. At the completion of the Work CONTRACTOR shall remove all waste materials, rubbish and debris from and about the premises as well as all tools, appliances, construction equipment and machinery and surplus materials. CONTRACTOR shall leave the site clean and ready for occupancy by OWNER at Substantial Completion of the Work. CONTRACTOR shall restore to original condition all property not designated for alteration by the Contract Documents.

6.18 CONTRACTOR shall not load nor permit any part of any structure to be loaded in any manner that will endanger the structure, nor shall CONTRACTOR subject any part of the Work or adjacent property to stresses or pressures that will endanger it.

Record Documents:

6.19 CONTRACTOR shall maintain in a safe place at the site one record copy of all Drawings, Specifications, Addenda, Written Amendments, Change Orders, Work Change Directives, Field Orders and written interpretations and clarifications (issued pursuant to paragraph 9.4) in good order and annotated to show all changes made during construction. These record documents together with all approved Samples and a counterpart of all approved shop Drawings will be available to ENGINEER for reference. Upon completion of the Work, these record documents, Samples and Shop Drawings will be delivered to ENGINEER for OWNER.

Safety and Protection:

6.20 CONTRACTOR shall be responsible for initiating, maintaining and supervising all safety precautions and programs in connection with the Work. CONTRACTOR shall take all necessary precautions for the safety of, and shall provide the necessary protection to prevent damage, injury or loss to:

6.20.1 All persons on the Work site or who may be affected by the Work:

6.20.2 All the Work and materials and equipment to be incorporated therein, whether in storage on or off the site; and

6.20.3 Other Property at the site or adjacent thereto, including trees, shrubs, lawns, walks, pavements, roadways, structures, utilities and Underground Facilities not designated for removal, relocation or replacement in the course of construction.

CONTRACTOR shall comply with all applicable Laws and Regulations of any public body having jurisdiction for safety or persons or property or to protect them from damage, injury or loss; and shall erect and maintain all necessary safeguards for such safety and protection. CONTRACTOR shall notify owners of adjacent property and of Underground Facilities and utility owners when prosecution of the Work may affect them, and shall cooperate with them in the protection, removal, relocation and replacement of their property. All damage, injury or loss to any property referred to in paragraph 6.20.2 or 6.20.3 caused, directly or indirectly, in whole or in part, by CONTRACTOR, any Subcontractor, Supplier or any other person or organization directly or indirectly employed by any of them to perform or furnish any of the Work or anyone for whose acts any of them may be liable, shall be remedied by CONTRACTOR (except damage or loss attributable to the fault of Drawings or Specifications or to the acts or omissions of OWNER or ENGINEER or ENGINEER's Consultant or anyone employed by any of them or anyone for whose acts any of them may be liable, and not attributable, directly or indirectly, in whole or in part, to the fault or negligence of CONTRACTOR or any Subcontractor, Supplier or other person or organization directly or indirectly employed by any of them). CONTRACTOR's duties and responsibilities for safety and for protection of the Work shall continue until such time as all the Work is completed and ENGINEER has issued a notice to OWNER and CONTACTOR in accordance with paragraph 14.13 that the Work is acceptable (except as otherwise expressly provided in connection with Substantial Completion).

Safety Representative:

6.21 CONTRACTOR shall designate a qualified and experienced safety representative at the site whose duties and responsibilities shall be the prevention of accidents and the maintaining and supervising of safety precautions and programs.

Hazard Communication Programs:

6.22 CONTRACTOR shall be responsible for coordinating any exchange of material safety data sheets or other hazard communication information required to be made available to or exchanged between or among employers at the site in accordance with Laws and Regulations.

Emergencies:

6.23 In emergencies affecting the safety or protection of persons or the Work or property at the site or adjacent thereto, CONTRACTOR, without special instruction or authorization from OWNER or ENGINEER, is obligated to act to prevent threatened damage, injury or loss. CONTRACTOR shall give ENGINEER prompt written notice if CONTRACTOR believes that any significant changes in the Work or variations from the Contract Documents have been caused thereby. If ENGINEER determines that a change in the Contract Documents is required because of the action taken by CONTRACTOR in response to such an emergency, a Work Change Directive or Change Order will be issued to document the consequences of such action.

6.24 Shop Drawings and Samples:

6.24.1 CONTRACTOR shall submit Shop Drawings to ENGINEER for review and approval in accordance with the accepted schedule of Shop Drawings and Sample submittals (see paragraph 2.9). All submittals will be identified as ENGINEER may require and in the number of copies specified in the General Requirements. The data shown on the Shop Drawings will be complete with respect to quantities,

dimensions, specified performance and design criteria, materials and similar data to show ENGINEER the materials and equipment CONTRACTOR proposes to provide and to enable ENGINEER to review the information for the limited purposes required by paragraph 6.26.

6.24.2 CONTRACTOR shall also submit Samples to ENGINEER for review and approval in accordance with said accepted schedule of Shop Drawings and Sample submittals. Each Sample will be identified clearly as to material, supplier, pertinent data such as catalog numbers and the use for which intended and otherwise as ENGINEER may require to enable ENGINEER to review the submittal for the limited purposes required by paragraph 6.26. The numbers of each Sample to be submitted will be as specified in the Specifications.

6.25 Submittal Procedures:

- 6.25.1 Before submitting each Shop Drawing or Sample, CONTRACTOR shall have determined and verified:
 - 6.25.1.1 All field measurements, quantities, dimensions, specified performance criteria, installation requirements, materials, catalog numbers and similar information with respect thereto.
 - 6.25.1.2 All materials and respect to intended use, fabrication, shipping, handling, storage, assembly and installation pertaining to the performance of the Work, and
 - 6.25.1.3 All information relative to CONTRACTOR's sole responsibilities in respect of means, methods, techniques, sequences and procedures of construction and safety precautions and programs incident thereto.
- CONTRACTOR shall also have reviewed and coordinated each Shop Drawing or Sample with other Shop Drawings and Samples and with the Requirements of the Work and the Contract Documents.
 - 6.25.2 Each submittal will bear a stamp or specific written indication that CONTRACTOR has satisfied CONTRACTOR's obligations under the Contract Documents with respect to CONTRACTOR's review and approval of that submittal.
 - 6.25.3 At the time of each submission, CONTRACTOR shall give ENGINEER specific written notice of such variations, if any, that the Shop Drawing of Sample submitted may have from the requirements of the Contract Documents, such notice to be in a written communication separate from the submittal; and, in addition, shall cause a specific notation to be made on each Shop Drawing and Sample submitted to

ENGINEER for review and approval of each such variation.

- 6.26 ENGINEER will review and approve Shop Drawings and Samples in accordance with the schedule of Shop Drawings and Sample submittals accepted by ENGINEER as required by paragraph 2.9. ENGINEER's review and approval will be only to determine if the items covered by the submittals will, after installation or incorporation in the Work, conform to the information given in the Contract Documents and be compatible with the design concept of the completed Project as a functioning whole as indicated by the Contract Documents. ENGINEER's review and approval will not extend to means, methods, techniques, sequences of procedures of construction (except where a particular means, method, technique, sequence or procedure of construction is specifically and expressly called for by the Contract Documents) or, to safety precautions or programs incident thereto. The review and approval of a separate item as such will not indicate approval of the assembly in which the item functions. CONTRACTOR shall make corrections required by ENGINEER, and shall return the required number of corrected copies of Shop Drawings and submit as required new Samples for review and approval. CONTRACTOR shall direct specific attention in writing to revisions other than the corrections called for by ENGINEER on previous submittals.
- 6.27 ENGINEER's review and approval of Shop Drawings or Samples shall not relieve CONTRACTOR from responsibility for any variation from the requirements of the Contract Documents unless CONTRACTOR has in writing called ENGINEER's attention to each such variation at the time of submission as required by paragraph 6.25.3 and ENGINEER has given written approval of each such variation by specific written notation thereof incorporated in or accompanying the Shop Drawing of Sample approval; nor will any approval by ENGINEER relieve CONTRACTOR from responsibility for complying with the requirements of paragraph 6.25.1.
- 6.28 Where a Shop Drawing or Sample is required by the Contract Documents or the schedule of Shop Drawings and Sample submissions accepted by ENGINEER as required by paragraph 2.9, any related Work performed prior to ENGINEER's review and approval of the pertinent submittal will be at the sole expense and responsibility of CONTRACTOR.

Continuing the Work:

6.29 CONTRACTOR shall carry on the Work and adhere to the progress schedule during all disputes or disagreements with OWNER. No Work shall be delayed or postponed pending resolution of any disputes or disagreements, except as permitted by paragraph 15.5 or an OWNER and CONTRACTOR may otherwise agree in writing.

- 6.30 CONTRACTOR's General Warranty and Guarantee:
 - 6.30.1 CONTRACTOR warrants and guarantees to OWNER, ENGINEER and ENGINEER's Consultants that all Work will be in accordance with the Contract Documents and will not be *defective*. CONTRACTOR's warranty and guarantee hereunder excludes defects or damage caused by:
 - 6.30.1.1 Abuse, modification or improper maintenance or operation by persons other than CONTRACTOR, Subcontractors or Suppliers; or
 - 6.30.1.2 Normal wear and tear under normal usage.
 - 6.30.2 CONTRACTOR's obligation to perform and complete the Work in accordance with the Contract Documents shall be absolute. None of the following will constitute an acceptance Work that is not in accordance with the Contract Documents or a release of CONTRACTOR's obligation to perform the Work in accordance with the Contract Documents:
 - 6.30.2.1 Observations by ENGINEER;
 - 6.30.2.2 Recommendation of any progress or final payment by ENGINEER;
 - 6.30.2.3 The issuance of a certificate of Substantial Completion or any payment by OWNER to CONTRACTOR under the Contract Documents;
 - 6.30.2.4 Use of occupancy of the Work or any part thereof by OWNER;
 - 6.30.2.5 Any acceptance by OWNER or any failure to do so:
 - 6.30.2.6 Any review and approval of a shop Drawing or Sample submittal or the issuance of a notice of acceptability by ENGINEER pursuant to paragraph 14.13;
 - 6.30.2.7 Any inspection, test or approval by others; or
 - 6.30.2.8 Any correction or *defective* Work by OWNER.

Indemnification:

6.31 To the fullest extent permitted by Laws and Regulations, CONTRACTOR shall indemnify and hold harmless OWNER, ENGINEER, ENGINEER's Consultants and the officers, directors, employees, agents and other consultants of each and any of them from and against all claims, costs, losses and damages (including but not limited to all fees and charges of engineers, architects, attorneys and other professionals and all court or arbitration or other

dispute resolution costs) caused by, arising out of or resulting from the performance of the Work, provided that any such claim, cost, loss or damage: (i) is attributable to bodily injury, sickness, disease or death, or to injury to or destruction of tangible property (other than the Work itself), including the loss of use resulting therefrom, and (ii) is caused in whole or in part by any negligent act or omission of CONTRACTOR, any Subcontractor, any Supplier, any person or organization directly or indirectly employed by any of them to perform or furnish any of the Work or anyone for whose acts any of them may be liable, regardless of whether or not caused in part by any negligence or omission of a person or entity indemnified hereunder or whether liability is imposed upon such indemnified party by Laws and Regulations regardless of the negligence of any such person or entity.

6.32 In any and all claims against OWNER or ENGINEER or any of their respective consultants, agents, officers, directors or employees by any employee (or the survivor of personal representative of such employee) of CONTRACTOR, any Subcontractor, any Supplier, any person or organization directly or indirectly employed by any of them to perform or furnish any of the work, or anyone for whose acts any of them may be liable, the indemnifications obligation under paragraph 6.31 shall not be limited in any way by any limitation on the amount or type of damages, compensation or benefits payable by or for CONTRACTOR or any such Subcontractor, Supplier or other person or organization under workers' compensation acts, disability benefit acts or other employee benefit acts.

6.33 The indemnification obligations of CONTRACTOR under paragraph 6.31 shall not extend to the liability of ENGINEER and ENGINEER's Consultants, officers, directors, employees or agents caused by the professional negligence, errors or omissions of any of them.

Survival of Obligations:

6.34 All representations, indemnifications, warranties and guarantees made in, required by or given in accordance with the Contract Documents, as well as all continuing obligations indicated in the Contract Documents, will survive final payment, completion and acceptance of the Work and termination or completion of the Agreement.

ARTICLE 7—OTHER WORK

Related Work at Site:

7.1 OWNER may perform other work related to the Project at the site by OWNER's own forces, or let other direct contracts therefore which shall contain General Conditions similar to these, or have other work performed by utility owners. If the fact that such other work is to be

performed was not noted in the Contract Documents, then; (i) written notice thereof will be given to CONTRACTOR prior to starting any such other work, and (ii) CONTRACTOR may make a claim therefore as provide in Articles 11 and 12 if CONTRACTOR believes that such performance will involve additional expense to CONTRACTOR or requires additional time and the parties are unable to agree as to the amount or extent thereof.

- CONTRACTOR shall afford each contractor who is a party to such a direct contract and each utility owner (and OWNER, if OWNER is performing the additional work with OWNER's employees) proper and safe access to the site and a reasonable opportunity for the introduction and storage of materials and equipment and the execution of such other work and shall properly connect and coordinate the Work with theirs. Unless otherwise provided in the Contract Documents, CONTRACTOR shall do al cutting, fitting and patching of the Work that may be required to make its several parts come together properly and integrate with such other work. CONTRACTOR shall not endanger any work of others by cutting, excavating or otherwise altering their work and will only cut or alter their work with the written consent of ENGINEER and the others whose work will be affected. The duties and responsibilities of CONTRACTOR under this paragraph are for the benefit of such utility owners and other contractors to the extent that there are comparable provisions for the benefit of CONTRACTOR in said direct contracts between OWNER and such utility owners and other contractors.
- 7.3 If the proper execution or results of any part of CONTRACTOR's Work depends upon work performed by others under this Article 7, CONTRACTOR shall inspect such other work and promptly report to ENGINEER in writing any delays, defects or deficiencies in such other work that render it unavailable or unsuitable for the proper execution and results of CONTRACTOR's Work. CONTRACTOR's failure so to report will constitute an acceptance of such other work as fit and proper for integration with CONTRACTOR's Work except for latent non-apparent defects and deficiencies in such other work.

Coordination:

- 7.4 If OWNER contracts with others for the performance of other work on the Project at the site, the following will e set forth in Supplementary Conditions:
 - 7.4.1 The person, firm or corporation who will have authority and responsibility for coordination of the activities among the various prime contractors will be identified:
 - 7.4.2 The specific matters to be covered by such authority and responsibility will be itemized; and
 - 7.4.3 The extent of such authority and responsibilities will be provided.

Unless otherwise provided in the Supplementary Conditions, OWNER shall have sole authority and responsibility in respect of such coordination.

ARTICLE 8-OWNER'S RESPONSIBILITIES

- 8.1 Except as otherwise provided in these General Conditions, OWNER shall issue all communications to CONTRACTOR through ENGINEER.
- 8.2 In case of termination of the employment of ENGINEER, OWNER shall appoint an engineer against whom CONTRACTOR makes no reasonable objection, whose status under the Contract Documents shall be that of the former ENGINEER.
- 8.3 OWNER shall furnish the data required of OWNER under the Contract Documents promptly and shall make payments to CONTRACTOR promptly when they are due as provided in paragraphs 14.4 and 14.13.
- 8.4 OWNER's duties in respect of providing lands and easements and providing engineering surveys to establish reference points are set forth in paragraphs 4.1 and 4.4. Paragraph 4.2 refers to OWNER's identifying and making available to CONTRACTOR copies of reports of explorations and tests of subsurface conditions at the site and drawings of physical conditions in existing structures at or contiguous to the site that have been utilized by ENGINEER in preparing the Contract Documents.
- 8.5 OWNER's responsibilities in respect of purchasing and maintaining liability and property insurance are set forth in paragraphs 5.5 through 5.10.
- 8.6 OWNER is obligated to execute Change Orders as indicated in paragraph 10.4.
- 8.7 OWNER's responsibility in respect of certain inspections, tests and approvals is set forth in paragraph 13.4.
- 8.8 In connection with OWNER's right to stop Work or suspend Work, see paragraphs 13.10 and 15.1. Paragraph 15.2 deals with OWNER's right to terminate services of CONTRACTOR under certain circumstances.
- 8.9 The OWNER shall not supervise, direct or have control or authority over, nor be responsible for CONTRACTOR's means, methods, techniques, sequences or procedures of construction or the safety precautions and programs incident thereto, or for any failure of CONTRACTOR to comply with Laws and Regulations applicable to the furnishing or performance of the Work. OWNER will not be responsible for CONTRACTOR's failure to perform or furnish the Work in accordance with the Contract Documents.

- 8.10 OWNER's responsibility in respect of undisclosed Asbestos, PCBs, Petroleum, Hazardous Waste or Radioactive Materials uncovered or revealed at the site is set forth in paragraph 4.5.
- 8.11 If and to the extent OWNER has agreed to furnish CONTRACTOR reasonable evidence that financial arrangements have been made to satisfy OWNER's obligations under the Contract Documents, OWNER's responsibility in respect thereof will be as set forth in the Supplementary Conditions.

ARTICLE 9—ENGINEER'S STATUS DURING CONSTRUCTION

OWNER's Representative:

9.1 ENGINEER will be OWNER's representative during the construction period. The duties and responsibilities and the limitations of authority of ENGINEER as OWNER's representative during construction are set forth in the Contract Documents and shall not be extended without written consent of OWNER and ENGINEER.

Visits to Site:

ENGINEER will make visits to the site at 9.2 intervals appropriate to the various stages of construction, as ENGINEER deems necessary in order to observe as an experienced and qualified design professional the progress that has been made and the quality of the various aspects of CONTRACTOR's executed Work. Based on information obtained during such visits and observations. ENGINEER will endeavor for the benefit of OWNER to determine, in general, if the Work is proceeding in accordance with the Contract Documents. ENGINEER will not be required to make exhaustive or continuous on-site inspections to check the quality or quantity of the Work. ENGINEER's efforts will be directed toward providing for OWNER a greater degree of confidence that the completed Work will conform generally to the Contract Documents. On the basis of such visits and on-site observations, ENGINEER will keep OWNER informed of the progress of the Work and will endeavor to guard OWNER against defective Work. ENGINEER's visits and on-site observations are subject to all the limitations on ENGINEER's authority and responsibility set forth in paragraph 9.13, and particularly, but without limitation, during or as a result of ENGINEER's on-site visits or observations of CONTRACTOR's Work ENGINEER will not supervise, direct, control or have authority over or be responsible for CONTRACTOR's means, methods, techniques, sequences or procedures of construction, or the safety precautions and programs incident thereto; or for any failure of CONTRACTOR to comply with Laws and Regulations applicable to the furnishing or performance of the Work.

Project Representative:

9.3 If OWNER and ENGINEER agree, ENGINEER will furnish a Resident Project Representative to assist ENGINEER in providing more continuous observation of the Work. The responsibilities and authority and limitations thereon of any such Resident Project Representative and assistants will be as provided in paragraph 9.13 and in the Supplementary Conditions. If OWNER designates another representative or agent to represent OWNER at the site who is not ENGINEER's Consultant, agent or employee, the responsibilities and authority and limitations thereon of such other person will be as provided in the Supplementary Conditions.

Clarifications and Interpretations:

ENGINEER will issue with reasonable promptness such written clarifications or interpretations of the requirements of the Contract Documents (in the form of Drawings or otherwise) as ENGINEER may determine necessary, which shall be consistent with the intent of and reasonably inferable from Contract Documents. written clarifications and interpretations will be binding in OWNER and CONTRACTOR. lf OWNER or CONTRACTOR believes that a written clarification or interpretation justifies an adjustment in the Contract Price or the Contract Times and the parties are unable to agree to the amount or extent thereof, if any, OWNER or CONTRACTOR may make a written claim therefore as provided in Article 11 or Article 12.

Authorized variations In Work:

9.5 ENGINEER may authorize minor variations in the Work from the requirements of the Contract Documents which do not involve an adjustment in the Contract Price or the Contract Times and are compatible with the design concept of the completed Project as a functioning whole as indicated by the Contract Documents. These may be accomplished by a Field Order and will be binding on OWNER and also on CONTRACTOR who shall perform the Work involved promptly. If OWNER or CONTRACTOR believes that a Field Order justifies an adjustment in the Contract Price of the Contract Times and the parties are unable to agree as to the amount or extent thereof, OWNER or CONTRACTOR may make a written claim therefore as provided in Article 11 or 12.

Rejecting Defective work:

9.6 ENGINEER will have authority to disapprove or reject Work which ENGINEER believes to be *defective*, or that ENGINEER believes will not produce a completed Project that conforms to the Contract Documents or that will

prejudice the integrity of the design concept of the completed Project as a functioning whole as indicated by the Contract Documents. ENGINEER will also have authority to require special inspection or testing of the Work as provided in paragraph 13.9, whether or not the Work is fabricated, installed or completed.

Shop Drawings, Change Orders and Payments:

- 9.7 In connection with ENGINEER's authority as to Shop Drawings and Samples, see paragraphs 6.24 through 6.28 inclusive.
- 9.8 In connection with ENGINEER's authority as to Change Orders, see Articles 10, 11 and 12.
- 9.9 In connection with ENGINEER's authority as to Applications for Payment, see Article 14.

Determinations for Unit Prices:

9.10 ENGINEER will determine the actual quantities and classifications of Unit Price Work performed by ENGINEER CONTRACTOR. will review with CONTRACTOR **ENGINEER's** the preliminary determinations on such matters before rendering a written decision thereon (by recommendation of an Application for Payment or otherwise). ENGINEER's written decision thereon will be final and binding upon OWNER and CONTRACTOR, unless, within ten days after the date of any such decision, either OWNER or CONTRACTOR delivers to the other and to ENGINEER written notice of intention to appeal from ENGINEER's decision and; (i) an appeal from ENGINEER's decision is taken within the time limits and in accordance with the procedures set forth in Exhibit GC-A, "Dispute Resolution Agreement" entered into between OWNER and CONTRACTOR pursuant to Article 16, or (ii) if no such Dispute Resolution Agreement as been entered into, a formal proceeding is instituted by the appealing party in a forum of competent jurisdiction to exercise such rights or remedies as the appealing party may have with respect to ENGINEER's decision, unless otherwise agreed in writing by OWNER and CONTRACTOR. Such appeal will not be subject to the procedures of paragraph 9.11.

Decisions on Disputes:

9.11 ENGINEER will be the initial interpreter of the requirements of the Contract Documents and judge of the acceptability of the Work thereunder. Claims, disputes and other matters relating to the acceptability of the Work or the interpretation of the requirements of the Contract Documents pertaining to the performance and furnishing of the Work and Claims under Articles 11 and 12 in respect of changes in the Contract Price or Contract Times will be referred initially to ENGINEER in writing with a request for a formal decision in accordance with this paragraph. Written notice of each such claim, dispute or other matter will be

delivered by the claimant to ENGINEER and the other party to the Agreement promptly (but in no event later than thirty days) after the start of the occurrence or event giving rise thereto, and written supporting data will be submitted to ENGINEER and the other party within sixty days after the start of such occurrence or event unless ENGINEER allows an additional period of time for the submission of additional or more accurate data in support of such claim, dispute or The opposing party shall submit any other matter. response to ENGINEER and the claimant within thirty days after receipt of the claimant's last submittal (unless ENGINEER allows additional time). ENGINEER will render a formal decision in writing within thirty days after receipt of the opposing party's submittal, if any, in accordance with this paragraph. ENGINEER's written decision of such claim, dispute or other matter will be final and binding upon OWNER and CONTRACTOR unless; (i) an appeal from ENGINEER's decision is taken within the time limits and in accordance with the Procedures set forth in EXHIBIT GC-A, "Dispute Resolution Agreement" entered into between OWNER and CONTRACTOR pursuant to Article 16, or (ii) if no such Dispute Resolution Agreement has been entered into, a written notice of intention to appeal from ENGINEER's written decision is delivered by OWNER or CONTRACTOR to the other and to ENGINEER within thirty days after the date of such decision and a formal proceeding is instituted by the appealing party in a forum of competent jurisdiction to exercise such rights or remedies as the appealing party may have with respect to such claim, dispute or other matter in accordance with applicable Laws and Regulations within sixty days of the date of such decision, unless otherwise agreed in writing by OWNER and CONTRACTOR.

9.12 When functioning as interpreter and judge under paragraphs 9.10 and 9.11, ENGINEER will not show partiality to OWNER or CONTRACTOR and will not be liable in connection with any interpretation or decision rendered in good faith in such capacity. The rendering of a decision by ENGINEER pursuant to paragraphs 9.10 or 9.11 with respect to any such claim, dispute or other matter (except any which have been waived by the making or acceptance of final payment as provided in paragraph 14.16) will be a condition precedent to any exercise by OWNER or CONTRACTOR of such rights or remedies as either may otherwise have under the Contract Documents or by Laws or Regulations in respect of any such claim, dispute or other matter pursuant to Article 16.

9.13 Limitations on ENGINEER's Authority and Responsibilities:

9.13.1 Neither ENGINEER's authority or responsibility under this Article 9 or under any other provision of the Contract Documents nor any decision made by ENGINEER in good faith either to exercise or not exercise such authority or responsibility or the undertaking, exercise or performance of any authority or responsibility by ENGINEER shall create, impose or give rise to any duty owed by ENGINEER to CONTRACTOR, any Subcontractor, any Supplier, any

other person or organization, or to any surety for or employee or agent of any of them.

- 9.13.2 ENGINEER will not supervise, direct, control or have authority over or be responsible for CONTRACTOR's means, methods, techniques, sequences or procedures of construction, or the safety precautions and programs incident thereto, or for any failure of CONTRACTOR to comply with Laws and Regulations applicable to the furnishing or performance of the Work. ENGINEER will not be responsible for CONTRACTOR's failure to perform or furnish the Work in accordance with the Contract Documents.
- 9.13.3 ENGINEER will not be responsible for the acts or omissions of CONTRACTOR or of any Subcontractor, any Supplier, or of any other person or organization performing or furnishing any of the Work.
- 9.13.4 ENGINEER's review of the final Application for Payment and accompanying documentation and all maintenance and operating instructions, schedules, guarantees, bonds and certificates of inspection, tests and approvals and other documentation required to be delivered by paragraph 14.12 will only be to determine generally that their content complies with the requirements of, and in the case of certificates of inspections, tests and approvals that the results certified indicate compliance with, the Contract Documents.
- 9.13.5 The limitations upon authority and responsibility set forth in this paragraph 9.13 shall also apply to ENGINEER's Consultants, Resident Project Representative and assistants.

ARTICLE 10—CHANGES IN THE WORK

- 10.1 Without invalidating the Agreement and without notice to any surety, OWNER may, at any time or from time to time, order additions, deletions or revisions in the Work. Such additions, deletions or revisions will be authorized by a Written Amendment, a Change Order or a Work Change Directive. Upon receipt of any such document, CONTRACTOR shall promptly proceed with the Work involved which will be performed under the applicable conditions of the Contract Documents (except as otherwise specifically provided.
- 10.2 If OWNER and CONTRACTOR are unable to agree as to the extent, if any, of an adjustment in the Contract Price or an adjustment of the Contract Times that should be allowed as a result of a Work Change Directive, a claim may be made therefore as provided in Article 11 or Article 12.

- 10.3 CONTRACTOR shall not be entitled to an increase in the Contract Price or an extension of the Contract Times with respect to any Work performed that is not required by the Contract Documents as amended, modified and supplemented as provided in paragraphs 3.5 and 3.6 except in the case of an emergency as provided in paragraph 6.23 or in the case of uncovering Work as provided in paragraph 13.9.
- 10.4 OWNER and CONTRACTOR shall execute appropriate Change Orders recommended by ENGINEER (or Written Amendments) covering:
- 10.4.1 Changes in the Work which are (i) ordered by OWNER pursuant to paragraph 10.1, (ii) required because of acceptance of *defective* Work under paragraph 13.13 or correcting *defective* Work under paragraph 13.14 or (iii) agreed to by the parties;
- 10.4.2 Changes in the Contract Price or Contract Times which are agreed to by the parties; and
- 10.4.3 Changes in the Contract Price or Contract Times which embody the substance of any written decision rendered by ENGINEER pursuant to paragraph 9.11;

provided that, in lieu of executing any such Change Order, an appeal may be taken from any such decision in accordance with the provisions of the Contract Documents and applicable Laws and Regulations, but during any such appeal, CONTRACTOR shall carry on the Work and adhere to the progress schedule as provided in paragraph 6.29.

10.5 If notice of any change affecting the general scope of the Work or the provisions of the contract Documents (including, but not limited to, Contract Price or Contract Times) is required by the provisions of any Bond to be given to a surety, the giving of any such notice will be CONTRACTOR's responsibility, and the amount of each applicable Bond will be adjusted accordingly.

ARTICLE 11—CHANGE OF CONTRACT PRICE

- 11.1 The Contract Price constitutes the total compensation (subject to authorized adjustments) payable to CONTRACTOR for performing the Work. All duties, responsibilities and obligations assigned to or undertaken by CONTRACTOR shall be at CONTRACTOR's expense without change in the Contract Price.
- 11.2 The Contract Price may only be changed by a Change Order or by a Written Amendment. Any claim for an adjustment in the Contract Price shall be based on written notice delivered by the party making the claim to the other party and to ENGINEER promptly (but in no event later than thirty days) after the start of the occurrence or event giving rise to the claim and stating the general nature

- of the claim. Notice of the amount of the claim with supporting data shall be delivered within sixty days after the start of such occurrence or event (unless ENGINEER allows additional time for claimant to submit additional or more accurate data in support of the claim) and shall be accompanied by claimant's written statement that the adjustment claimed covers all known amounts to which the claimant is entitled as a result of said occurrence or event. All claims for adjustment in the Contract Price shall be determined by ENGINEER in accordance with paragraph 9.11if OWNER and CONTRACTOR cannot otherwise agree on the amount involved. No claim for an adjustment in the Contract Price will be valid if not submitted in accordance with this paragraph 11.2.
- 11.3 The value of any Work covered by a Change Order or of any claim for an adjustment in the Contract Price will be determined as follows:
- 11.3.1 Where the Work involved is covered by unit prices contained in the Contract Documents, by application of such unit prices to the quantities of the items involved (subject to the provisions of paragraphs 11.9.1 through 11.9.3 inclusive):
- 11.3.2 Where the Work involved is not covered by unit prices contained in the Contract Documents and agreement to a lump sum is not reached under paragraph 11.3.2 on the basis of the Cost of the Work (determined as provided in paragraphs 11.4 and 11.5) plus a CONTRACTOR's fee for overhead and profit (determined as provided in paragraph 11.6).

Cost of the Work:

- 11.4 The term Cost of the Work means the sum of all costs necessarily incurred and paid by CONTRACTOR in the proper performance of the Work. Except as otherwise may be agreed to in writing by OWNER, such costs shall be in amounts no higher than those prevailing in the locality of the Project, shall include only the following items and shall not include any of the costs itemized in paragraph 11.5:
 - 11.4.1 Payroll costs for employees in the direct employ of CONTRACTOR in the performance of the Work under schedules of the job classifications agreed upon by OWNER and CONTRACTOR. Such employees shall include without limitation superintendents, foremen and other personnel Payroll costs for employed full-time at the site. employees not employed full time on the Work shall be apportioned on the basis of their time spent on the Work. Payroll costs shall include, but not be limited to, salaries and wages plus the cost of fringe benefits which shall include social security contributions, unemployment, excise and payroll taxes, workers' compensation, health and retirement benefits, bonuses, sick leave, vacation and holiday pay applicable thereto. The expenses of performing Work after regular working hours, on Saturday, Sunday or

legal holidays shall be included in the above to the extent authorized by OWNER.

- 11.4.2 Cost of all materials and equipment furnished and incorporated in the Work, including costs of transportation and storage thereof, and Suppliers' field services required in connection herewith. All cash discounts shall accrue to CONTRACTOR unless OWNER deposits funds with CONTRACTOR with which to make payments, in which case the cash discounts shall accrue to OWNER. All trade discounts, rebates and refunds and returns from sale of surplus materials and equipment shall accrue to OWNER, and CONTRACTOR shall make provisions so that they may be obtained.
- 11.4.3 Payments made by CONTRACTOR to the Subcontractors for Work performed or furnished by If required Subcontractors. by OWNER, CONTRACTOR shall obtain competitive bids from subcontractors acceptable to OWNER and CONTRACTOR and shall deliver such bids to OWNER who will then determine, with the advice of ENGINEER, which bids, if any, will be accepted. If any subcontract provides that the Subcontractor is to be paid on the basis of Cost of the Work plus a fee, the Subcontractor's Cost of the Work and fee shall be determined in the same manner as CONTRACTOR's cost of the Work and fee as provided in paragraphs 11.4, 11.5, 11.6 and 11.7. All subcontracts shall be subject to the other provisions of the Contract Documents insofar as applicable.
- 11.4.4 Costs of special consultants (including but not limited to engineers, architects, testing laboratories, surveyors, attorneys and accountants) employed for services specifically related to the Work.
- 11.4.5 Supplemental costs including the following:
 - 11.4.5.1 The proportion of necessary transportation, travel and subsistence expenses of CONTRACTOR's employees incurred in discharge of duties connected with the Work.
 - 11.4.5.2 Cost, including transportation and maintenance, of all materials, supplies, equipment, machinery, appliances, off and temporary facilities at the site and hand tools not owned by the workers, which are consumed in the performance of the Work, and cost less market value of such items used but not consumed which remain the property of CONTRACTOR.
 - 11.4.5.3 Rentals of all construction equipment and machinery and the parts thereof whether rented from CONTRACTOR or others in accordance with rental agreements approved by OWNER with the advice of ENGINEER, and the costs of transportation, loading, unloading, installation, dismantling and removal thereof—all

- in accordance with the terms of said rental agreements. The rental of any such equipment, machinery or parts shall cease when the use thereof is no longer necessary for the Work.
- 11.4.5.4 Sales, consumer, use of similar taxes related to the Work, and for which CONTRACTOR is liable, imposed by Laws and Regulations.
- 11.4.5.5 Deposits lost for causes other than negligence of CONTRACTOR, any Subcontractor or anyone directly or indirectly employed by any of them or for whose acts any of them may be liable, and royalty payments and fees for permits and licenses.
- 11.4.5.6 Losses and damages (and related expenses) caused by damage to the Work, not compensated by insurance of otherwise, sustained by CONTRACTOR in connection with the performance and furnishing of the Work (except losses and damages within the deductible amounts of property insurance established by OWNER in accordance with paragraph 5.9), provided they have resulted from causes other than the negligence of CONTRACTOR, any Subcontractor, or anyone directly or indirectly employed by any of them or for whose acts any of them may be liable. Such losses shall include settlements made with the written consent and approval of OWNER. No such losses, damages and expenses shall be included in the Cost of the for purpose Work the of determining CONTRACTOR's fee. If, however, any such loss damage requires reconstruction CONTRACTOR is placed in charge thereof, CONTRACTOR shall be paid for services a fee proportionate to that stated in paragraph 11.6.2.
- 11.4.5.7 The cost of utilities, fuel and sanitary facilities at the site.
- 11.4.5.8 Minor expenses such as telegrams, long distance telephone calls, telephone service at the site, expressage and similar petty cash items in connection with the Work.
- 11.4.5.9 Cost of premiums for additional Bonds and insurance required because of changes in the Work.
- 11.5 The term Cost of the Work shall not include any of the following:
 - 11.5.1 Payroll costs and other compensation of CONTRACTOR's officers, executives, principals (of partnership and sole proprietorships), general managers, engineers, architects, estimators, attorneys, auditors, accountants, purchasing and contracting agents, expediters, timekeepers, clerks and other

personnel employed by CONTRACTOR whether at the site or in CONTRACTOR's principal or a branch office for general administration of the Work and not specifically included in the agreed upon schedule of job classifications referred to in paragraph 11.4.1 or specifically covered by paragraph 11.4.4—all of which are to be considered administrative costs covered by the CONTRACTOR's fee.

- 11.5.2 Expenses of CONTRACTOR's principal and branch offices other than CONTRACTOR's office at the site.
- 11.5.3 Any part of CONTRACTOR's capital expenses, including interest on CONTRACTOR's capital employed for the Work and charges against CONTRACTOR for delinquent payments.
- 11.5.4 Cost of premiums for all Bonds and for all insurance whether or not CONTRACTOR is required by the Contract Documents to purchase and maintain the same (except for the cost of premiums covered by subparagraph 11.4.5.9 above).
- 11.5.5 Costs due to the negligence of CONTRACTOR, any Subcontractor, or anyone directly or indirectly employed by any of them or for whose acts any of them may e liable, including but not limited to, the correction of *defective* Work, disposal of materials or equipment wrongly supplied and making good any damage to property.

Other overhead or general expense costs of any kind and the costs of any item not specifically and expressly included in paragraph 11.4.

- 11.6 The CONTRACTOR's fee allowed to CONTRACTOR for overhead and profit shall be determined as follows:
 - 11.6.1 A mutually acceptable fixed fee; or
 - 11.6.2 If a fixed fee is not agreed upon, a fee based on the following percentages of the various portions of the Cost of Work:
 - 11.6.2.1 For costs incurred under paragraphs 11.4.1 and 11.4.2, the CONTRACTOR's fee shall be fifteen percent:
 - 11.6.2.2 For costs incurred under paragraph 11.4.3, the CONTRACTOR's feel shall be five percent;
 - 11.6.2.3 Where one or more tiers of subcontracts are on the basis of Cost of the Work plus a fee and no fixed fee is agreed upon, the intent of paragraphs 11.4.1, 11.4.2, 11.4.3 and 11.6.2 is that the Subcontractor who actually performs or furnishes the Work, at whatever tier, will be paid a fee of fifteen percent of the costs incurred by such Subcontractor under paragraphs

- 11.4.1 and 11.4.2 and that any higher tier Subcontractor and CONTRACTOR will each be paid a fee of five percent of the amount paid to the next lower tier Subcontractor:
- 11.6.2.4 No fee shall be payable on the basis of costs itemized under paragraphs 11.4.4, 11.4.5 and 11.5;
- 11.6.2.5 The amount of credit to be allowed by CONTRACTOR to OWNER for any change which results in a net decrease in cost will be the amount of the actual net decrease in cost plus a deduction in CONTRACTOR's fee by an amount equal to five percent of such net decrease; and
- 11.6.2.6 When both additions and credits are involved in any one change, the adjustment in CONTRACTOR's fee shall be computed on the basis of the net change in accordance with paragraphs 11.6.2.1 through 11.6.2.5 inclusive.
- 11.7 Whenever the cost of any Work is to be determined pursuant to paragraphs 11.4 and 11.5, CONTRACTOR will establish and maintain records thereof in accordance with generally accepted accounting practices and submit in form acceptable to ENGINEER an itemized cost breakdown together with supporting data.

Cash Allowances:

- 11.8 It is understood that CONTRACTOR has included in the Contract Price all allowances so named in the Contract Documents and shall cause the Work so covered to be furnished and performed for such sums as may be acceptable to OWNER and ENGINEER. CONTRACTOR agrees that:
 - 11.8.1 The allowances include the cost to CONTRACTOR (less any applicable trade discounts) of materials and equipment required by the allowances to be delivered at the site and all applicable taxes; and
 - 11.8.2 CONTRACTOR's costs for unloading and handling on the site, labor, installation costs, overhead, profit and other expenses contemplated for the allowances have been included in the Contract Price and not in the allowances and no demand for additional payment on account of any of the foregoing will be valid.

Prior to final payment, an appropriate Change Order will be issued as recommended by ENGINEER to reflect actual amounts due CONTRACTOR on account of Work covered by allowances, and the Contract Price shall be correspondingly adjusted.

11.9 Unit Price Work:

11.9.1 Where the Contract Documents provide that all or part of the Work is to be Unit Price Work,

initially the Contract Price will be deemed to include for all Unit Price Work an amount equal to the sum of the established unit price for each separately identified item of Unit Price Work times the estimated quantity of each item as indicated in the Agreement. The estimated quantities of items of Unit Price Work are not guaranteed and are solely for the purpose of comparison of Bids and determining an initial Contract Price. Determinations of the actual quantities and classifications of Unit Price Work performed by CONTRACTOR will be made by ENGINEER in accordance with paragraph 9.10.

- 11.9.2 Each unit price will be deemed to include an amount considered by CONTRACTOR to be adequate to cover CONTRACTOR's overhead and profit for each separately identified item.
- 11.9.3 OWNER or CONTRACTOR may make a claim for an adjustment in the Contract Price in accordance with Article 11 if:
- 11.9.3.1 The quantity of any item of Unit Price Work performed by CONTRACTOR differs materially and significantly from the estimated quantity of such item indicated in the Agreement; and
- 11.9.3.2 There is no corresponding adjustment with respect to any other item of Work; and
- 11.9.3.3 If CONTRACTOR believes that CONTRACTOR is entitled to an increase in Contract Price as a result of having incurred additional expense or OWNER believes that OWNER is entitled to a decrease in Contract Price and the parties are unable to agree as to the amount of any such increase or decrease.

ARTICLE 12—CHANGE OF CONTRACT TIMES

12.1 The Contract Times (or Milestones) may only be changed by a Change Order or a Written Amendment. Any claim for an adjustment of the Contract Times (or Milestones) shall be based on written notice delivered by the party making the claim to the other party and to ENGINEER promptly (but in no event later than thirty days) after the occurrence of the event giving rise to the claim and stating the general nature of the claim. Notice of the extent of the claim with supporting data shall be delivered within sixty days after such occurrence (unless ENGINEER allows an additional period of time to ascertain more accurate data in support of the claim) and shall be accompanied by the claimant's written statement that the adjustment claimed is the entire adjustment to which the claimant has reason to believe it is entitled as a result of the occurrence of said event. All claims for adjustment in the Contract Times (or Milestones) shall be determined by ENGINEER in

accordance with paragraph 9.11 if OWNER and CONTRACTOR cannot otherwise agree. No claim for an adjustment in the Contract Times (or Milestones) will be valid if not submitted in accordance with the requirements of this paragraph 12.1.

- 12.2 All time limits stated in the Contract Documents are of the essence of the Agreement.
- 12.3 Where CONTRACTOR is prevented from completing any part of the Work within the Contract Times (or Milestones) due to delay beyond the control of CONTRACTOR, the Contract Times (or Milestones) will be extended in an amount equal to the time lost due to such delay if a claim is made therefore as provided in paragraph 12.1. Delays beyond the control of CONTRACTOR shall include, but not be limited to, acts or neglect by OWNER, acts or neglect of utility owners or other contractors performing other work as contemplated by Article 7, fires, floods, epidemics, abnormal weather conditions or acts of God. Delays attributable to and within the control of a subcontractor or Supplier shall be deemed to be delays within the control of CONTRACTOR.
- 12.4 Where CONTRACTOR is prevented from completing any part of the work within the Contract Times (or Milestones) due to delay beyond the control of both OWNER and CONTRACTOR, an extension of the Contract times (or Milestones) in an amount equal to the time lost due to such delay shall be CONTRACTOR's sole and exclusive remedy for such delay. In no even shall OWNER be liable to CONTRACTOR, any Subcontractor, any Supplier, any other person or organization, or to any surety for or employee or agent of any of them, for damages arising out of or resulting from (i) delays caused by or within the control of CONTRACTOR, or (ii) delays beyond the control of both parties including but not limited to fires, floods, epidemics, abnormal weather conditions, acts of God or acts or neglect by utility owners or other contractors performing other work as contemplated by Article 7.

ARTICLE 13—TESTS AND INSPECTIONS: CORRECTION, REMOVAL OR ACCEPTANCE OF DEFECTIVE WORK

13.1 Notice of Defects: Prompt notice of all defective Work of which OWNER or ENGINEER has actual knowledge will be given to CONTRACTOR. All defective Work may be rejected, corrected or accepted as provided in this Article 13.

Access to Work:

13.2 OWNER, ENGINEER, ENGINEER's Consultants, other representatives and personnel of

OWNER, independent testing laboratories and governmental agencies with jurisdictional interests will have access to the Work at reasonable times for their observation, inspecting and testing. CONTRACTOR shall provide them proper and safe conditions for such access and advise them of CONTRACTOR's site safety procedures and programs so that they may comply therewith as applicable.

Tests and Inspections:

- 13.3 CONTRACTOR shall give ENGINEER timely notice of readiness of the Work for all required inspections, tests or approvals, and shall cooperate with inspection and testing personnel to facilitate required inspections or tests.
- 13.4 OWNER shall employ and pay for the services of an independent testing laboratory to perform all inspections, tests, or approvals required by the Contract Documents except:
 - 13.4.1For inspections, tests or approvals covered by paragraph 13.5 below;
 - 13.4.2 That costs incurred in connection with tests or inspections conducted pursuant to paragraph 13.9 below shall be paid as provided in said paragraph 13.9; and
 - 13.4.3 As otherwise specifically provided in the Contract Documents.
- 13.5 If Laws or Regulations of any public body having jurisdiction require any Work (or part thereof) specifically to be inspected, tested or approved by an employee or other representative of such public body, CONTRACTOR shall assume full responsibility for arranging and obtaining such inspections, tests or approvals, pay all costs in connection therewith, and furnish ENGINEER the required certificates of inspection, or approval. CONTRACTOR shall also be responsible for arranging and obtain and shall pay all costs in connections with any inspections, tests or approvals required for OWNER's and ENGINEER's acceptance of materials or equipment to be incorporated in the Work, or of materials, mix designs, or equipment submitted for approval prior to CONTRACTOR's purchase thereof for incorporation in the Work.
- 13.6 If any Work (or the work of others) that is to be inspected, tested or approved is covered by CONTRACTOR without written concurrence of ENGINEER, it must, if requested by ENGINEER, be uncovered for observation.
- 13.7 Uncovering Work as provided in paragraph 13.6 shall be at CONTRACTOR's expense unless CONTRACTOR has given ENGINEER timely notice of CONTRACTOR's intention to cover the same and ENGINEER has not acted with reasonable promptness in response to such notice.

Uncovering Work:

- 13.8 If any Work is covered contrary to the written request of ENGINEER, it must, if requested by ENGINEER, be uncovered for ENGINEER's observation and replaced at CONTRACTOR's expense.
- 13.9 If ENGINEER considers it necessary or advisable that covered Work be observed by ENGINEER or inspected or tested by other. CONTRACTOR, at ENGINEER's request, shall uncover, expose or otherwise make available for observation, inspection or testing as ENGINEER may require, that portion of the Work in question, furnishing all necessary labor, material and equipment. If it is found that such Work is defective, CONTRACTOR shall pay all claims, costs, losses and damages caused by, arising out of or resulting from such uncovering, exposure, observation, inspection and testing and of satisfactory replacement or reconstruction (including but not limited to all costs of repair or replacement of work of others); and OWNER shall be entitled to an appropriate decrease in the Contract Price and, if the parties are unable to agree as to the amount thereof, may make a claim therefore as provided in Article 11. If, however, such Work is not found to be defective, CONTRACTOR shall be allowed an increase in the Contract Price or an extension of the Contract Times (or Milestones), or both, directly attributable to such uncovering, exposure, observation, inspection, testing, replacement and reconstruction; and, if the parties are unable to agree as to the amount or extent thereof, CONTRACTOR may make a claim therefore as provided in Articles 11 and 12.

OWNER May Stop the Work:

13.10 If the Work is *defective*, or CONTRACTOR fails to supply sufficient skilled workers or suitable materials or equipment, or fails to furnish or perform the Work in such a way that the completed Work will conform to the Contract Documents, OWNER may order CONTRACTOR to stop the Work, or any portion thereof, until the cause for such order has been eliminated; however, this right of OWNER to stop the Work shall not give rise to any duty on the part of OWNER to exercise this right for the benefit of CONTRACTOR or any surety or other party.

Correction or Removal of Defective Work:

13.11 If required by ENGINEER, CONTRACTOR shall promptly, as directed, either correct all *defective* Work, whether or not fabricated, installed or completed, or, if the Work has been rejected by ENGINEER, remove it from the site and replace it with Work that is not *defective*. CONTRACTOR shall pay all claims, costs, losses and damages caused by or resulting from such correction or removal (including but not limited to all costs of repair or replacement of work of others).

13.12.1 If within one year after the date of Substantial Completion or such longer period of time as may be prescribed by Laws or Regulations or by the terms of any applicable special guarantee required by the Contract Documents or by any specific provision of the Contact Documents, any Work is fund to be defective, CONTRACTOR shall promptly, without cost to OWNER and in accordance with OWNER's written instructions: (i) correct such defective Work, or, if it has been rejected by OWNER, remove it from the site and replace it with Work that is not defective, and (ii) satisfactorily correct or remove and replace any damage to other Work or the work of others resulting therefrom. If CONTRACTOR does not promptly comply with the terms of such instructions, or in an emergency where delay would cause serious risk of loss or damage, OWNER may have the defective Work corrected or the rejected Work removed and replaced, and all claims, costs, losses and damages caused by or resulting from such removal and replacement (including but not limited to all costs of repair or replacement of work of others) will be paid by CONTRACTOR.

13.12.2 In special circumstances where a particular item of equipment is placed in continuous service before Substantial Completion of all the Work, the correction period for that item may start to run from an earlier date if so provided in the Specifications or by Written Amendment.

13.12.3 Where *defective* Work (and damage to other Work resulting therefrom) has been corrected, removed or replaced under this paragraph 13.12, the correction period hereunder with respect to such Work will be extended for an additional period of one year after such correction or removal and replacement has been satisfactorily completed.

Acceptance of Defective Work:

13.13 If, instead of requiring correction or removal and replacement of defective Work, OWNER (and, prior to ENGINEER's recommendation of final payment, also ENGINEER) prefers to accept it, OWNER may do so. CONTRACTOR shall pay all claims, costs, losses and damages attributable to OWNER's evaluation of and determination to accept such defective Work (such costs to be approved by ENGINEER as to reasonableness). If any acceptance occurs prior **ENGINEER's** to recommendation of final payment, a Change Order will be issued incorporating the necessary revisions in the Contract Documents with respect to the Work; and OWNER shall be entitled to an appropriate decrease in the Contract Price, and, if the parties are unable to agree as to the amount thereof, OWNER may make a claim therefore as provided If the acceptance occurs after such in Article 11. recommendation, an appropriate amount will be paid by CONTRACTOR to OWNER.

OWNER May Correct Defective Work:

13.14 If CONTRACTOR fails within a reasonable time after written notice from ENGINEER to correct defective Work or to remove and replace rejected Work as required by ENGINEER in accordance with paragraph 13.11, or if CONTRACTOR fails to perform the Work in accordance with Contract Documents, or if CONTRACTOR fails to comply with any other provision of the Contract Documents, OWNER, may, after seven days' written notice to CONTRACTOR, correct and remedy and such deficiency. In exercising the rights and remedies under this paragraph OWNER shall proceed expeditiously. In connection with such corrective and remedial action, OWNER may exclude CONTRACTOR from all or part of the site, take possession of all or part of the Work, and suspend CONTRACTOR's services related thereto, take possession CONTRACTOR's tools, appliances, construction equipment and machinery at the site and incorporate in the Work all materials and equipment stored at the site or for which OWNER has paid CONTRACTOR but which are stored elsewhere, CONTRACTOR shall allow OWNER, OWNER's representatives, agents and employees, OWNER's other contractors and ENGINEER and ENGINEER's Consultants access to the site to enable OWNER to exercise the rights and remedies under this paragraph. All claims, costs, losses and damages incurred or sustained by OWNER in exercising such rights and remedies will be charged against CONTRACTOR and a Change Order will be issued incorporating the necessary revisions in the Contract Documents with respect to the Work; and OWNER shall be entitled to an appropriate decrease in the Contract Price, and, if the parties are unable to agree as to the amount thereof, OWNER may make a claim therefore as provided in Article 11. Such claims, costs, losses and damages will include but not be limited to all costs of repair or replacement of work of others destroyed or damaged by correction, removal or replacement of CONTRACTOR's defective Work. CONTRACTOR shall not be allowed an extension of the Contract Times (or Milestones) because of any delay in the performance of the Work attributable to the exercise by OWNER of OWNER's rights and remedies hereunder.

ARTICLE 14—PAYMENTS TO CONTRAC-TOR AND COMPLETION

Schedule of Values:

14.1 The schedule of values established as provided in paragraph 2.9 will serve as the basis for progress payments and will be incorporate into a form of Application for Payment acceptable to ENGINEER. Progress payments on account of Unit Price Work will be based on the number of units completed.

Application for Progress Payment:

14.2 At least twenty days before the date established for each progress payment (but not more often than once a month), CONTRACTOR shall submit to ENGINEER for review an Application for Payment filled out and signed by CONTRACTOR covering the work completed as of the date of the Application and accompanied by such supporting documentation as is required by the Contract Documents. If payment is requested on the basis of materials and equipment not incorporated in the Work but delivered and suitably stored at the site or at another location agreed to in writing, the Application for Payment shall also be accompanied by a bill of sale, invoice or other documentation warranting that OWNER has received the materials and equipment free and clear of all Liens and evidence that the materials and equipment are covered by appropriate property insurance and other arrangements to protect OWNER's interest therein, all of which will be satisfactory to OWNER. The amount of retainage with respect to progress payments will be as stipulated in the Agreement.

CONTRACTOR's Warranty of Title:

14.3 CONTRACTOR warrants and guarantees that title to all Work, materials and equipment covered by an Application for Payment, whether incorporated in the Project or not, will pass to OWNER no later than the time of payment free and clear of all Liens.

Review of Applications for Progress Payment:

- 14.4 ENGINEER will, within ten days after receipt of each Application for Payment, either indicate in writing a recommendation of payment and present the Application to OWNER, or return the Application to CONTRACTOR indicating in writing ENGINEER's reasons for refusing to recommend payment. In the latter case, CONTRACTOR may make the necessary corrections and resubmit the Application. Ten days after presentation of the Application OWNER with **ENGINEER's** Payment to recommendation, the amount recommended will (subject to the provisions of the last sentence of paragraph 14.7) become due and when due will be paid by OWNER to CONTRACTOR.
- 14.5 ENGINEER's recommendation of any payment requested in an Application for Payment will constitute a representation by ENGINEER to OWNER, based on ENGINEER's on-site observations of the executed Work as an experienced and qualified design professional and on ENGINEER's review of the Application for Payment and the accompanying data and schedules, that to the best of ENGINEER's knowledge, information and belief:
 - 14.5.1 The Work has progressed to the point indicated,

- 14.5.2 The quality of the Work is generally in accordance with the Contract Documents (subject to an evaluation of the work as a functioning whole prior to or upon Substantial Completion, to the results of any subsequent tests called for in the Contract Documents, to a final determination of quantities and classifications for Unit Price Work under paragraph 9.10, and to any other qualifications stated in the recommendation), and
- 14.5.3 The conditions precedent to CONTRACTOR's being entitled to such payment appear to have been fulfilled in so far as it is ENGINEER's responsibility to observe the Work.
- However, by recommending any such payment, ENGINEER will not thereby be deemed to have represented that: (i) exhaustive or continuous on-site inspections have been made to check the quality or the quantity of the Work beyond the responsibilities specifically assigned to ENGINEER in the Contract Documents or (ii) that there may not be other matters or issues between the parties that might entitle CONTRACTOR to be paid additionally by OWNER or entitle OWNER to withhold payment to CONTRACTOR.
- 14.6 ENGINEER's recommendation of any payment, including final payment, shall not mean that ENGINEER is responsible for CONTRACTOR's means, methods, techniques, sequences or procedures of construction, or the safety precautions and programs incident thereto, or for any failure of CONTRACTOR to comply with Laws and Regulations applicable to the furnishing or performance of Work, or for any failure of CONTRACTOR to perform or furnish Work in accordance with the Contract Documents.
- 14.7 ENGINEER may refuse to recommend the whole or any part of any payment if, in ENGINEER's opinion, it would be incorrect to make the representations to OWNER referred to in paragraph 14.5. ENGINEER may also refuse to recommend any such payment, or, because of subsequently discovered evidence or the results of subsequent inspections or tests, nullify any such payment previously recommended, to such extent as may be necessary in ENGINEER's opinion to protect OWNER from loss because:
 - 14.7.1 The Work is *defective*, or completed Work has been damaged requiring correction or replacement,
 - 14.7.2 The Contract Price has been reduced by Written Amendment or Change Order,
 - 14.7.3 OWNER has been required to correct defective Work or complete Work in accordance with paragraph 13.14, or
 - 14.7.4 ENGINEER has actual knowledge of the occurrence of any of the events enumerated in paragraphs 15.2.1 through 15.2.4 inclusive.

OWNER may refuse to make payment of the full amount recommended by ENGINEER because:

- 14.7.5 Claims have been made against OWNER on account of CONTRACTOR's performance or furnishing of the Work.
- 14.7.6 Liens have been filed in connection with the Work, except where CONTRACTOR has delivered a specific Bond satisfactory to OWNER to secure the satisfaction and discharge of such Liens.
- 14.7.7 There are other items entitling OWNER to a set-off against the amount recommended, or
- 14.7.8 OWNER has actual knowledge of the occurrence of any of the events enumerated in paragraphs 14.7.1 through 14.7.3 or paragraphs 15.2.1 through 15.2.4 inclusive;

but OWNER must give CONTRACTOR immediate written notice (with a copy to ENGINEER) stating the reasons for such action and promptly pay CONTRACTOR the amount so withheld, or any adjustment thereto agreed to by OWNER and CONTRACTOR, when CONTRACTOR corrects to OWNER's satisfaction the reasons for such action.

Substantial Completion:

14.8 When CONTRACTOR considers the entire Work ready for its intended use CONTRACTOR shall notify OWNER and ENGINEER in writing that the entire Work is substantially complete (except for items specifically listed by CONTRACTOR as incomplete) and request that ENGINEER issue a certificate of Substantial Completion. reasonable time thereafter. OWNER. CONTRACTOR and ENGINEER shall make an inspection of the Work to determine the status of completion. If ENGINEER does not consider the Work substantially complete, ENGINEER will notify CONTRACTOR in writing giving the reasons therefore. If ENGINEER considers the Work substantially complete, ENGINEER will prepare and deliver to OWNER a tentative certificate of Substantial Completion, which shall fix the date of Substantial Completion. There shall be attached to the certificate a tentative list of items to be completed or corrected before final payment. OWNER shall have seven days after receipt of the tentative certificate during which to make written objection to ENGINEER as to any provisions of the certificate or attached list. If, after considering such objections, ENGINEER concludes that the Work is not substantially complete, ENGINEER will within fourteen days after submission of the tentative certificate to OWNER notify CONTRACTOR in writing, stating the reasons therefore. If, after consideration of OWNER's objections, ENGINEER considers the Work substantially complete, ENGINEER will within said fourteen days execute and deliver to OWNER and CONTRACTOR a definitive certificate of Substantial Completion (with a revised tentative list of items to be completed or corrected)

reflecting such changes from the tentative certificate as ENGINEER believes justified after consideration of any objections from OWNER. At the time of delivery of the tentative certificate of Substantial Completion, ENGINEER will deliver to OWNER and CONTRACTOR a written recommendation as to division of responsibilities pending final payment between OWNER and CONTRACTOR with respect to security, operation, safety, maintenance, heat, utilities, insurance and warranties and guarantees. Unless OWNER and CONTRACTOR agree otherwise in writing and so inform ENGINEER in writing prior to ENGINEER's issuing the definitive certificate of Substantial Completion, ENGINEER's aforesaid recommendation will be binding on OWNER and CONTRACTOR until final payment.

14.9 OWNER shall have the right to exclude CONTRACTOR from the Work after the date of Substantial Completion, but OWNER shall allow CONTRACTOR reasonable access to complete or correct items on the tentative list.

Partial Utilization:

14.10 Use by OWNER at OWNER's option of any substantially completed part of the Work which; (i) has specifically been identified in the Contract Documents, or (ii) OWNER, ENGINEER and CONTRACTOR agree constitutes a separately functioning and usable part of the Work that can be used by OWNER for its intended purpose without significant interference with CONTRACTOR's performance of the remainder of the Work, may be accomplished prior to Substantial Completion of all the Work subject to the following:

OWNER at the time may request 14.10.1 CONTRACTOR in writing to permit OWNER to use any such part of the Work which OWNER believes to be ready for its intended use and substantially complete. If CONTRACTOR agrees that such part of the Work is substantially complete, CONTRACTOR will certify to OWNER and ENGINEER that such part of the work is substantially complete and request ENGINEER to issue a certificate of Substantial Completion for that part of the Work. CONTRACTOR at any time may notify OWNER and ENGINEER in writing that CONTRACTOR considers any such part of the Work ready for its intended use and substantially complete and request ENGINEER to issue a certificate of Substantial Completion for that part of the Work. Within a reasonable time after either such request, OWNER, CONTRACTOR and ENGINEER shall make an inspection of that part of the Work to determine its status of completion. If ENGINEER does not consider that part of the Work to be substantially complete, ENGINEER will notify OWNER and CONTRACTOR in writing giving the reasons therefore. If ENGINEER considers that part of the Work to be substantially complete, the provisions of paragraphs 14.8 and 14.9 will apply with respect to certification of Substantial Completion of that part of the Work and the division of responsibility in respect thereof and access thereto.

14.10.2 No occupancy of separate operation of part of the Work will be accomplished prior to compliance with the requirements of paragraph 5.15 in respect of property insurance.

Final Inspection:

14.11 Upon written notice from CONTRACTOR that the entire Work or an agreed portion thereof is complete, ENGINEER will make a final inspection with OWNER and CONTRACTOR and will notify CONTRACTOR in writing of all particulars in which this inspection reveals that the Work is incomplete or *defective*. CONTRACTOR shall immediately take such measures as are necessary to complete such Work or remedy such deficiencies.

Final Application for Payment:

14.12 After CONTRACTOR has completed all such corrections to the satisfaction of ENGINEER and delivered in accordance with the Contract Documents all maintenance and operating instructions, schedules, guarantees, Bonds, certificates of other evidence of insurance required by paragraph 5.4, certificates of inspection, marked-up record documents (as provided in paragraph 6.19) and other documents, CONTRACTOR may make application for final payment following the procedure for progress payments. The final Application for Payment shall be accompanied (except as previously delivered) by; (i) all documentation called for in the Contract Documents, including but not limited to the evidence of insurance required by subparagraph 5.4.13, (ii) consent of the surety, if any, to final payment, and (iii) complete and legally effective releases or waivers (satisfactory to OWNER) of all Liens arising out of or filed in connection with the Work. In lieu of such releases or waivers of Liens and as approved by OWNER, CONTRACTOR may furnish receipts of releases in full and an affidavit of CONTRACTOR THAT; (i) the releases and receipts include all labor, services, material and equipment for which a Lien could be filed, and (ii) all payrolls, material and equipment bills and other indebtedness connected with the Work for which OWNER or OWNER's property might in any way be responsible have been paid or otherwise satisfied. If any Subcontractor or Supplier fails to furnish such a release or receipt in full, CONTRACTOR may furnish a Bond or other collateral satisfactory to OWNER to indemnify OWNER against any Lien.

Final Payment and Acceptance:

14.13 If, on the basis of ENGINEER's observation of the Work during construction and final inspection, and ENGINEER's review of the final Application for Payment and accompanying documentation as required by the Contract Documents, ENGINEER is satisfied that the Work has been completed and CONTRACTOR's other obligations under the Contract Documents have been fulfilled, ENGINEER will, within ten days after receipt of the

final Application for Payment, indicate in writing ENGINEER's recommendation of payment and present the Application to OWNER for payment. At the same time ENGINEER will also give written notice to OWNER and CONTRACTOR that the Work is acceptable subject to the provisions of paragraph 14.15. Otherwise, ENGINEER will return the Application to CONTRACTOR, indicating in writing the reasons for refusing to recommend final payment, in which case CONTRACTOR shall make the necessary corrections and resubmit the Application. Thirty days after the presentation to OWNER of the Application and accompanying documentation, in appropriate form and substance and with ENGINEER's recommendation and notice of acceptability, the amount recommended by ENGINEER will become due and will be paid by OWNER to CONTRACTOR.

14.14 If, through no fault of CONTRACTOR, final completion of the Work is significantly delayed and if ENGINEER so confirms, OWNER shall, upon receipt of CONTRACTOR's final Application for Payment and recommendation of ENGINEER, and without terminating the Agreement, make payment of the balance due for that portion of the Work fully completed and accepted. If the remaining balance to be held by OWNER for Work not fully completed or corrected is less than the retainage stipulated in the Agreement, and if Bonds have been furnished as required in paragraph 5.1, the written consent of the surety to the payment of the balance due for that portion of the Work fully completed and accepted shall be submitted by CONTRACTOR to ENGINEER with the Application for such payment. Such payment shall be made under the terms and conditions governing final payment, except that it shall not constitute a waiver of claims.

Waiver of Claims:

14.15 The making and acceptance of final payment will constitute:

14.15.1 A waiver of all claims by OWNER against CONTRACTOR, except claims arising from unsettled Liens, from *defective* Work appearing after final inspection pursuant to paragraph 14.11, from failure to comply with the Contract Documents or the terms of any special guarantees specified therein, or from CONTRACTOR's continuing obligations under the Contract Documents; and

14.15.2 A waiver of all claims by CONTRACTOR against OWNER other than those previously made in writing and still unsettled.

ARTICLE 15—SUSPENSION OF WORK AND TERMINATION

OWNER May Suspend Work:

15.1 At any time and without cause, OWNER may suspend the Work or any portion thereof for a period of not more than ninety days by notice in writing to CONTRACTOR and ENGINEER, which will fix the date on which Work will be resumed. CONTRACTOR shall resume the Work on the date so fixed. CONTRACTOR shall be allowed an adjustment in the Contract Price or an extension of the Contract Times, or both, directly attributable to any such suspension if CONTRACTOR makes an approved claim therefore as provided in Articles 11 and 12.

OWNER May Terminate:

- 15.2 Upon the occurrence of any one or more of the following events:
 - 15.2.1 If CONTRACTOR persistently fails to perform the Work in accordance with the Contract Documents (including, but not limited to, failure to supply sufficient skilled workers or suitable materials or equipment or failure to adhere to the progress schedule established under paragraph 2.9 as adjusted from time to time pursuant to paragraph 6.6);
 - 15.2.2 If CONTRACTOR disregards Laws or Regulations of any public body having jurisdiction;
 - 15.2.3 If CONTRACTOR disregards the authority of ENGINEER; or
 - 15.2.4 If CONTRACTOR otherwise violates in any substantial way any provisions of the Contract Documents;

OWNER may, after giving CONTRACTOR (and the surety, if any,) seven days' written notice and to the extent permitted by Laws and Regulations, terminate the services of CONTRACTOR, exclude CONTRACTOR from the site and take possession of the Work and of all CONTRACTOR's tools, appliances, construction equipment and machinery at the site and use the same to the full extent they could be used by CONTRACTOR (without liability to CONTRACTOR for trespass or conversion), incorporate in the Work all materials and equipment stored at the site or for which OWNER has paid CONTRACTOR but which are stored elsewhere, and finish the Work as OWNER may deem expedient. In such case CONTRACTOR shall not be entitled to receive any further payment until the work is finished. If the unpaid balance of the Contract Price exceeds all claims, costs, losses and damages sustained by OWNER arising out of or resulting from completing the Work such excess will be paid to CONTRACTOR. If such claims, costs losses and damages exceed such unpaid balance, CONTRACTOR shall pay the difference to OWNER. Such claims, costs, losses, and damages incurred by OWNER will be reviewed by ENGINEER as to their reasonableness and when so approved by ENGINEER incorporated in a Change Order, provided that when exercising any rights or remedies under this paragraph OWNER shall not be required to obtain the lowest price for the Work performed.

- 15.3 Where CONTRACTOR's services have been so terminated by OWNER, the termination will not affect any rights or remedies of OWNER against CONTRACTOR then existing or which may thereafter accrue. Any retention or payment of moneys due CONTRACTOR by OWNER will not release CONTRACTOR from liability.
- 15.4 Upon seven days' written notice to CONTRACTOR and ENGINEER, OWNER may, without cause and without prejudice to any other right or remedy of OWNER, elect to terminate the Agreement. In such case, CONTRACTOR shall be paid (without duplication of any items):
 - 15.4.1 For completed and acceptable Work executed in accordance with the Contract Documents prior to the effective date of termination, including fair and reasonable sums for overhead and profit on such Work:
 - 15.4.2 For expenses sustained prior to the effective date of termination in performing services and furnishing labor, materials or equipment as required by the Contract Documents in connection with uncompleted Work, plus fair and reasonable sums for overhead and profit on such expenses;
 - 15.4.3 For all claims, costs, losses and damages incurred in settlement of terminated contracts with Subcontractors, suppliers and others; and
 - 15.4.4 For reasonable expenses directly attributable to termination.

CONTRACTOR shall not be paid on account of loss of anticipated profits or revenue or other economic loss arising out of or resulting from such termination.

CONTRACTOR May Stop Work or Terminate:

15.5 If, through no act or fault of CONTRACTOR, the Work is suspended for a period of more than ninety days by OWNER or under an order of court or other public authority, or ENGINEER fails to act on any Application for Payment within thirty days after it is submitted or OWNER fails for thirty days to pay CONTRACTOR any sum finally determined to be due, then CONTRACTOR may, upon seven days' written notice to OWNER and ENGINEER, and provided OWNER or ENGINEER do not remedy such suspension or failure within that time, terminate the Agreement and recover from OWNER payment on the same terms as provided in paragraph 15.4. In lieu of terminating the Agreement and without prejudice to any other right or remedy, if ENGINEER has failed to act on an Application for Payment within thirty days after it is submitted, or OWNER has failed for thirty days to pay CONTRACTOR any sum finally determined to be due, CONTRACTOR may upon seven day's written notice to OWNER and ENGINEER stop the Work until payment of all such amounts due CONTRACTOR, including interest thereon. The provisions of this paragraph 15.5 are not intended to preclude CONTRACTOR from making claim under Articles 11 and 12 for an increase in Contract Price or Contract Times or otherwise for expenses or damage directly attributable to CONTRACTOR's stopping Work as permitted by this paragraph.

ARTICLE 16—DISPUTE RESOLUTION

If and to the extent that OWNER and CONTRACTOR have agreed on the method and procedure for resolving disputes between them that may arise under this Agreement, such dispute resolution method and procedure, if any, shall be as set forth in Exhibit GC-A, "Dispute Resolution Agreement," to be attached hereto and made a part hereof. If no such agreement on the method and procedure for resolving such disputes has been reached, and subject to the provisions of paragraphs 9.10, 9.11 and 9.12, OWNER and CONTRACTOR may exercise such rights or remedies as either may otherwise have under the Contract Documents or by Laws or Regulations in respect of any dispute.

ARTICLE 17—MISCELLANEOUS

Giving Notice:

17.1 Whenever any provision of the Contract Documents requires the giving of written notice, it will be deemed to have been validly given if delivered in person to the individual or to a member of the firm or to an officer of the corporation for whom it is intended, or if delivered at or sent by registered or certified mail, postage prepaid, to the last business address known to the giver of the notice.

Computation of Times:

17.2.1 When any period of time is referred to in the Contract Documents by days, it will be computed to exclude the first and include the last day of such period. If the last day of any such period falls on a Saturday or Sunday or on a day made a legal holiday by the law of the applicable jurisdiction, such day will be omitted from the computation.

17.2.2 A calendar day of twenty-four hours measured from midnight to the next midnight will constitute a day.

Notice of Claim:

17.3 Should OWNER or CONTRACTOR suffer injury or damage to person or property because of any error, omission or act of the other party or of any of the other party's employees or agents or others for whose acts the other party is legally liable, claim will be made in writing to the other party within a reasonable time of the first observance of such injury or damage. The provisions of this paragraph 17.3 shall not be construed as a substitute for or a waiver of the provisions of any applicable stature of limitations or repose.

Cumulative Remedies:

17.4 The duties and obligations imposed by these General Conditions and the rights and remedies available hereunder to the parties hereto, and, in particular but without limitation, the warranties, guarantees and obligations imposed upon CONTRACTOR by paragraphs 6.12, 6.16, 6.30, 6.31, 6.32, 13.1, 13.12, 13.14, 14.3 and 15.2 and all of the rights and remedies available to OWNER and ENGINEER there under, are in addition to, and are not to be construed in any way as a limitation of, any rights and remedies available to any or all of them which are otherwise imposed or available by Laws or Regulations, by special warranty or guarantee or by other provisions of the Contract Documents, and the provisions of this paragraph will be as effective as if repeated specifically in the Contract Documents in connection with each particular duty, obligation, right and remedy to which they apply.

Professional Fees and Court Costs Included:

17.5 Whenever reference is made to "claims, costs, losses and damages," it shall include in each case, but not be limited to, all fees and charges of engineers, architects, attorneys and other professionals and all court or arbitration or other dispute resolution costs.

EXHIBIT GC-A to General Conditions of the Agreement Between OWNER and CONTRACTOR Dated _______ For use with EJCDC No. 1910-8 (1990 ed.)

DISPUTE RESOLUTION AGREEMENT

OWNER and CONTRACTOR hereby agree that Article 16 of the General Conditions to the Agreement between OWNER and CONTRACTOR is amended to include the following agreement of the parties:

- 16.1 All claims, disputes and other matters in question between OWNER and CONTRACTOR arising out of or relating to the Contract documents or the breach thereof (except for claims which have been waived by the making or acceptance of final payment as provided by paragraph 14.15) will be decided by arbitration in accordance with the Construction Industry Arbitration Rules of the American Arbitration Association then obtaining, subject to the limitations of this Article 16. This agreement so to arbitrate and any other agreement of consent to arbitrate entered into in accordance herewith as provided in this Article 16 will be specifically enforceable under the prevailing law of any court having jurisdiction.
- 16.2 No demand for arbitration of any claim, dispute or other matter that is required to be referred to ENGINEER initially for decision in accordance with paragraph 9.11 will be made until the earlier of (a) the date on which ENGINEER has rendered a written decision or (b) the thirtyfirst day after the parties have presented their evidence to ENGINEER if a written decision has not been rendered by ENGINEER before that date. No demand for arbitration of any such claim, dispute or other matter will be made later than thirty days after the date on which ENGINEER has rendered a written decision in respect thereof in accordance with paragraph 9.11; and the failure to demand arbitration within said thirty days' period will result in ENGINEER's decision being final and binding upon OWNER and CONTRACTOR. If ENGINEER renders a decision after arbitration proceedings have been initiated, such decision may be entered as evidence but will not supersede the arbitration proceedings, except where the decision is acceptable to the parties concerned. No demand for arbitration of any written decision of ENGINEER rendered in accordance with paragraph 9.10 will be made later than ten days after the party making such demand has delivered written notice of intention to appeal as provided in paragraph 9.10.
- 16.3 Notice of the demand for arbitration will be filed in writing with the other party to the Agreement and with the American Arbitration Association, and a copy will be sent to ENGINEER for information. The demand for arbitration will be made within the thirty-day or ten-day period specified in paragraph 16.2 as applicable, and in all other cases within a reasonable time after the claim, dispute or other matter

question has arisen, and in no event shall any such demand be made after the date when institution of legal or equitable proceedings based on such claim, dispute or other matter in question would be barred by the applicable statute of limitations.

- 16.4 Except as provided in paragraph 16.5 below, no arbitration arising out of or relating to the Contract Documents shall include by consolidation, joinder or in any other manner any other person or entity (including ENGINEER, ENGINEER's Consultant and the officers, directors, agents, employees or consultants of any of them) who is not a part to this contract unless:
 - 16.4.1 The inclusion of such other person or entity is necessary if complete relief is to be afforded among those who are already parties to the arbitration, and
 - 16.4.2 Such other person or entity is substantially involved in a question of law or fact which is common to those who are already parties to the arbitration and which will arise in such proceedings, and
 - 16.4.3 The written consent of the other person or entity sought to be included and of OWNER and CONTRACTOR has been obtained for such inclusion, which consent shall make specific reference to this paragraph; but no such consent shall constitute consent to arbitration of any dispute not specifically described in such consent or to arbitration with any party not specifically identified in such consent.
- 16.5 Notwithstanding paragraph 16.4 if a claim, dispute or other matter in question between OWNER and CONTRACTOR involves the Work of a Subcontractor, either OWNER or CONTRACTOR may join such Subcontractor as a party to the arbitration between OWNER and CONTRACTOR hereunder. CONTRACTOR shall include in all subcontracts required by paragraph 6.11 a specific provision whereby the Subcontractor consents to being joined in an arbitration between OWNER and CONTRACTOR involving the Work of such Subcontractor. Nothing in this paragraph 16.5 nor in the provision of such subcontract consenting to joinder shall create any claim, right or cause of action in favor of Subcontractor and against OWNER, ENGINEER or ENGINEER's Consultants that does not otherwise exist.
- 16.6 The award rendered by the arbitrators will be final, judgment may be entered upon it in any court having jurisdiction thereof, and it will not be subject to modification or appeal.
- 16.7 OWNER and CONTRACTOR agree that they shall first submit any and all unsettled claims, counterclaims, disputes and other matters in question between them arising out of or relating to the Contract Documents or the reach thereof ("disputes"), to mediation by The American Arbitration Association under the Construction Industry Mediation Rules of the American

Arbitration Association prior to either of them initiating against the other a demand for arbitration pursuant to paragraphs 16.1 through 16.6, unless delay in initiating arbitration would irrevocable prejudice one of the parties. The respective thirty and ten day time limits within which to files a demand for arbitration as provided in paragraphs 16.2 and 16.3 above shall be suspended with respect to a dispute submitted to mediation within those same applicable time limits and shall remain suspended until ten days after the termination of the mediation. The mediator of any dispute submitted to mediation under this Agreement shall not serve as arbitrator of such dispute unless otherwise agreed.

© 1990 National Society of Professional Engineers 1420 King Street, Alexandria, VA 22314

American Consulting Engineers Council 1015 15th Street, N.W., Washington, DC 20005

American Society of Civil Engineers 345 East 47th Street, New York, NY 10017

Construction Specifications Institute 601 Madison St., Alexandria, VA 22314

SUPPLEMENTARY CONDITIONS

SECTION	DESCRIPTION	<u>PAGE</u>
SC-1	Definitions	00800-01
SC-2.2	Copies of Documents	00800-01
SC-2.3	Commencement of Contract:	
	Notice to Proceed	00800-01
SC-2.7	Exchange of Insurance Data	00800-02
SC-5.4	Contractor's Liability Insurance	00800-02
SC-5.5	Owner's & Engineer's Liability Insurance	00800-03
SC-5.6 SC-5.7	Property Insurance	00800-03 00800-03
SC-5.7 SC-5.8	Boiler, Machinery and Other Property Insurance Insurance Cancellation Provisions	00800-03
SC-5.0	Other Special Insurance	00800-04
SC-6	Concerning Subcontractors, Suppliers and Others	00800-04
SC-6.13	Permits	00800-04
SC-6.14	Laws and Regulations	00800-04
SC-7.4	Construction Coordinator	00800-04
SC-8.2	Owner's Responsibilities	00800-05
SC-9.3	Project Representation	00800-05
SC-11.4	Cost of Work	00800-05
SC-11.6	Contractor's Fee	00800-06
SC-13.4	Tests and Inspections	00800-06
SC-14.2.1	Payment for Stored Materials	00800-06
SC-14.4	Review of Application for Progress Payment	00800-07
SC-14.8	Substantial Completion	00800-07
SC-14.11	Final Inspection	00800-08
SC-15	Termination	00800-08
SC-18 SC-21	Price Breakdown	00800-08
SC-21 SC-22	Overtime Payment for Engineering and Inspection Mobilization Requirements	00800-08 00800-09
30-22	MODILIZATION REQUIREMENTS	00000-09

These Supplementary Conditions Amend or Supplement the Standard General Conditions of the Construction Contract (No. 1910-8, 1990 Edition) and other provisions of the Contract Documents as indicated below. All provisions which are not so amended or supplemented remain in full force and effect.

SC-1 DEFINITIONS

The terms used in these Supplementary Conditions which are defined in the Standard General Conditions of the Construction Contract (No. 1910-8, 1990 Edition) have the meanings assigned to them in the General Conditions, with the following exception. The term Contract Documents shall also include the Invitation to Bid and the Instructions to Bidders.

SC-2.2 COPIES OF DOCUMENTS

The OWNER shall furnish to the CONTRACTOR the number of sets of Contract Documents as stipulated in the "Instruction to Bidders".

SC-2.3 COMMENCEMENT OF CONTRACT TIMES: NOTICE TO PROCEED

Delete the last sentence of paragraph 2.3 of the General Conditions in its entirety and insert the following in its place:

The Contract time will commence to run on one of the following dates:

2.3.1 The day stipulated in the "Notice to Proceed".

2.3.2 If no "Notice to Proceed" is given, the thirtieth (30th) day after the "Effective Date of the Agreement".

SC-2.7 EXCHANGE OF INSURANCE DATA

Delete Paragraph 2.7 of the General Conditions in its entirety and insert the following in its place:

2.7 As an attachment to the Agreement, the successful BIDDER shall deliver to the OWNER all certificates and other evidence of insurance that are required in the General Conditions as modified by the Supplementary Conditions. Contractor shall provide the Engineer certificates to evidence that all required insurance is obtained and maintained throughout the Contract period.

SC-5.4 CONTRACTOR'S LIABILITY INSURANCE

The limits of liability for the insurances required by paragraph 5.4 of the General Conditions shall provide coverage for not less than the following amounts or greater where required by Law or Regulations.

A. **Worker's Compensation:** Insurance shall be provided for all employees engaged in the Work who may come within the protection of the Workers' Compensation law, and where applicable, employer's General Liability Insurance for employees not so protected and shall require all sub-contractors to provide corresponding insurance. The Contractor shall indemnify the Owner and the Engineer against all liabilities, costs and expenses due to accidents or other occurrences covered by the Workers' Compensation law.

Under Paragraphs 5.4.1 of the General Conditions, the limits shall be not less than:

1. State of Ohio: Statutory

2. Employer's Liability: \$100,000.00 Each Accident

\$500,000.00 Disease Policy Limit \$100,000.00 Disease Each Employee

B. Comprehensive General Liability: Insurance shall be provided to cover all damages arising out of bodily injuries, including accidental death to one person and for all damages arising out of bodily injuries, including accidental death, to two or more persons in any one occurrence. Insurance shall protect against all property damage arising out of damages to or destruction of property. Coverage shall include collapse or damage to any structure, building or its contents, public or private utility, or pavement during construction and for two (2) years thereafter. Whenever work is to be done by blasting, coverage shall also include all damage of any kind whatsoever that may result from the blasting operation. Insurance shall insure Contractor and all sub-contractors.

Under Paragraphs 5.4.2 through 5.4.5 of the General Conditions:

1. Bodily Injury:

\$1,000,000.00 Each Occurrence

\$1,000,000.00 Annual Aggregate, Products and Completed Operations

2. Property Damages:

\$1,000,000.00 Each Occurrence \$1,000,000.00 Annual Aggregate

- 3. Property Damage liability insurance shall provide Explosion, Collapse and Underground coverages.
- 4. Personal Injury, with employment exclusion deleted

\$1,000,000.00 Annual Aggregate

C. Comprehensive Automobile Liability: insurance shall be provided to cover liability arising from the use and operation of motor vehicles in connection with the performance of the Contract (as customarily defined in liability insurance policies), whether they be owned, hired, or non-owned by the Contractor.

Under Paragraph 5.4.6 of the General Conditions:

1. Bodily Injury:

\$1,000,000.00 Each Person \$1,000,000.00 Each Accident

2. Property Damages:

\$1,000,000.00 Each Occurrence

SC-5.5 OWNER'S & ENGINEER'S PROTECTIVE LIABILITY INSURANCE

Delete Paragraph 5.5 of the General Conditions in its entirety and insert the following in its place:

5.5.1 The CONTRACTOR shall purchase and maintain additional liability insurance coverage for OWNER and ENGINEER. Contractor's general liability carrier shall issue a separate Protective Liability Policy covering OWNER, ENGINEER and Engineer's Consultants with the following minimum coverages:

1. Bodily Injury:

\$1,000,000.00 Each Occurrence

2. Property Damages:

\$1,000,000.00 Each Occurrence \$1,000,000.00 Annual Aggregate

5.5.2 Additional coverage pertaining to paragraphs 5.1 through 5.5 shall be provided by the contractor in the form of blanket protection consisting of \$1,000,000.00 umbrella compensation with general liability providing excess coverage over the limits set forth in said paragraphs.

SC-5.6 PROPERTY INSURANCE

Delete Paragraph 5.6 of the General Conditions in its entirety and insert the following in its place:

5.6 The CONTRACTOR shall purchase and maintain property insurance upon the Work at the site to the full insurable value thereof subject to such deductible amounts as may be required by laws and regulations. This insurance shall include the interests of OWNER, CONTRACTOR and Subcontractors in the Work, shall insure against the perils of the fire and extended coverage, shall include "all risk" insurance for physical loss and damage including theft, vandalism and malicious mischief, collapse and water damage, and such other perils as may be provided in these Supplementary Conditions, and shall include damages, losses and expenses arising out of or resulting from any insured loss or incurred in the repair or replacement of any insured property (including fees and charges of engineers, architects, attorneys and other professionals). Such fees will be subject to a deductible amount of \$1,000.00. If not covered under the "all risk" insurance or otherwise provided in these Supplementary Conditions, CONTRACTOR shall purchase and maintain similar property insurance on portions of the Work stored on and off the site or in transit when such portions of the Work are to be included in an Application for Payment. The policies of insurance required to be purchased and maintained by CONTRACTOR in accordance with Paragraphs 5.6 shall contain a provision that the coverage afforded will not be canceled or materially changed until at least thirty days' prior written notice has been given to OWNER.

SC-5.7 BOILER, MACHINERY AND OTHER INSURANCE

Delete Paragraph 5.7 of the General Conditions in its entirety and insert the following in its place:

5.7 The CONTRACTOR shall purchase and maintain such boiler and machinery insurance or additional property insurance as may be required by the Supplementary Conditions or Laws and Regulations

which will include interests of OWNER, CONTRACTOR, Subcontractor, ENGINEER and Engineer's Consultants in the Work, all of whom shall be listed as insured or additional insured parties.

SC-5.8 INSURANCE CANCELLATION PROVISIONS

Delete Paragraph 5.8 of the General Conditions in its entirety and insert the following in its place:

5.8 All the policies of insurance (or the certificates or other evidence thereof) required to be purchased and maintained by CONTRACTOR in accordance with Paragraph 5.6 will contain a provision or endorsement that the coverage afforded will not be canceled or materially changed or renewal refused until at least thirty days prior written notice has been given to OWNER by certified mail and will contain waiver provisions in accordance with Paragraph 5.11.2.

SC-5.10 OTHER SPECIAL INSURANCE

Delete Paragraph 5.10 of the General Conditions in its entirety and add the following:

Railroad Protective Liability Insurance shall be provided when the Work is on railroad right-of-way to protect the railroad company against bodily injury, death, and/or property damage. Limits shall not be less than that required by the railroad company and in no case less than the following:

Bodily Injury

\$2,000,000 per occurrence

\$6,000,000 aggregate per annum

SC-6 CONCERNING SUBCONTRACTORS, SUPPLIERS AND OTHERS

Add the following language at the end of the last sentence of paragraph 6.9.1 of the General Conditions: OWNER or ENGINEER may furnish to any such Subcontractor, Supplier or other person or organization, to the extent practicable, evidence of amounts paid to CONTRACTOR in accordance with CONTRACTOR'S Applications for Payment.

Add the following language at the end of the last sentence of paragraph 6.11 of the General Conditions:

In advance of the Notice of Award, the apparent Successful Bidder, and any other Bidder(s) so requested, will, within seven days after the day of the Bid opening, submit to the OWNER a list of all Subcontractors and other persons and organizations (including those who are to furnish the principal items of material and equipment) proposed for those portions of the Work as to which such identification is so required. Such list shall be accompanied by an experience statement with pertinent information as to similar projects and other evidence of qualification for each such Subcontractor, persons and organization if requested by OWNER. If OWNER or ENGINEER after due investigation has reasonable objection to any proposed Subcontractor, other person or organization, either may, before giving the Notice of Award, request the apparent Successful Bidder to submit an acceptable substitute without an increase in Bid price. If the apparent Successful Bidder declines to make any such substitution, the contract shall not be awarded to such Bidder, but declining to make any such substitution will not constitute grounds for sacrificing the Bid Security. Any Subcontractor, other persons or organization so listed and to whom OWNER or ENGINEER does not make written objection prior to the giving of the Notice of Award will be deemed acceptable to OWNER and ENGINEER.

SC-6.13 PERMITS

Delete Paragraph 6.13 of the General Conditions in its entirety and insert the following in its place:

6.13 The OWNER will procure and pay for all permits (excluding inspection fees) which may be required by the Ohio Department of Transportation. CONTRACTOR shall obtain and pay for all other construction permits and licenses. OWNER shall assist CONTRACTOR, when necessary, in obtaining such permits and licenses. CONTRACTOR shall pay all governmental charges and inspection fees necessary for the prosecution of the Work, which are applicable at the time of opening of Bids. CONTRACTOR shall pay all charges of utility service companies for connections to the Work

and for all charges of such companies for capital costs related thereto.

SC-6.14 LAWS AND REGULATIONS

Regulations regarding additional applicable laws and regulations required under this contract are shown in other sections of these specifications.

SC-7.4 CONSTRUCTION COORDINATOR

The GENERAL CONSTRUCTION CONTRACTOR shall be referred to and defined as the CONSTRUCTION COORDINATOR.

Duties of the CONSTRUCTION COORDINATOR include the following:

- 1. Safety precautions and procedures at the site.
- 2. See that permits are obtained.
- 3. Monitoring compliance with Laws and Regulations.
- 4. Keeping the site clean during construction.
- Use of temporary construction facilities.
- 6. Scheduling purchase and delivery times.
- 7. Scheduling and coordinating the work of the Prime Contractors.
- 8. Inspect materials and equipment as received for damage.
- Inspect installed material and equipment for mechanical, electrical, piping and instrument connections, for correct rotation and lubrication and readiness for delivery to OWNER'S operating personnel.

SC-8.2 OWNER'S RESPONSIBILITIES

Delete Paragraph 8.2 of the General Conditions in its entirety and insert the following in its place:

8.2 In the case of termination of the employment of ENGINEER, OWNER shall appoint an engineer whose status under the Contract Documents shall be that of the former ENGINEER.

SC-9.3 PROJECT REPRESENTATION

The duties, responsibilities and limitations of authority of the Resident Project Representative and assistants as described in paragraph 9.3 of the General Conditions are appended and hereby made a part of these Supplementary Conditions as Appendix A.

SC-11.4 COST OF WORK & 11.6

Delete paragraphs 11.4.1, 11.4.5.9, 11.6.2.1, 11.6.2.2, 11.6 and 11.6.2.4 of the GENERAL CONDITIONS in their entirety and insert the following in its place

11.4.1 Payroll costs for employees in the direct employment of CONTRACTOR in the performance of the Work under schedules of job classifications agreed upon by OWNER and CONTRACTOR. Payroll costs for employees not employed full time on the Work shall be apportioned on the basis of their time spent on the Work. Payroll costs shall include, but not be limited to, salaries and wages plus the cost of fringe benefits which shall include social security contributions, unemployment, excise and payroll taxes, workers' or workmen's compensation, health and welfare pension benefits, sick leave, vacation and holiday pay applicable thereto. Such employees shall include superintendents and foremen at the site. The expenses of performing Work after regular working hours, on Saturday, Sunday or legal holidays, shall be included in the above to the extent authorized by the

OWNER.

The rate of wage and labor for each employee classification is to be submitted to the ENGINEER prior to beginning work. The rate of wage and labor shall be detailed to show the base hourly rate plus the fringe benefits as herein defined for payroll costs. The defined rate of wage and

Labor cost for each employee classification shall be used for all CHANGE ORDERS not covered under paragraph 11.3.1.

The rate of wage shall be the current rate of wage as determined by the State prevailing wage office.

11.4.5.9 Cost of premiums for additional BONDS and INSURANCES required because of changes in work shall not be included in CHANGE ORDER costs but shall be reevaluated and if required adjusted accordingly upon issuance of the certificate of substantial completion by the ENGINEER. Premiums directly relating to property insurance coverage, in accordance with paragraph 5.9, shall be evaluated and adjusted as determined by the ENGINEER for each change order.

SC-11.6 CONTRACTOR'S FEE

Delete Paragraph 11.6 in the General Conditions in its entirety and insert the following in its place:

- 11.6 The CONTRACTOR'S fee allowed to CONTRACTOR for overhead and profit shall be determined as follows:
- 11.6.1 A fee based on the following percentages of the various portions of the cost of the work:
- 11.6.1.1 For costs incurred under paragraphs 11.4.1 and 11.4.2, the CONTRACTOR'S fee shall be the percentage negotiated by the OWNER and CONTRACTOR and limited to a maximum of three and one-quarter percent (3-1/4%) profit and three and one-quarter percent (3-1/4%) for overhead and included in the Contract Agreement Form under overhead and profit percentage for Labor and Material
- 11.6.1.2 For costs incurred under paragraph 11.4.3, the CONTRACTOR'S fee shall be the percentage negotiated by the OWNER and CONTRACTOR and limited to a maximum of five percent (5%) of the Subcontractor's cost of work and included in the Contract Agreement Form under overhead and profit percentage for Subcontractors.
- 11.6.1.3 No fee shall be payable on the basis of costs itemized under paragraphs 11.4.1 and 11.4.5.9.
- 11.6.1.4 The amount of credit to be allowed by CONTRACTOR to OWNER for any such change which results in a net decrease in cost will be the amount of the actual net decrease plus a decrease in the CONTRACTOR'S fee of the percentage negotiated by the OWNER and CONTRACTOR and included in the Contract Agreement Form.
- 11.6.1.5 When both additions and credits are involved in any one change; the adjustment in CONTRACTOR'S fee shall be completed on the basis of the net change in accordance with paragraphs 11.6.1.1 through 11.6.1.4 inclusive.

SC-13.4 TESTS AND INSPECTIONS

Delete the last sentence of Paragraph 13.4 of the General Conditions in its entirety and insert the following in its place:

The cost of all other inspections, tests and approvals required by the Contract Documents shall be paid by CONTRACTOR (unless otherwise specified).

SC-14.2.1 PAYMENT FOR STORED MATERIALS

14.2.1.1 Subsequent to the inclusion of a payment for delivered materials in a progress payment, CONTRACTOR shall submit to the ENGINEER no later than the next payment submission, a partial waiver of liens from each and every supplier for whom delivered materials were paid. If no

such waiver is submitted prior to or along with the next payment, the ENGINEER may automatically deduct the amount of delivered materials paid commensurate with that particular item. There shall be no variance to this policy and unless the waiver is in hand, the money shall be deducted.

- 14.2.1.2 No payment for delivered materials shall be made for any items that are scheduled to be incorporated in the work within the next 30 days.
- 14.2.1.3 Delivered materials will not be paid in any given month for a total amount less than \$5,000.00.
- 14.2.1.4 Payment for delivered materials for such items as pipe backfill and roadway sub-base will not be routinely considered.
- 14.2.2 In case the CONTRACTOR fails to comply with the terms of these specifications or fails to comply with the orders or directions of the ENGINEER herein provided for, the OWNER reserves the right, and the CONTRACTOR hereby assents to the same, to withhold the payment of any estimate that may otherwise be due, until the said terms, orders or directions are complied with to the satisfaction of the ENGINEER.
- 14.2.3 Payment shall be made in accordance with the provisions of the Ohio Revised Code as follows:
- 14.2.3.1 Acceptable materials delivered to the site but not incorporated in the work will be paid for at ninety percent (90%) of the invoice value of same. Until the job is fifty percent (50%) completed, the contractor will be paid ninety percent (90%) of the estimated value of labor and material completed in estimated form. This ten percent (10%) retention of the first fifty percent (50%) of the job will be held by the Owner until 30 days after completion. After the job is fifty percent (50%) completed, material incorporated in the work and labor will be paid for at one-hundred percent (100%) of the estimated value of same as bid.
- 14.2.3.2 When the work is completed to the satisfaction of the Owner, the Contractor shall be paid an amount which will bring the total payments to him up to ninety-five percent (95%) of the contract price.
- 14.2.3.3 Estimates and payments shall be made about the twentieth day of each month unless, as provided by the Act, "When the rate of work and amounts involved are so large that it is deemed advisable by the Owner or Contractor, estimates and payments shall be made twice each month".
- 14.2.3.4 The Act makes reference to payments of estimates "Unless the Contractor does not prosecute the work with diligence and with the force specified or intended in the contract".
- 14.2.3.5 Upon approval of the Engineer, the five percent (5%) retainer may be reduced commensurate with partial acceptance of facilities completed and placed in operation.
- 14.2.3.6 In case the Contractor fails to comply with the terms of these specifications or fails to comply with the orders or directions of the Engineer herein provided for, the Owner reserves the right, and the Contractor hereby assents to the same, to withhold the payment of any estimate that may otherwise be due, until the said terms, orders or directions are compiled with and to the satisfaction of the Engineer.

SC-14.4 REVIEW OF APPLICATION FOR PROGRESS PAYMENT

Delete the last sentence of Paragraph 14.4 of the General Conditions in its entirety and insert the following in its place:

Thirty (30) days after presentation of Application for Payment with ENGINEER'S recommendation, the amount recommended will (subject to the provisions of the last sentence of paragraph 14.7) become due and when due will be paid by OWNER to CONTRACTOR.

SC-14.8 SUBSTANTIAL COMPLETION

14.8.1 The ENGINEER will conduct one (1) inspection for the Substantial Completion Certificate for each contract when requested to by the CONTRACTOR if the ENGINEER determines that certification can

not be issued the CONTRACTOR will be assessed for each additional inspection.

SC-14.11 FINAL INSPECTION

14.11.1The ENGINEER will conduct one (1) inspection for the final payment application review when requested to by the CONTRACTOR. If the ENGINEER determines that the contract is not complete in accordance with the approved contract documents the CONTRACTOR will be assessed for each addition inspection.

SC-15 TERMINATION

Amend the first sentence of Paragraph 15.2.9 of the General Conditions by striking out the words "seven days" and replacing with the words "ten days". As so amended Paragraph 15.2.9 remains in effect.

Amend the first sentence of Section 15.4 of the General Conditions by striking out the words "seven days" and replacing with the words "ten days". As so amended Paragraph 15.4 remains in effect.

Delete the first sentence of Section 15.5 of the General Conditions in its entirety and insert the following it its place:

If, through no act or fault of CONTRACTOR, the Work is suspended for a period of more than ninety days by OWNER or under an order of court or other public authority, or ENGINEER fails to act on any Application for Payment within forty-five days after it is submitted, or OWNER fails for forty-five days to pay CONTRACTOR any sum finally determined to be due, then CONTRACTOR may, upon ten days' written notice to OWNER and ENGINEER, terminate the Agreement and recover from OWNER payment for all Work executed and any expense sustained plus reasonable termination expenses.

SC-18 PRICE BREAKDOWN

Add the following paragraph under a new Article 18 entitled Price Breakdown to the General Conditions:

18.1 The CONTRACTOR shall furnish a price breakdown for the Contract itemized as required by the ENGINEER. Unless otherwise directed, the breakdown shall be in sufficient detail to permit an analysis of all material, labor, equipment, sub-contract and overhead costs as well as profit for each item in the contract and shall cover supported by similar price breakdowns.

SC-21 OVERTIME PAYMENT FOR ENGINEERING AND INSPECTION

Add the following paragraph under a new Article 21 entitled <u>Overtime Payment for Engineering and Inspection</u> to the General Conditions:

21.1 The OWNER shall charge to CONTRACTOR and may deduct from the periodical and final payment for the work all engineering and inspection expenses incurred by OWNER as a result of any overtime work. Charges for various personnel for any such overtime during the regular specified construction period beyond the regular 8 hour day for any time worked on Saturday, Sunday or any legal holiday will be as shown in the following Schedule:

Personnel Class	Charge/Hour
Officer	\$200.00
Sr. Engineer	\$110.00
Engineer II	\$100.00
Technician	\$ 90.00
Draftsman I	\$ 80.00
Draftsman II	\$ 85.00
Construction Manager	\$ 90.00
Construction Engineer	\$ 80.00
Construction Inspector I	\$ 80.00
Construction Inspector II	\$ 90.00
2 Person Survey Crew	\$150.00
3 Person Survey Crew	\$225.00

SC-22 MOBILIZATION REQUIREMENTS

Description

This work shall consist of the performance of construction preparatory operations, including the movement of personnel and equipment to the project site, placement of project identification signs, payment of Department of Highways Inspection Fees and cost of Railroad Protective Liability Insurance as applicable, the cost of providing a field office for the resident observer, if required, and for the establishment of the CONTRACTOR'S offices, buildings and other facilities necessary to begin work on a substantial phase of the contract.

Basis of Payment

Total Original Contract Amount, Including Mobilization		Total Limits for Partial Payments		
More Than	To & Including			
\$ 0	\$ 100,000	10 percent of total contract amount		
\$ 100,000	\$ 500,000	\$10,000 plus 3 percent of total contract over \$100,000		
\$ 500,000	\$ 1,500,000	\$22,000 plus 2 percent of total contract over \$500,000		
\$1,500,000	More	\$42,500 plus 1 percent of total contract over \$1,500,000		

Partial payments shall be as follows:

- (1) One-third (1/3) of the amount established above as the total limit for partial payment, or one-third (1/3) of the amount BID for mobilization, whichever is less, will be released to the CONTRACTOR as the first estimate, payable not less than 15 days after the start of work at the project site.
- (2) The second one-third (1/3) of the amount established above as the total limit for partial payment, or one-third (1/3) of the amount BID for mobilization, whichever is less, shall be released with the estimate payable 30 days after the first estimate.
- (3) The final one (1/3) of the amount established above as the total limit for partial payment, or one-third (1/3) of the amount BID for mobilization, whichever is less, shall be released with the estimate payable 30 days later than the estimate in which the second one-third (1/3) has been paid.

Upon completion of all work on the project, payment of any amount BID for mobilization in excess of the total limit for partial payment will be released.

Nothing herein shall be construed to limit or preclude partial payments otherwise provided for by the contract.

No deduction will be made, nor will any increase be made, in the lump sum mobilization item amount regardless of decreases or increases in the final total contract amount or for any other cause.

END OF SECTION

THIS PAGE INTENTIONALLY LEFT BLANK

DUTIES, RESPONSIBILITIES, & LIMITS OF AUTHORITY

DUTIES, RESPONSIBILITIES AND LIMITATIONS OF AUTHORITY OF RESIDENT PROJECT REPRESENTATIVE (SC-9.3)

A. GENERAL

Resident Project Representative is ENGINEER's Agent, will act as directed by and under the supervision of ENGINEER, and will confer with ENGINEER regarding his actions. Resident Project Representative's dealings in matters pertaining to the on-site Work shall in general be only with ENGINEER and CONTRACTOR. Written communication with OWNER will be only through or as directed by ENGINEER.

B. DUTIES AND RESPONSIBILITIES

Resident Project Representative will:

1. <u>Schedules</u>: Review the progress schedule, schedule of Shop Drawing submissions and schedule of values prepared by CONTRACTOR and consult with ENGINEER concerning their acceptability.

2. Liaison:

- a. Serve as ENGINEER's liaison with CONTRACTOR, working principally through CONTRACTOR's superintendent and assist him in understanding the intent of the Contract Documents. Assist ENGINEER in serving as OWNER's liaison with CONTRACTOR when CONTRACTOR's operations affect OWNER's onsite operations.
- b. As requested by ENGINEER, assist in obtaining from OWNER additional details or information, when required at the job site for proper execution of the Work.

4. Shop Drawings and Samples:

- a. Receive and record date of receipt of Shop Drawings and samples, receive samples which are furnished at the site by CONTRACTOR, and notify ENGINEER of their availability for examination.
- b. Advise ENGINEER and CONTRACTOR or its superintendent immediately of the commencement of any Work requiring a Shop Drawing or sample submission if the submission has not been approved by ENGINEER.

5. Review of Work, Rejection of Defective Work, Inspections and Tests:

- a. Conduct on-site observations of the Work in progress to assist ENGINEER in determining if the Work is
 proceeding in accordance with the Contract Documents and that completed Work will conform to the
 Contract Documents.
- b. Report to ENGINEER whenever he believes that any Work is unsatisfactory, faulty or defective or does not conform to the Contract Documents, or does not meet the requirements of any inspections, tests or approval required to be made or has been damaged prior to final payment; and advise ENGINEER when he believes Work should be corrected or rejected or should be uncovered for observation, or requires special testing, inspection or approval.
- c. Verify that tests, equipment and systems startups and operating and maintenance instructions are conducted as required by the Contract Documents and in presence of the required personnel, and that CONTRACTOR maintains adequate records thereof; observe, record and report to ENGINEER appropriate details relative to the test procedures and startups.
- d. Accompany visiting inspectors representing public or other agencies having jurisdiction over the Project, record the outcome of these inspections and report to ENGINEER.
- 6. <u>Interpretation of Contract Documents</u>" Transmit to CONTRACTOR ENGINEER's clarifications and interpretations of the Contract Documents.
- 7. <u>Modifications</u>" Consider and evaluate CONTRACTOR's suggestions for modifications in Drawings or Specifications and report them with recommendations to ENGINEER.

8. Records:

- a. Maintain at the job site orderly files for correspondence, reports of job conferences, Shop Drawings and samples submissions, reproductions of original Contract Documents including all addenda, change orders, field orders, additional Drawings issued subsequent to the execution of the Contract, ENGINEER's clarifications and interpretations of the Contract Documents, progress reports, and other Project related documents.
- b. Keep a diary or log book recording hours on the job site, weather conditions, data relative to questions of extras or deductions, list of visiting officials and representatives of manufacturers, fabricators, suppliers and distributors, daily activities, decisions, observations in general and specific observations in more detail as in the case of observing test procedures. Send copies to ENGINEER.
- Record names, addresses and telephone numbers of all CONTRACTORS, subcontractors and major suppliers of materials and equipment.

9. Reports:

- a. Furnish ENGINEER periodic reports as required of progress of the Work and Contractor's compliance with the approved progress schedule and schedule of Shop Drawing submissions.
- Consult with ENGINEER in advance of scheduled major tests, inspections or start of important phases of the work.
- c. Report immediately to ENGINEER upon the occurrence of any accident.
- 10. <u>Payment Requisitions</u>: Review applications for payment with CONTRACTOR for compliance with the established procedure for their submission and forward them with recommendations to ENGINEER, noting particularly their relation to the schedule of values, Work completed and materials and equipment delivered at the site but not incorporated in the Work.
- 11. Certificates, Maintenance and Operation Manuals: During the course of the Work, verify that certificates, maintenance and operation manuals and other data required to be assembled and furnished by CONTRACTOR are applicable to the items actually installed; and deliver this material to ENGINEER for his review and forwarding to OWNER prior to final acceptance of the Work.

12. Completion:

- a. Before ENGINEER issues a Certificate of Substantial Completion, submit to CONTRACTOR a list of observed items requiring completion or correction.
- b. Conduct final inspection in the company of ENGINEER, OWNER and CONTRACTOR and prepare a final list of items to be completed or corrected.
- c. Verify that all items on final list have been completed or corrected and make recommendations to ENGINEER concerning acceptance.

C. LIMITATIONS OF AUTHORITY

Except upon written instructions of ENGINEER, Resident Project Representative:

- Shall not authorize any deviation from the Contract Documents or approve any substitute materials or equipment.
- Shall not exceed limitations on ENGINEER's authority as set forth in the Contract Documents.
- Shall not undertake any of the responsibilities of CONTRACTOR, subcontractors or CONTRACTOR's superintendent, or expedite the Work.
- Shall not advise on or issue directions relative to any aspect of the means, methods, techniques, sequences or
 procedures of construction unless such is specifically called for in the Contract Documents.
- Shall not advise on or issue directions as to safety precautions and programs in connection with the Work.
- Shall not authorize OWNER to occupy the Project in whole or in part.
- Shall not participate in specialized field or laboratory tests.

SECTION 00820 WAGE DETERMINATION SCHEDULE

County	Classification	Effective	Posted	Union
COLUMBIANA	Asbestos Worker	<u>8/7/2013</u>	<u>8/7/2013</u>	Asbestos Local 207 OH
COLUMBIANA	Asbestos Worker	2/13/2013	2/13/2013	Asbestos Local 84 Heat & Frost Insulators
COLUMBIANA	Asbestos Worker	7/1/2013	2/13/2013	Asbestos Local 84 Heat & Frost Insulators
COLUMBIANA	Boilermaker	3/22/2012	3/22/2012	Boilermaker Local 154
COLUMBIANA	Bricklayer	<u>5/2/2012</u>	5/2/2012	Bricklayer Local 6 Tile Setters & Finishers
COLUMBIANA	Bricklayer	7/24/2013	7/24/2013	Bricklayer Local 8 Tile Finisher
COLUMBIANA	Bricklayer	7/24/2013	7/24/2013	Bricklayer Local 8 Zone 2 Tile Setters & Finishers
COLUMBIANA	Carpenter	1/1/2007	11/21/2005	Carpenter Local 2235 Diver
COLUMBIANA	Carpenter	6/17/2010	6/17/2010	Carpenter Local 509 NE District Interior Systems
COLUMBIANA	Carpenter	9/26/2012	9/26/2012	Carpenter Millwright Local 1871 NE District L
COLUMBIANA	Carpenter	10/27/2010	10/27/2010	Carpenter NE District Industrial Dock & Door
COLUMBIANA	Carpenter	9/26/2012	9/26/2012	Carpenter NE District Insulation F
COLUMBIANA	Carpenter	4/18/2011	4/18/2011	Carpenter Pile Driver Local 2235 Building & HevHwy
COLUMBIANA	Carpenter	7/28/2010	7/28/2010	Carpenter Statewide Office Systems
COLUMBIANA	Carpenter	9/26/2012	9/26/2012	Carpenter & Floorlayer NE District F
COLUMBIANA	<u>Bricklayer</u>	6/1/2013	5/29/2013	Cement Mason Bricklayer Local 97 HevHwy A
COLUMBIANA	<u>Bricklayer</u>	<u>6/1/2013</u>	5/29/2013	Cement Mason Bricklayer Local 97 HevHwy B
COLUMBIANA	Cement Mason	7/24/2013	7/24/2013	Cement Mason Local 132 HvyHwy District II (A)
COLUMBIANA	Cement Mason	7/24/2013	7/24/2013	Cement Mason Local 132 HvyHwy District II (B)
COLUMBIANA	Cement	6/12/2013	6/12/2013	Cement Mason Local 179
COLUMBIANA	Lineman	1/16/2013	<u>1/16/2013</u>	Electrical Local 71 High Tension Pipe Type Cable
COLUMBIANA	Lineman	1/16/2013	<u>1/16/2013</u>	Electrical Local 71 Outside Mahoning Valley
COLUMBIANA	Lineman	1/16/2013	1/16/2013	Electrical Local 71 Outside Utility Power
COLUMBIANA	Elevator	4/4/2012	4/4/2012	Elevator Local 45
COLUMBIANA	Glazier	6/5/2013	6/5/2013	Glazier Local 847
COLUMBIANA	Laborer Group 1	<u>5/8/2013</u>	<u>5/8/2013</u>	Labor HevHwy 3
COLUMBIANA	Laborer	<u>7/3/2013</u>	7/3/2013	Labor Local 809 Building
COLUMBIANA	Operating Engineer	6/5/2013	6/5/2013	Operating Engineers Local 66 Building & HevHwy
COLUMBIANA	Operating Engineer	6/5/2013	<u>6/5/2013</u>	Operating Engineers Local 66 Building & HevHwy Levels A & B Asbestos Abatement & Hazardous Waste
COLUMBIANA	Operating Engineer	6/5/2013	<u>6/5/2013</u>	Operating Engineers Local 66 Building & HevHwy Levels C & D Asbestos Abatement & Hazardous Waste
COLUMBIANA	<u>Painter</u>	6/12/2012	6/6/2012	Painter Local 476
COLUMBIANA	Drywall Finisher	6/12/2012	6/6/2012	Painter Local 476
COLUMBIANA	<u>Painter</u>	<u>1/3/2006</u>	<u>1/3/2006</u>	Painter Local 639 (Cleveland Area) Sign
COLUMBIANA	Plasterers	6/12/2013	6/12/2013	Plasterer Local 179
COLUMBIANA	<u>Plasterers</u>	6/12/2013	6/12/2013	Plasterer Local 179 Light Commercial EIFS
COLUMBIANA	Roofer	6/12/2013	6/12/2013	Roofer Local 71
COLUMBIANA	Sheet Metal Worker	<u>6/5/2013</u>	6/5/2013	Sheet Metal Local 33 (Youngstown)
COLUMBIANA	Sheet Metal Worker	9/24/2009	9/24/2009	Sheet Metal Local 33 (Youngstown) Decking
COLUMBIANA	Sprinkler Fitter	8/23/2013	8/23/2013	Sprinkler Fitter Local 669

County	Classification	Effective	Posted	Union
COLUMBIANA	Truck Driver	6/29/2011	6/29/2011	Truck Driver Bldg & HevHwy Class 1 Locals 20.40,92,92b,100,175,284,438,377,505,637,908,957
COLUMBIANA	Truck Driver	6/29/2011	6/29/2011	Truck Driver Bldg & HevHwy Class 2 Locals 20,40,92,92b,100,175,284,438,377,505,637,908,957
COLUMBIANA	Bricklayer	7/17/2013	7/17/2013	Bricklayer Local 10
COLUMBIANA	Bricklayer	7/17/2013	7/17/2013	Bricklayer Local 10 Industrial
COLUMBIANA	Bricklayer	7/17/2013	7/17/2013	Bricklayer Local 10 Refractory
COLUMBIANA	Bricklayer	7/17/2013	7/17/2013	Bricklayer Local 10 Tile Setter & Layer
COLUMBIANA	Bricklayer	5/1/2013	4/24/2013	Bricklayer Local 6
COLUMBIANA	Bricklayer	5/2/2012	5/2/2012	Bricklayer Local 6 Tile Setters & Finishers
COLUMBIANA	Bricklayer	7/24/2013	7/24/2013	Bricklayer Local 8
COLUMBIANA	Bricklayer	7/24/2013	7/24/2013	Bricklayer Local 8 Zone 1 Tile Worker
COLUMBIANA	<u>Bricklayer</u>	7/24/2013	7/24/2013	Bricklayer Local 8 Zone 2 Tile Setters & Finishers
COLUMBIANA	Electrical	10/31/2011	10/26/2011	Electrical Local 246 Inside
COLUMBIANA	Electrical	10/29/2012	10/26/2011	Electrical Local 246 Inside
COLUMBIANA	Electrical	10/28/2013	10/26/2011	Electrical Local 246 Inside
COLUMBIANA	Electrical	5/1/2013	<u>5/1/2013</u>	Electrical Local 246 Inside Lt Commercial Northern
COLUMBIANA	Electrical	10/31/2011	10/26/2011	Electrical Local 246 Inside Lt. Commercial
COLUMBIANA	Electrical	10/29/2012	10/26/2011	Electrical Local 246 Inside Lt. Commercial
COLUMBIANA	Electrical	10/28/2013	10/26/2011	Electrical Local 246 Inside Lt. Commercial
COLUMBIANA	Voice Data Video	10/31/2011	10/26/2011	Electrical Local 246 Voice Data Video
COLUMBIANA	Voice Data Video	10/28/2012	10/26/2011	Electrical Local 246 Voice Data Video
COLUMBIANA	Voice Data Video	10/29/2013	10/26/2011	Electrical Local 246 Voice Data Video
COLUMBIANA	Electrical	1/9/2013	<u>1/9/2013</u>	Electrical Local 540 Inside
COLUMBIANA	Electrical	5/1/2013	<u>5/1/2013</u>	Electrical Local 540 Inside Lt Commercial Northern
COLUMBIANA	Voice Data Video	1/9/2013	1/9/2013	Electrical Local 540 Voice Data Video
COLUMBIANA	Electrical	2/22/2012	2/22/2012	Electrical Local 64 Inside
COLUMBIANA	Electrical	11/26/2012	2/22/2012	Electrical Local 64 Inside
COLUMBIANA	Electrical	<u>5/1/2013</u>	<u>5/1/2013</u>	Electrical Local 64 Inside Lt Commercial Northern
<u>COLUMBIANA</u>	Voice Data Video	9/3/2012	10/27/2010	Electrical Local 64 Voice Data Video
COLUMBIANA	Voice Data Video	<u>8/26/2013</u>	<u>8/21/2013</u>	Electrical Local 64 Voice Data Video
COLUMBIANA	Voice Data Video	9/1/2014	<u>8/21/2013</u>	Electrical Local 64 Voice Data Video
COLUMBIANA	Voice Data Video	<u>8/31/2015</u>	<u>8/21/2013</u>	Electrical Local 64 Voice Data Video
COLUMBIANA	Ironworker	6/1/2012	5/23/2012	Ironworker Local 207
COLUMBIANA	<u>Ironworker</u>	<u>7/17/2013</u>	<u>7/17/2013</u>	Ironworker Local 207
COLUMBIANA	<u>Ironworker</u>	6/19/2013	6/19/2013	Ironworker Local 550
COLUMBIANA	Ironworker	<u>7/17/2013</u>	<u>7/17/2013</u>	Ironworker Local 550 Glass & Curtain Wall
COLUMBIANA	Plumber/Pipefitter-Down Hill Welder	7/31/2013	7/31/2013	Plumber Pipefitter Down Hill Welding Local 495
COLUMBIANA	Plumber/Pipefitter	6/5/2013	6/5/2013	Plumber Pipefitter Local 396
COLUMBIANA	Plumber Pipefitter	6/15/2011	6/15/2011	Plumber Pipefitter Local 396 WWTP
COLUMBIANA	Plumber/Pipefitter	6/1/2013	<u>5/22/2013</u>	Plumber Pipefitter Local 495 Commercial
COLUMBIANA	Plumber/Pipefitter	6/1/2013	5/22/2013	Plumber Pipefitter Local 495 Industrial
COLUMBIANA	Plumber/Pipefitter	6/1/2012	5/25/2012	Plumber Pipefitter Local 495 Light Commercial

THIS PAGE INTENTIONALLY LEFT BLANK

SECTION 00900

ADDENDA

- 1. All Addenda issued by the Owner/Engineer shall be inserted into this section.
- 2. If Addenda is issued, all prospective bidders are hereby notified that the Addenda forms a part of the Bidding and Contract documents and modifies the original bidding and contract documents issued. Acknowledge receipt of this addendum in the space provided in the bid proposal section of the specifications. Failure to do so may subject the bidder to disqualification.

THIS PAGE INTENTIONALLY LEFT BLANK

SECTION 00940

NON-DISCRIMINATION IN EMPLOYMENT

TO:	
(Name of union or organizat	tion of workers)
The undersigned currently hold contract(s) with Government of subcontractor(s) with a prime contractor	involving funds or credit of the U.S. r holding such contract(s).
Order No. 11246, Section 202, dated September 24, 19	contract(s) or subcontract(s) and in accordance with Executive 965, the undersigned is obliged not to discriminate against any, color, religion, sex, handicap, familial status, or national origin. les, but is not limited to, the following:
SOLICITATION FOR EMPLOYMENT, TRAINING	R OR DEMOTION, RECRUITMENT, ADVERTISING, OR DURING EMPLOYMENT, RATES OF PAY OR OTHER TRAINING INCLUDING APPRENTICESHIP, LAYOFF OR
This notice is furnished to you pursuant to the provisions No. 11246.	s of the above contract(s) or subcontract(s) and Executive Order
	(Contractor or Subcontractor)

END OF SECTION

THIS PAGE INTENTIONALLY LEFT BLANK

RESPONSIBILITY OF THE CONTRACTORS

- A copy of the wage determination must be posted by the contractor and maintained where it can be seen easily by all of the employees.
- 2. All employees working on the site must be paid at least once a week.
- 3. Rates of pay shall be at least the minimum shown on the wage determination for each classification.
- 4. Employees must be paid for overtime at 1-1/2 the regular rate for all time over 8 hours any day or over 40 hours in a week, whichever is the greater overtime.
- 5. Each employee must be paid the full amount earned less only those deductions approved, allowed, or required by Federal, State or Local statutes or ordinances.
- No classification of employee shall be employed on the project unless the classification appears on the wage determination.
- 7. Each week as work progresses, the contractor must submit to the Authority a copy of all weekly payrolls and required attachments stipulated therein.
- 8. All weekly payrolls shall contain or have attached the following:
 - (a) Name of each employee. Also show address when employee is first entered on payrolls and whenever his address changes thereafter.
 - (b) Classification of employees (same as shown on wage determination or provisional approval).
 - (c) Rate of pay not less than that shown on the wage determination.
 - (d) Hours worked each day and total for each week for each employee.
 - (e) All deductions made.
 - (f) Net amount paid employee.
 - (g) The following certification:

"I certify that the payroll is correct and complete, that the wage rates contained therein are not less than the applicable rates contained in the Wage Determination decision of the Secretary of Labor, and that the classification set forth for each laborer or mechanic conforms to the work he performs."

Signature
Title

	I		,dc	hereby state: I pay or
		f Signatory Party) the payment of the persons of	(Title)	
	Supervise	the payment of the persons to	(Contractor or Subcontractor)	ctor)
	on the	(Building or Work)	that during the payro	oll period commencing
	on the	day of	, 20, and ending on the day of	
	20, al have bee than pern Labor und	I persons employed on said p n or will be made either directl nissible deductions, as define	oroject have been paid the full weekly wages early or indirectly from the full weekly wages earned in Regulations, Part 3 (29 CFR Part 3) issued (48 Stat. 948, 63 Stat. 108, 72 Stat. 967)	arned, that no rebates d by any person, other ed by the Secretary of
9.	All prime contra herein specifie		determination and all labor standards provision in	n all subcontractors as
10.	Department of interviewed du the work by the	Housing and Urban Developring working hours by these re	cords available for inspection by authorized rement, and the Department of Labor, and will perpresentatives. Payroll records will be maintained ling a copy of the payroll of each subcontract	ermit employees to be ed during the course of
11.			ee accompanied by the following certificate exe ers at the site on the work in which the Feder	
	Principal Contra	actor		
	Project Name -			
	I,(Nam	ne and Title)	, as official representative of the abo	ve name and
	principal contra	actor, do hereby certify as follo	ows:	
		Standards Requirements have act; or	e been fulfilled by the principal contractor and all	subcontractors under
	this contr			
		an honest dispute regarding th	he required provisions, Explanation:	
		an honest dispute regarding th	he required provisions, Explanation:	

END OF SECTION

DIVISION 1 GENERAL REQUIREMENTS



PART ONE -GENERAL

1.01 PROJECT LOCATION & CONTACTS

- A. The Project is located at: Village of Wellsville, 1200 Main St., Wellsville, Ohio 43968. From 12th Street to the WWTP.
- B. The Engineer is GGJ, Inc. 35585 Curtis Blvd., Unit C, Eastlake, OH 44095; tele 440-953-1567 fax 440-953-0580, Engineer's contact person is: John Sabo, P.E.
- C. The Owner's contact person is: Village Administrator, Thomas Edgell

1.02 PROJECT DESCRIPTION

A. The Project includes all work required to complete the improvements indicated by the Contract Drawings, specified, or required for a complete, operating facility. The required work generally includes, but is not limited to, the following brief summary of the work.

SUMMARY OF THE WORK: The project includes the installation of a new 12" HDPE Sanitary Forcemain from 12th Street to the WWTP

1.03 SPECIFICATIONS

- A. The Contract Specifications are intended to supplement the Drawings and to further describe the Contractor's required work. All work shall be performed by the appropriate trades. Unless included under another trade's work or specifically excluded, it shall be the responsibility of the Contractor(s) to perform all incidental work, whether or not specific mention is made of each item.
- B. It is advised that the Contractor(s) and their subcontractors familiarize themselves with the complete contents of the project Specifications.

1.04 DRAWING SCHEDULE

Title Sheet 1

General Notes 2

Plan & Profile 3-5

PART TWO - PRODUCTS

N/A

PART THREE - EXECUTION

A. It is the sole responsibility of the Contractor to complete the project in the allotted time. Unless otherwise agreed to in writing by the Engineer, construction activities shall conform to the Construction Schedule as submitted and approved. If the Contractor deviates from the approved schedule, the Contractor shall notify the Engineer in writing as to the extent of the deviation, the reason(s) for the deviation, and what actions the Contractor intends to take to assure that the project is completed before the project completion date.

END OF SECTION

THIS PAGE INTENTIONALLY LEFT BLANK

PART ONE - GENERAL

1.01 GENERAL CONTENTS AND ASSIGNMENTS

- A. This Section contains general project administrative items and required coordination including:
 - 1.02 Work Changes & Modification Procedures
 - 1.03 Coordination
 - 1.04 Pre-construction Meeting
 - 1.05 Progress Meetings
 - 1.06 Pre-installation Meetings
 - 1.07 Construction Cooperation
 - 1.08 Contract Closeout
 - 1.09 Emergency Maintenance Supervisors
 - 1.10 Application for Payment
 - 1.11 Measurement & Payment
 - 1.12 Project Closeout
- B. The General Contractor shall serve as a Construction Coordinator.

1.02 WORK CHANGES & MODIFICATION PROCEDURES

- A. The Engineer will advise Contractor of minor variations in the Work not involving an adjustment to Contract Price or Contract Time as authorized by EJCDC, 1990 Edition, Paragraph 9.5 by issuing supplemental instructions on AIA Form G710.
- B. The Engineer may issue a Proposal Request that includes a detailed description of a desired change and the Owner's desired method of payment with appropriate supplementary or revised Drawings and specifications. Contractor shall prepare and submit a proposal to perform the desired change within ten (10) days stating the fixed price or other basis for performing the work change as requested, any time extension requirements, the last date for Owner's acceptance, plus any other pertinent information.
- C The Contractor may propose a change by submitting a request for change to the Engineer. The request shall describe the proposed change and its full effect on the Work and the work being performed by others. Included shall be a statement describing the reason for the change, any proposed substitutions, the fixed price or basis for determining the change in the Contract Price, and the effect on the Contract Time, if any.
- D. When work changes involve bid unit prices, the change in Contract Price shall be based on the bid unit prices and the number of measured, approved units performed by the Contractor in completing the work change. When work changes do not involve bid unit prices, the change in Contract Price shall be a negotiated fixed price or based on a negotiated basis for determining the Change in Contract Price, as requested by the Owner. If Owner and Contractor cannot agree on the change in price or time, they shall be determined in accordance with the General Conditions.
- E. Change Orders, Work Change Directives, or Written Amendments will be issued in accordance with the General Conditions.
- F. Any claims made by the Contractor shall be made within 14 days of the completion of a claim event and shall be sufficiently supported in detail by documented costs, quantities, employee time and payment records, paid invoices, the justification for any Contract time extension, and other relevant data to allow a complete evaluation of the claim.

1.03 COORDINATION

- A. Coordinate scheduling, submittals, and Work of the various Sections of the Contract Specifications to assure the efficient and orderly sequencing of all interdependent construction elements. Include provisions for accommodating items installed later, if applicable.
- B. Verify that the space and utility requirements and characteristics of operating equipment are compatible with the building space and building utilities. Coordinate work of various Sections having interdependent responsibilities for installing, connecting to, and placing such equipment into operation.
- C. Verify and coordinate space requirements for all mechanical and electrical work that is indicated diagrammatically on Drawings, noted, or specified. Follow routing shown for pipes, ducts, and conduit, as closely as practical; place runs parallel with lines of building. Utilize space efficiently to maximize accessibility for other installations, for maintenance, and for repairs.
- D. Except as otherwise indicated, in finished areas, conceal pipes, ducts, and wiring. Coordinate locations of fixtures and outlets with finish elements.
- E. Coordinate completion and clean up of Work in preparation for Substantial Completion.
- F. When Owner obtains occupancy of premises, coordinate access to site to minimize disruption of Owner's activities while correcting defective Work and Work not in accordance with Contract Documents.

1.04 PRE-CONSTRUCTION MEETING

- A. Engineer will schedule a Pre-construction meeting shortly after giving Notice of Award.
- B. Required Attendees at Pre-construction Meeting: Owner, Engineer, Affected Utilities, and Contractor's Construction Manager and Superintendent.
- C. The Contractor is responsible for review of the standard agenda items listed below and all other contract documents prior to this meeting.
- D. Standard Pre-construction Meeting Agenda Items:
 - 1. Execution of Owner-Contractor Agreement
 - 2. Submission of executed bonds and insurance certificates
 - 3. Distribution of Contract Documents
 - 4. Submission of list of Subcontractors, list of Products, schedule of values, and progress schedule.
 - 5. Designation of individuals representing the Contract parties and the Engineer
 - Procedures, processing of field decisions, submittals, substitutions, applications for payments, proposal requests, Change Orders, and Contract closeout procedures
 - 7. Scheduling
 - 8. Scheduling activities of testing laboratories and special consultants
 - 9. Requirements and Preparation for Monthly Progress Meetings
 - 10. Utility Relocation Coordination
 - 11. Use of premises by Owner and Contractor
 - 12. Owner's requirements and occupancy
 - 13. Construction facilities and controls provided by Owner
 - 14. Temporary utilities provided by Owner
 - 15. Survey and layout of structures
 - 16. Security and housekeeping procedures
 - 17. Testing procedures
 - 18. Procedures for maintaining record documents
 - 19. Requirements for start-up of equipment
 - 20. Inspection and acceptance of equipment placed into service during construction period
- E. Engineer will record minutes and distribute copies within 5 working days after the Pre-construction Meeting to participants, with copies to Engineer, Owner, Contractor, and those affected by the discussions or decisions made.

1.05 PROGRESS MEETINGS

- A. Schedule and attend progress meetings at monthly intervals maximum.
- B. Engineer will arrange for progress meetings, prepare agendas with copies for participants, preside at meetings, record minutes of the meeting, and distribute the minutes to all participants within 5 working days.
- C. Attendance Required: Contractor's Superintendent, major Subcontractors and suppliers, Owner, Engineer, as appropriate to agenda items.
- D. The Contractor is responsible for preparing for all Agenda items prior to the meeting.

E. Standard Agenda Items:

- 1. Discussion of challenges to previous meeting minutes
- 2. Review of Work progress
- 3. Field observations, problems, concerns, and decisions
- 4. Identification of problems that may impede planned progress.
- 5. Review of submittals schedule and status of submittals
- 6. Review of off-site fabrication and delivery schedules
- 7. Maintenance of progress schedule
- 8. Corrective measures to regain projected schedules.
- 9. Planned progress during succeeding work period.
- 10. Coordination of projected progress
- 11. Maintenance of quality and work standards
- 12. Effect of proposed changes on progress schedule and coordination
- 13. Review of construction photographs and as-built drawing status
- 14. Other business relating to Work

F. Revisions to Minutes:

- 1. Unless the distributed minutes are challenged in writing prior to the next regularly scheduled progress meeting, they shall be considered complete, correctly stated, and accepted.
- 2. Anyone challenging the distributed minutes shall reproduce and distribute copies of the challenge to all indicated recipients of the particular minutes.
- 3. Challenges to the prior meeting minutes shall be entertained as a priority item at the next regularly scheduled meeting.

1.06 PRE-INSTALLATION MEETINGS

- A. When required by specific specification Sections, Contractor shall coordinate, schedule and convene a pre-installation meeting at work site a minimum of 10 working days prior to commencing work of the Section.
- B. Required attendance shall be the Engineer, the Contractor's Superintendent, and any other parties directly affecting, or affected by, the Section work.
- C. Notify Engineer 10 days in advance of meeting date.
- D. Contractor shall prepare agenda and preside at meeting:
 - 1. Review conditions of installation, preparation and installation procedures.
 - 2. Review coordination with related work.
- E. Engineer shall record minutes and distribute copies within 5 work days after meeting to participants.

1.07 CONSTRUCTION COOPERATION

- A. All Contractors and sub-contractors shall cooperate with the Construction Coordinator in the allocation of site mobilization areas for field offices and sheds, for existing building access, traffic, and parking facilities.
- B. During construction, all contractors and sub-contractors shall coordinate their use of the site and facilities through the Construction Coordinator.
- C. All contractors shall comply with the Construction Coordinator's procedures for intra-project communications; submittals, reports and records, schedules, coordination drawings, recommendations; and resolution of ambiguities and conflicts.
- D. All contractors shall comply with instructions of the Construction Coordinator for use of temporary utilities and construction facilities.
- E. All contractors shall coordinate field engineering and layout work with the Construction Coordinator.

1.08 CONTRACT CLOSEOUT

A. Procedures:

- Submit written certification that Contract Documents have been reviewed, Work has been inspected, and that Work is complete in accordance with Contract Documents and ready for Engineer's review.
- 2. Provide submittals to Engineer that are required by governing or other authorities.
- Submit final Application for Payment identifying total adjusted Contract Sum, previous payments, and sum remaining due.

B. Final Cleaning:

- 1. Perform final cleaning prior to final project assessment.
- 2. Clean interior and exterior glass, surfaces exposed to view; remove temporary labels, stains and foreign substances, polish transparent and glossy surfaces, [vacuum carpeted and soft surfaces.]
- 3. Clean equipment and fixtures to a sanitary condition with cleaning materials appropriate to the surface and material being cleaned.
- 4. Clean or Replace filters of operating equipment.
- 5. Clean debris from roofs, gutters, downspouts, and drainage systems.
- 6. Clean site; sweep paved areas, rake clean landscaped surfaces.
- Remove waste and surplus materials, rubbish, and construction facilities from the site. Waste removal shall be handled in such a way as to comply with relevant state or local solid waste regulations.

C. Adjusting:

1. Adjust operating Products and equipment to ensure smooth and unhindered operation.

D. Project Record Documents:

- Throughout the progress of the Work, maintain on site and record actual revisions to the Work on one set of the following record documents:
 - a. Drawings.
 - b. Specifications.

- c. Addenda.
- d. Change Orders and other modifications to the Contract.
- e. Reviewed Shop Drawings, Product Data, and Samples.
- f. Manufacturer's instruction for assembly, installation, and adjusting.
- 2. Ensure entries are complete and accurate, enabling future reference by Owner.
- 3. Store record documents separate from documents used for construction.
- 4. Record information concurrent with construction progress.
- 5. In the Specifications, legibly mark and record at each Product section a description of actual Products installed, including the following:
 - Manufacturer's name and product model and number.
 - b. Product substitutions or alternates utilized.
 - c. Changes made by Addenda and modifications.
- 6. Record Drawing Requirements As Built locations of all structures visible at or above grade shall be supplied by a registered surveyor, using data collection equipment.
 - AutoCAD base information will be provided by the City/Village or City/Village Engineer to the contractor.
 - As-Built data shall use the same horizontal and vertical control as the proposed construction documents.
 - i. Data shall include:
 - All structures visible at grade installed by the contractor, including but not limited to manholes, curb inlets, catch basins, water valves, hydrants, blow-off assembly's, cleanouts and any other objects deemed pertinent to the the project.
 - 2. As-Built rim and invert elevation of all structures shall be provided.
 - 3. Contractor shall keep detailed records of all sewer wye's, tee's, blind connections, or any other below grade features. These records should include measurements from structures that will be visible at grade, in order to accurately show the locations of these below grade objects relative to the data collected by the surveyor.
 - 4. Earthwork intensive projects shall have spot grades collected in order to verify the accuracy of all earthwork and to verify all related pay items.
 - Interval of spot grades should be sufficient to generate As-Built contours.
 - 5. Roadway resurfacing or roadway replacement projects shall have spot grades collected at the approximate location of the profile grade line to verify the accuracy relative to the proposed finished grade profile.
 - a. Maximum interval of profile grade elevations is 50'.
 - c. Plan requirements:
 - i. Spot Grades where applicable
 - ii. As-Built locations of all structures visible at grade
 - iii. Rim/Inverts identified for each structure
 - iv. As-Built contours where applicable
 - d. Plans should be submitted to the City/Village Engineer for review prior to final acceptance.
 - i. Plans will be submitted in AutoCAD (.dwg) form along with the appropriate pen setting file to the City/Village Engineer.
 - ii. Submittal should also include Adobe Acrobat (.pdf) files of the As-Built drawings signed and sealed by the registered surveyor.
 - iii. Point files, breaklines and any other data used to generate the As-Built drawings will be provided at the Engineer's request.

7. Submit documents to Engineer with claim for final Application for Payment.

E. Spare Parts and Maintenance Materials:

- 1. Provide products, spare parts, maintenance and extra materials in quantities specified in individual specification sections.
- 2. Deliver to Project site and place in location as directed; obtain receipt prior to final payment.

1.09 EMERGENCY MAINTENANCE SUPERVISOR

A. The Contractor shall submit to the Engineer the names, addresses, and telephone numbers of two employees responsible for performing emergency maintenance and repairs when the Contractor is not working. These employees shall be designated in writing by the Contractor as his representatives and shall have full authority to act on his behalf as specified in the General Conditions. At least one of the designated employees shall be available for contacting by telephone any time an emergency arises.

1.10 APPLICATION FOR PAYMENT

A. Submit Applications on form AIA G702 - Application and Certificate for Payment and AIA G703 - Continuation Sheet, including continuation sheets when required.

B. Preparation of Applications

- 1. Present required information in typewritten form.
- 2. Execute certification by signature of authorized officer.
- 3. Use data from approved Schedule of Values. Provide dollar value in each column for each line item for portion of work performed [and for stored Products].
- 4. List each authorized Change Order as an extension on AIA G703 Continuation Sheet, listing Change Order number and dollar amount as for an original item of Work.
- 5. Prepare Application for Final Payment as specified in Section 01700.

C. Submittal Procedures

- 1. Submit a minimum of four (4) copies of each Application for Payment and Schedule of Values
- 2. Submit an updated construction schedule with each Application for Payment.
- 3. Payment Period: Submit Application for Payment at the end of each month to the Engineer.
- 4. Submit with transmittal letter as specified for Submittals in Section 01300.
- 5. Submit two (2) waivers for partial payment.
- 6. Submit two (2) certified payroll reports for payroll period.
- 7. If requesting payment for stored materials, submit two (2) payments for stored material form.
- 8. Submit any other documentation as requested by the Engineer.

D. Substantiating Data

- 1. When Engineer requires substantiating information, submit data justifying dollar amounts in question.
- Provide one copy of data with cover letter for each copy of submittal. Show application number and date, and line item by number and description.

1.11 MEASUREMENT & PAYMENT

- A. Measurement and Payment of Lump Sum Items will be based on Contractor's substantiated estimate of the total Item value completed as accepted by Engineer. Measurement and payment criteria applicable to the unit price Items follows.
 - 1. Use measurement methods delineated in the basis of payment section of the bid proposal forms.
 - 2. Take all measurements and compute quantities. Engineer will verify measurements and quantities.
 - 3. Provide necessary equipment, workers, and survey personnel as required.
- B. The quantities indicated in the Bid Form are for bidding and contract purposes only. Quantities and measurements supplied or placed in the Work in accordance with the Drawings and Specifications and verified by the Engineer determine payment.
 - 1. If the actual Work performed in accordance with the Drawings and Specifications requires greater or fewer quantities than those indicated, provide the required quantities at the unit price bid.
- C. Quantities shall be measured using the following devices and methods.
 - 1. Measurement Devices:
 - Weigh Scales: Inspected, tested and certified by the applicable state Weights and Measures department within the past year and the Engineer.
 - b. Platform Scales: Of sufficient size and capacity to accommodate the conveying vehicle.
 - Metering Devices: Inspected, tested and certified by the applicable state department within the past year and the Engineer.
 - Measurement by Weight: Concrete reinforcing steel, rolled or formed steel or other metal shapes will be measured by handbook weights. Welded assemblies will be measured by handbook or scale weight.
 - Measurement by Volume: Measured by cubic dimension using mean length, width and height or thickness.
 - 4. Measurement by Area: Measured by square dimension using mean length and width or radius.
 - Linear Measurement: Measured by linear dimension, at the item centerline or mean chord.
 Underground piping shall be measured by the horizontal projection of the longitudinal axis of the pipe.
 - 6. Stipulated Sum/Price Measurement: Items measured by weight, volume, area, or linear means or combination, as appropriate, as a completed item or unit of the Work.

D. Payment Includes the Following:

- 1. Full compensation for all required labor, Products, tools, equipment, plant, transportation, services and incidentals; erection, application or installation of an item of the Work; overhead and profit.
- Final payment for unit price Work will be made on the basis of the actual measurements and quantities accepted by the Engineer multiplied by the unit price for Work incorporated in or made necessary by the Work.

- E. Defective Work shall be handled as follows:
 - 1. Replace the Work, or portions of the Work, not conforming to specified requirements.
 - 2. If, in the opinion of the Engineer and/or Owner, it is not practical to remove and replace the Work, the Engineer and/or Owner will direct one of the following remedies:
 - a. The defective Work may remain, but the unit price will be adjusted to a new price at the discretion of the Engineer.
 - b. The defective Work will be partially repaired to the instructions of the Engineer and/or Owner, and the unit price will be adjusted to a new price at the discretion of the Engineer.
 - 3. When an individual specification section identifies a different method, formula, or percentage price reduction, it shall control.
 - 4. The authority of the Engineer and/or Owner to assess defects and make appropriate payment adjustment is final.
 - 5. Payment will not be made for:
 - a. Products wasted or disposed of in a manner that is not acceptable.
 - b. Products determined unacceptable.
 - c. Products not completely unloaded from the transporting vehicle.
 - d. Products placed beyond the lines and levels of the required Work.
 - e. Products not incorporated in the Work.
 - f. Loading, hauling, and disposing of rejected Products.

1.12 CONSTRUCTION CLOSEOUT

- A. Provide an orderly and efficient transfer of the completed Work to the Owner. Comply with requirements stated in Conditions of the Contract and in Specifications for Administrative procedures in closing out the Work.
- B. Prior to requesting inspection by the Engineer, use adequate means to assure that the Work is completed in accordance with the specified requirements and is ready for the requested inspection.
- C. When the Work is substantially complete, the Contractor shall submit to Engineer the following:
 - 1. A written notice that the Work, or designated portion thereof, is substantially complete.
 - 2. A list of items that remain to be completed or corrected.
 - a. Within a reasonable time after receipt of such notice, Engineer will make an inspection to determine the status of completion.
 - b. Should Engineer determine that the Work is not substantially complete:
 - 1) Engineer will promptly notify the Contractor in writing, giving the reasons therefore.
 - Contractor shall remedy the deficiencies in the Work, and send another written notice of substantial completion to the Engineer.
 - 3) Engineer will, within a reasonable time after receipt of such notice, re-inspect the Work.
 - c. When the Engineer finds that the Work is substantially complete, Engineer will:
 - Prepare and deliver to the Owner a tentative Certificate of Substantial Completion on a form with a tentative list of items to be completed or corrected before final payment is made.
 - 2) After consideration of any objections made by the Owner as provided in Conditions of the Contract, and when the Engineer considers the Work substantially complete, the Engineer will execute and deliver to the Owner and the Contractor a definite Certificate of Substantial Completion with a revised tentative list of items to be completed or corrected.

D. FINAL INSPECTION

- 1. When the Work is complete, Contractor shall submit written certification that:
 - a. The Contract Documents have been reviewed.
 - b. The Work has been inspected for compliance with Contract Documents.
 - c. Work has been completed in accordance with Contract Documents.
 - d. The Equipment and systems have been tested in the presence of the Owner's representative and are operational.
 - e. The Work is completed and ready for final inspection.
- Within a reasonable time after receipt of such notice, the Engineer will make an inspection to verify that status of completion.
 - a. Should the Engineer consider that the Work incomplete or defective:
 - The Engineer will promptly notify the Contractor in writing, listing the incomplete or defective work.
 - The Contractor shall take immediate steps to remedy the stated deficiencies, and send another written certification to Engineer that the Work is complete.
 - Within a reasonable time after receipt of such notice, the Engineer will re-inspect the Work.
- 3. When the Engineer finds that the Work is acceptable under the Contract Documents, the Engineer will request the Contractor to make closeout submittals.

E. REINSPECTION FEES

- 1. Should Engineer be required to perform re-inspections due to failure of the Work to comply with the claims of status of completion made by the Contractor:
 - a. The Owner will compensate Engineer for such additional services.
 - The Owner will deduct the amount of such compensation from the final payment due the Contractor.

F. CONTRACTOR'S CLOSEOUT SUBMITTALS TO ENGINEER

- 1. Closeout submittals shall include, but are not necessarily limited to:
 - a. Project Record Documents
 - Operation and maintenance data for items so listed in pertinent other Sections of these Specifications, and for other items when so directed by the Engineer.
 - c. Warranties and bonds.
 - d. Keys and keying schedule.
 - e. Spare parts and materials
 - f. Evidence of compliance with requirements of governmental agencies having jurisdiction including, but not necessarily limited to:
 - 1) Certificates of Inspection.
 - 2) Certification of Occupancy.
 - 3) Certificates of Insurance for products and completed operations.

- 4) Evidence of payment of all subcontractors, material suppliers, and laborers having a just claim, and the release of all associated liens.
- 5) List of subcontractors, service organizations, and principal vendors, including names, addresses, and telephone numbers where they can be reached for emergency services at all times including nights, weekends, and holidays.

G. FINAL ADJUSTMENT OF ACCOUNTS

- 1. Submit a final statement of accounting to Engineer.
- 2. The Statement shall reflect all adjustments to the Contract Sum:
 - a. The original Contract Sum.
 - b. Additions and deductions resulting from:
 - 1) Previous Change Orders.
 - 2) Allowances.
 - 3) Unit Prices.
 - 4) Deductions for uncorrected Work.
 - 5) Penalties and Bonuses.
 - 6) Deductions for liquidated damages.
 - 7) Deductions for re-inspection payments.
 - 8) Other adjustments.
 - c. Total Contract Sum, as adjusted.
 - d. Previous payments.
 - e Sum remaining due.
- 3. The Engineer will prepare a final Change Order, reflecting approved adjustments to the Contract Sum that were not previously made by Change Orders.

H. FINAL APPLICATION FOR PAYMENT

1. The Contractor shall submit the final Application for Payment in accordance with procedures and requirements stated in the Conditions of the Contract.

I. INSTRUCTION

1. The Contractor shall instruct the Owner's personnel in the proper operation and maintenance of systems, equipment, and similar items which were provided as part of the Work.

PART TWO - PRODUCTS

2.01 Provide specified products as required.

PART THREE - EXECUTION

3.01 Comply with requirements

PART FOUR - SPECIAL PROVISIONS

None

END OF SECTION

OBSTRUCTIONS ENCOUNTERED

PART ONE - GENERAL

1.01 OBSTRUCTIONS ENCOUNTERED

A. In addition to showing the improvements to be constructed under this Contract, the drawings show certain information obtained by the Owner regarding the pipes, conduits, and other structures which exist along the site of the work, both at and below the surface of the ground. The Owner expressly disclaims any responsibility for the accuracy and completeness of the information given on the drawings with regard to existing structures, and the Contractor will not be entitled to any extra compensation on account of inaccuracy or incompleteness of such information, said structures being shown only for the convenience of the Contractor, who must verify the information to his own satisfaction. The giving of this information upon the contract drawings will not relieve the Contractor of his obligation to support and protect all pipes, conduits, and other structures which may be encountered during the construction of this Contract.

PART TWO - PRODUCTS

Not Used

PART THREE - EXECUTION

Not Used

PART FOUR - SPECIAL PROVISIONS

None

END OF SECTION

THIS PAGE INTENTIONALLY LEFT BLANK

CONTRACT CONSIDERATIONS

PART ONE - GENERAL

- 1.01 SECTION INCLUDES
 - A. Cash allowances.
 - B. Contingency allowance
 - C. Schedule of values
- 1.02 RELATED SECTIONS
 - A. Section 01011 Summary of Project
 - B. Section 00682- Applications for Payment
 - C. Section 01030 Alternates
- 1.03 SCHEDULE OF VALUES
 - A. Submit a type printed schedule on AIA Form G703 Application and Certificate for Payment Continuation Sheet.
 - B. Submit Schedule of Values in duplicate within 15 days after date of Owner-Contractor Agreement.
 - C. Format: Utilize the Table of Contents of this Project Manual. Identify each line item with number and title of the major specification Section. Identify site mobilization, bonds and insurance, and any item as requested by the Engineer.
 - D. Include in each line item, the amount of Allowances specified in this section. For unit cost Allowances, identify quantities taken from Contract Documents multiplied by the unit cost to achieve the total for the item.
 - E. Include within each line item, a direct proportional amount of Contractor's overhead and profit.
 - F. Revise schedule to list approved Change Orders, with each Application for Payment.

PART TWO - PRODUCTS

Not Used.

PART THREE - EXECUTION

Not Used.

PART FOUR - SPECIAL PROVISIONS

None

END OF SECTION

THIS PAGE INTENTIONALLY LEFT BLANK

PART ONE - GENERAL

- 1.01 SECTION INCLUDES
 - A. Submission procedures.
 - B. Documentation of changes to Contract Price and Contract Time.
- 1.02 RELATED SECTIONS
 - A. Agreement: Incorporating monetary value of accepted Alternates.
 - B. Instructions To Bidders, Bid Form, Supplements to Bid Forms: Requirements for Alternates.
- 1.03 SUBMISSION REQUIREMENTS
 - A. Submit Alternates identifying the effect on adjacent or related components.
 - B. Alternates quoted on Bid Forms will be reviewed and accepted or rejected at the Owner's option. Accepted Alternates will be identified in the Owner-Contractor Agreement.
 - C. Coordinate related work and modify surrounding work to integrate the Work of each Alternate.
- 1.04 SELECTION AND AWARD OF ALTERNATES
 - A. Indicate variation of Bid Price for Alternates described below and listed in the [SUPPLEMENTS TO] BID FORM document. This form requests a "difference" in Bid Price by adding to or deducting from the base Bid Price.
 - B. Bids will be evaluated on the base bid price plus alternate(s) when required, that yields the lowest combined total needed for the project.

PART TWO - PRODUCTS

Not Used

PART THREE - EXECUTION

Not Used

PART FOUR - SPECIAL PROVISIONS

None

END OF SECTION

THIS PAGE INTENTIONALLY LEFT BLANK

PART ONE - GENERAL

1.01 DESCRIPTION

A. Work included:

- 1. Throughout the Contract Documents, references are made to trade and association codes and standards that define qualities and types of workmanship and materials, and establish methods for testing and reporting on pertinent characteristics.
- 2. Where materials or workmanship are required by the Contract Documents to meet or exceed the specifically named codes or standards, it is the Contractor's responsibility to provide materials and workmanship that meet or exceed the latest edition of the specifically named code or standard.
- 3. It also is the Contractor's responsibility, when required by the Contract Documents or requested by the Engineer, to deliver to the Engineer all required proof that the materials and workmanship meet or exceed the edition requirements on the date that bids are received of the specifically named code or standard. Such proof shall be in the form of a certified report of tests conducted by a testing agency approved for that purpose by the Engineer.
- B. Related work described elsewhere: Specifically named codes or standards occurring on the Drawings and in other Sections of the Specifications.

1.02 QUALITY ASSURANCE

A. Familiarity with pertinent codes and standards:

In procuring all items used in this Work, it is the Contractor's responsibility to verify the detailed requirements of the referenced named codes and standards and to verify that the items procured for use in this Work meet or exceed the project Specification requirements. Except when a specific publication date is specified, the publication in effect on the date of Contract Document signing shall be considered the latest edition and shall apply. Contractor shall maintain a copy of the applicable referenced codes and standards on the project site. Any conflicts between the association codes and standards, and the project Specifications, shall be brought to the attention of the Engineer for resolution. Engineer's decision shall be final.

B. Rejection of non-complying items:

The Engineer reserves the right to reject items incorporated into the Work that fail to meet the specified minimum requirements. The Engineer further reserves the right, and without prejudice to other recourse the Engineer may take, to accept non-complying items subject to an adjustment in the Contract Amount as approved by the Engineer and the Owner.

- C. Applicable standards listed in these Specifications include, but are not necessarily limited to standards promulgated by the following agencies and organizations:
 - 1. AASHTO American Association of State Highway and Transportation Officials, 444 North Capital Street, N.W., Washington, D.C. 20001
 - 2. ACI American Concrete Institute, Box 19150, Redford Station, Detroit, Michigan 48129
 - 3. AGMA American Gear Manufacturers Association
 - 4. AI Asphalt Institute, Asphalt Institute Building, College Park, MD 20740
 - AISC American Iron and Steel Construction, Inc. 1221 Avenue of the Americas, New York, New York 10020

- AISI -American Iron and Steel Institute, 1000 16th Street, N.W., Washington, D.C. 20036
- AMCA Air Movement and Control Association, 30 West University Drive, Arlington Heights, IL 60004
- ANSI American National Standards Institute (successor to USASI and ASA), 1430 Broadway, New York, New York 10018
- ARI Air-Conditioning and Refrigeration Institute, 1815 North Fort Myer Drive, Arlington, VA 22209
- ASHRAE American Society of Heating, Refrigerating and Air Conditioning Engineers, 345 East 47th Street, New York, NY 10017
- 11. ASME American Society of Mechanical Engineers, 345 East 47th Street, New York, NY 10017
- 12. ASTM American Society for Testing and Materials, 1916 Race Street, Philadelphia, Pennsylvania 19103
- 13. AWPA American Wood-Preservers' Association, 7735 Old Georgetown Road, Bethesda, MD 20014
- 14. AWS American Welding Society, 2501 N.W. 7th Street, Miami, Florida 33125
- 15. AWWA American Water Works Association, 6666 West Quincy Avenue, Denver, Colorado 80235
- 16. CLFMI Chain Link Fence Manufacturers Institute, 1101 Connecticut Avenue, Washington, D.C. 20036
- 17. CRSI Concrete Reinforcing Steel Institute, 228 North LaSalle Street, Chicago, Illinois 60610
- 18. FM Factory Mutual System, 1151 Boston-Providence Turnpike, Norwood, MA 02062
- FS Federal Specifications, General Services Administration, Specifications and Consumer Information Distribution Section (WFSIS), Washington Navy Yard, Building 197, Washington, D.C. 20407
- 20. GA Gypsum Association, 1603 Orrington Avenue, Evanston, IL 60201
- 21. IEEE Institute of Electrical and Electronic Engineers
- 22. ISA Instrument Society of America
- MIL Military Specifications, Naval Publications and Forms Center, 5801 Tabor Avenue, Philadelphia, PA 19120
- 24. MLSFA Metal Lath/Steel Framing Association, 221 North LaSalle Street, Chicago, II 60601
- NAAMM National Association of Architectural Metal Manufacturers, 221 North LaSalle Street, Chicago, IL 60601
- 26. NEC National Electrical Code, 470 Atlantic Avenue, Boston, Massachusetts 02210
- 27. NEMA National Electrical Manufacturers Association, 2101 L Street, N.W., Washington, D.C. 20037
- 28. NFPA National Fire Protection Association, 470 Atlantic Avenue, Boston, MA 02210
- NFPA National Forest Products Association, 1619 Massachusetts Avenue, N.W., Washington, D.C. 20036
- 30. NTMA National Terrazzo and Mosaic Association, 3166 Des Plaines Avenue, Des Plaines, IL 60018
- 31 ODOT Ohio Department of Transportation, 1980 W. Broad Street, Columbus, OH 43223
- 32. OSHA Occupational Safety and Health Act
- 33. PCA Portland Cement Association, 5420 Old Orchard Road, Skokie, Illinois 20076

- 34. PCI Prestressed Concrete Institute, 20 North Wacker Drive, Chicago, IL 60606
- 35. PENNDOT Pennsylvania Department of Transportation, Keystone Building, 400 North Street, Harrisburg, PA 17120
- 36. PS Product Standard, U.S. Department of Commerce, Washington, D.C. 20203
- 37. SDI Steel Deck Institute, Box 3812, St. Louis, MO 63122
- 38. SDI Steel Door Institute, 712 Lakewood Center North, Cleveland, OH 44107
- 39. SJI Steel Joist Institute, 1703 Parham Road, Suite 204, Richmond, VA 23229
- 40. SSPC Steel Structures Painting Council
- 41. TCA Title Council of America, Inc., Box 326, Princeton, NJ 08540
- 42. UL Underwriters' Laboratories, Inc., 333 Pfingston Road, Northbrook, IL 60062
- 43. Uni-B Uni-Bell Plastic Pipe Association, 2655 Villa Creek Drive, Suite 164, Dallas, Texas 75234
- 44. WVDOH West Virginia Department of Highways, Contract Administration Division, West Virginia Division of Highways, 1900 Kanawha Boulevard, East, Building 5, Room 737, Charleston, WV 25305-0430

PART TWO - PRODUCTS

N/A

PART THREE - EXECUTION

N/A

PART FOUR - SPECIAL PROVISIONS

None

END OF SECTION

THIS PAGE INTENTIONALLY LEFT BLANK

PART ONE - GENERAL

1.01 SECTION 01300 INCLUDES:

- A. 1.02 Related Sections
- B. 1.03 Submittal Procedures (For the Record, Shop Drawings for Review & Approval, General Information, and For Operation and Maintenance Requirements)
- C. 1.04 Proposed Products list
- D. 1.05 Substitutions
- E. 1.06 Samples
- F. 1.07 Manufacturer's installation instructions
- G. 1.08 Manufacturers' certificates
- H. 1.09 Operation & Maintenance Manuals
- I. 1.10 Construction Schedule
- J. 1.11 Schedule of Values
- K. 1.12 Workers' Compensation Certificates
- L. 1.13 Product and Work Item Warranties and Bonds

1.02 RELATED SECTIONS

A. When specific or more comprehensive submittals are required than are described herein, they are specified in stand alone Sections or within other technical Sections.

1.03 SUBMITTAL PROCEDURES

- A. The Contractor shall transmit all submittals (except for laboratory testing results) to the Engineer using AIA Form G810 or approved equal. Submittals from subcontractors, suppliers, or others will not be accepted. Laboratory testing results shall be sent directly from the Laboratory to the Engineer, as specified in Section 01410 Testing Laboratory Services.
- B. Sequentially number the transmittal form. Mark revised submittals with the original number plus a sequential alphabetical extension.
- C. The Contractor shall stamp and clearly identify Submittal Date, Project Title and Location; Contractor's Name and Address, Specification Section, Purpose of the Submittal (Record Purposes, Review & Approval, General Information, and Operation & Maintenance requirements); the person who performed the submittal review, and other identification that may be appropriate.
 - 1. Submittals for Record Purposes include laboratory test results, licenses, permits, and installation and calibration certificates. Laboratory test results shall be signed by an authorized agent of the independent laboratory performing the tests and will be used for comparing to the specification requirements. The Contractor shall obtain all licenses and permits required by Local, State, and Federal laws. Where requested, the Contractor shall submit installation and calibration certificates from manufacturers indicating the manufacturer's satisfaction with the installation, the calibration, and the operation of the manufacturer's equipment.
 - 2. Submittals for Review & Approval include Construction Schedules, Construction Drawings, Shop Drawings, Manufacturer's literature and certifications, Supplier's literature and certifications, Design data, Samples, Schedule of values, and other related or requested data.

Shop Drawings: Submittals for Review

 Submit scaled, accurate drawings for review. After found to be in general conformance with the Drawings and Specifications, Engineer will distribute in accordance with PART THREE -EXECUTION

- b. Submit the number of opaque reproductions desired by the Contractor, plus three (3) copies, which will be retained by Engineer for distribution. If Contractor requires more than four copies for its use, Contractor shall reimburse Engineer for the time required to markup the extra copies requested.
- c. Mark each copy to identify applicable products, models, options, and other data. Supplement manufacturers' standard data to provide information unique to this Project.
- d. Indicate special utility and electrical characteristics, utility connection requirements, and location of utility outlets for service for functional equipment and appliances.
- e. All Shop Drawings submitted for review shall be stamped with the review block shown below:

	REVIEWED AND FOUND TO BE IN GENERAL CONFORMANCE WITH THE DRAWINGS AND SPECIFICATIONS.	
	REVIEWED AND FOUND, AS NOTED, TO BE IN GENERAL CONFORMANCE WITH THE DRAWINGS AND SPECIFICATIONS.	
	SUBMITTAL DOES NOT CONFORM TO THE DRAWINGS AND SPECIFICATIONS AND THE CONTRACTOR WILL ASSUME ALL LIABILITY FOR ITS FUNCTIONAL PERFORMANCE.	
	REVISE AND RE-SUBMIT REJECTED	
REVIEW IS ONLY FOR GENERAL CONFORMANCE WITH THE DESIGN CONCEPT AND THE INFORMATION GIVEN IN THE CONTRACT DOCUMENTS. ANY CORRECTIONS OR COMMENTS MADE DO NOT RELIEVE THE CONTRACTOR FROM COMPLIANCE WITH THE REQUIREMENTS OF THE CONTRACT DRAWINGS AND SPECIFICATIONS. REVIEW OF A SPECIFIC ITEM DOES NOT INCLUDE THE REVIEW OF AN ASSEMBLY OF WHICH THE ITEM IS A COMPONENT. CONTRACTOR IS RESPONSIBLE FOR: DIMENSIONS, WHICH SHALL BE CONFIRMED AND CORRELATED AT THE JOB SITE; INFORMATION PERTAINING TO FABRICATION PROCESSES; THE MEANS, METHODS, TECHNIQUES, SEQUENCES, AND PROCEDURES OF CONSTRUCTION; THE COORDINATION OF THE WORK WITH THAT OF ALL OTHER TRADES; AND PERFORMING ALL WORK IN A SAFE AND SATISFACTORY MANNER. GGJ, INC. CONSULTING ENGINEERS		
DATE	BY	

- 3. General Information is typically additional information requested to meet the general needs of the project.
- Operation & Maintenance information is required for all equipment. See OPERATION & MAINTENANCE MANUALS below.
- D. Prior to making submittals to the Engineer, the Contractor shall verify important field measurements and product dimensions. Carefully review for correctness, suitability, and fit.
- E. Apply Contractor's stamp and sign, thereby certifying that Contractor has carefully reviewed the material submitted, verified the products & product dimensions, checked field measurements and product dimensions, reviewed adjacent construction Work, coordinated related information, and that the product or material for which it is seeking Engineer's approval is in accordance with the requirements of Contract Documents.
- F. The Contractor shall make its submittals in an order that expedites the Project. Deliver to Engineer Attention [Project Name] Construction Manager at 35585 Curtis Blvd., Unit C, Eastlake, Ohio 44095. Coordinate submission of related items.

- G. For each submittal for review, allow 20 working days excluding delivery time to and from the contractor. If certain submittals require expediting, the Contractor may request that the submittal be expedited. The Engineer will place the requested expedited submittal ahead of the other project submittals and make a reasonable effort to assist in completing the review as soon as possible. The Engineer, however, shall not be responsible for any delays to the un-expedited project submittals caused by its reviewing of the expedited submittals first.
- H. Identify all variations from the Contract Documents. Note any product or system limitations that may be detrimental to the successful performance of the completed Work.
- I. Provide space for Contractor's and Engineer's review stamps.
- J. When a submittal is being resubmitted, identify all changes made since the previous submission, and identify submittal with original section number followed by an alphabetical letter extension e.g. A, B, C . . . to identify the re-submittal level.
- K. Distribute copies of reviewed submittals as appropriate. Engineer will distribute reviewed submittals to Owner and Project Field Representative. Instruct parties to promptly report any inability to comply with provisions.
- L. Maintain an accurate submittal log for the duration of the Work, including mailing and received dates, the status of each submittal, and the resulting outcome of each submittal. Make the submittal log available to the Engineer for review upon request. Notify Engineer in writing if any of Contractor's submittals have not been responded to in a timely manner.

1.04 PROPOSED PRODUCTS LIST

- A. Within 15 days from the effective date of the Owner-Contractor Contract, submit a list of all manufacturers' major equipment and products proposed for use, identifying the name of the manufacturer, trade name and model number of each product or piece of equipment.
- B. For products specified only by referenced standards, give manufacturer, trade name, model or catalog designation and referenced standards.

1.05 SUBSTITUTIONS

- A. Unless otherwise specified, substitutions will be considered only when substantiated by the Contractor's submittal of a complete request for substitution within forty-five (45) calendar days after the Contractor has received Owner's Notice to Proceed. The request for substitution shall include any proposed deduct or increase in price offered for Owner accepting the substitution.
- B. The Contractor shall accompany any request for substitution with such drawings, specifications, samples, manufacturer's literature, performance data, and other information necessary to describe and completely evaluate the proposed substitution. The burden of proof shall be on the Contractor.
- C. If any substitution will affect a correlated function, adjacent construction, or the work of other trades or contractors, the necessary changes and modifications to the affected work shall be identified and included in the request for substitution.
- D. Approval of any request for substitution shall not relieve the Contractor from the responsibility for any deficiency that may exist in the substitution or for any departures or deviations from the requirements of the Contract Documents. Except as otherwise expressly specified by the Contractor in the request for substitution and expressly approved in writing by the Engineer, the Contractor shall be deemed to warrant by the request that the proposed substitution will satisfy all standards and requirements satisfied by the originally specified products or procedure and that the approval of the request for substitution shall not be deemed to modify the Contract Documents with respect thereto.

E. Major Equipment Evaluation:

1. Any request for substitution of equipment identified elsewhere in the Drawings or Specifications as being subject to "Major Equipment Evaluation" shall identify five (5) installations similar to that proposed. The following information regarding each installation shall be provided.

- a. Name and location of facility.
- b. Brief description (size, number, performance, etc.).
- Names, addresses and telephone numbers of owner, operator, design engineer and general contractor responsible for equipment installation.
- d. The following dates: Order placed, delivery, start-up and full operation.
- 2. Provide the manufacturer's standard published Operation and Maintenance Manual. Identify any modifications to the procedures identified that are specific to the equipment to be supplied. For the specific equipment proposed, provide the frequency of scheduled maintenance procedures and the total expected time required for routine maintenance.
- 3. A performance evaluation will be conducted by the Engineer and will include interviews with people other than those identified by the Contractor, manufacturer, or supplier. At a minimum, the following questions will be asked:
 - a. Were there any delays or problems with delivery of equipment attributable to the manufacturer?
 - b. Describe any equipment breakdowns.
 - c. Describe manufacturer's service responsiveness during warranty.
 - d. Describe manufacturer's service responsiveness following warranty.
 - e. Describe any costs (whether covered by manufacturer or not) associated with equipment failures following installation.
 - f. Is/was operation and maintenance, as recommended by manufacturer/supplier, adequate?
 - g. Describe the equipment process performance. How long to achieve satisfactory performance? How do actual and manufacturer performance compare? How long has required/satisfactory performance been continuously achieved?

1.06 SAMPLES

- A. Submit samples to illustrate functional and aesthetic characteristics of the Product, with integral parts and attachment devices. Coordinate sample submittals for interfacing work.
- B. Submit samples of finishes from the full range of manufacturers' standard colors or in custom colors selected by Owner/Engineer, textures, and patterns for Engineer's review.
- C. Include identification on each sample, with full Project information.
- D. Submit the number of samples specified in individual specification sections, one of which will be retained by Engineer.
- E. Reviewed samples that may be used in the Work are indicated in individual specification sections.

1.07 MANUFACTURER INSTALLATION INSTRUCTIONS

- A. Manufacturer installation instructions shall be submitted for owner information, prior to installation.
- B. When appropriate, submit printed instructions for delivery, storage, assembly, installation, startup, adjusting, and finishing to Engineer.
- C. Indicate special procedures, perimeter conditions requiring special attention, and special environmental criteria required for application or installation.

1.08 MANUFACTURER CERTIFICATES

- A. When appropriate or specified in individual specification sections, submit manufacturer certifications to Engineer.
- B. Indicate material or Product conforms to or exceeds specified requirements. Submit supporting reference data, affidavits, and certifications as appropriate.
- C. Certificates may be recent or previous test results of material or Product, but must be acceptable to Engineer.

1.09 OPERATION & MAINTENANCE MANUALS

- A. Contractor shall compile and furnish three (3) finalized copies of the reviewed Manual covering all equipment as follows:
 - Submittals shall include but not be limited to descriptive literature, bulletins and spec sheets that describe the equipment, system, or item; the operation of the equipment, system, or item; a detailed list of equipment components and appurtenances including manufacturer & model number where appropriate; notice of any items required for operation that are not included; utility requirements; general arrangement drawings; materials of construction, assembly data, dimensional data; performance curves, certifications and guarantees; parts lists with ordering numbers and suppliers, assembly drawings, recommended spare parts to keep on site; lubrication and routine maintenance requirements; schematic wiring and piping diagrams; calibration procedures and specifications; related data on instrumentation and control equipment; drive data; operation & maintenance data; equipment supplier's name & address; and other pertinent data as is applicable.
 - a. When the data submitted includes more than one model or item, the Contractor shall clearly mark the items and model that is being submitted for review.
 - b. Manuals shall be tailored for the contract work and be prepared by the Contractor. The manuals shall have a heavy plastic or fiberboard cover and contain all data associated with the equipment or system, as installed, including a copy of the material found by the Engineer to be in general accordance with the Drawings and Specifications. Manuals shall be printed on or be folded to 8-1/2 x 11 in. size whenever practical. Drawings shall be reduced, when practical, or provided in full size and placed in an envelope or pocket bound into the manual. The Contractor shall include clearly marked divider tabs to separate specification section equipment and to improve the ease of use. Provide a detailed Table of Contents, and use a manual title label identifying the contents of the manual. Label shall include "O & M Manual for [Project Name]", the General Contractor's Name, and the Year project was placed into service. Manuals shall be submitted in completed form and be approved by the Engineer not less than 30 days prior to the date of final acceptance.

1.10 CONSTRUCTION SCHEDULE

- A. Immediately after signing the Contract, each prime Contractor shall prepare a graphic construction schedule, indicating the work to be executed during each month and the rate of expected progress to secure completion on or before the project completion date. Copies of the construction schedule, upon which has been indicated the actual progress, shall be furnished to the Engineer with each requisition for payment.
- B. Should the rate of progress fall materially behind the scheduled rate of progress, and unless the delay is authorized by the Engineer in writing, each offending Contractor shall furnish additional labor, work overtime, or take other necessary means required to complete the work on or before the project completion date. No additional compensation beyond the set Contract price shall be paid for action taken or overtime expense incurred in maintaining scheduled progress.
- C. Each prime Contractor on the project shall give its progress schedule to the General Contractor for incorporation in a combined project schedule.
- D. The General Contractor shall prepare a combined Project Progress Schedule and shall update it monthly for presentation at project progress meetings. A copy of the combined Project Progress Schedule shall be submitted with the respective periodic estimate.
- E. All project schedules shall be on 11" x 17" or smaller size paper to facilitate ease of reproduction.

1.11 SCHEDULE OF VALUES

- A. Provide a detailed breakdown of the agreed Contract Sum showing values allocated to each of the various parts of the Work, as specified herein and in other provisions of the Contract Documents.
 A Schedule of values is required to be compatible with the "continuation sheet" accompanying applications for payment.
- B. Type dated schedule on 8 1/2 in. X 11 in. white paper; Contractor's standard forms and computer printouts will be considered for approval by Engineer upon Contractor's request. Identify schedule with Project title, Name & Address of Contractor, and date of submission.
- C. Schedule shall list separately the installed labor and material value of the component parts of the Work in sufficient detail to serve as a basis for computing values for progress payments during construction.
 - 1. Identify each line item with the number and title of the respective major section of the specifications.
 - Each item shall include a directly proportional amount of the Contractor's overhead and profit.
 - 3. For items where progress payments will be requested for stored materials, breakdown the value into the cost of the materials, delivered and unloaded; and the total installed value.
 - 4. For completed construction, subdivide as needed to identify costs for audit, inventory, insurance and replacement cost purposes.
- D. When so required by the Engineer, provide copies of the subcontracts or other data acceptable to the Engineer, substantiating the sums described.
- E. Use required means to assure arithmetical accuracy of the sums described.

1.12 INSURANCE CERTIFICATES

A. Submit a copy of the Contractor's current Workers' Compensation Certificate and all renewal Certificates until the date that Final payment is due. Coverage shall not lapse for any reason.

1.13 PRODUCT AND WORK ITEM WARRANTIES AND BONDS

A. Form of Submittals

- 1. Bind in commercial quality 8-1/2 x 11 inch three D side ring binders with durable plastic covers.
- Cover: Identify each binder with typed or printed title WARRANTIES AND BONDS, with title of Project; name, address and telephone number of Contractor [and equipment supplier]; and name of responsible company principal.
- 3. Table of Contents: Neatly type Table of Contents of the binder manual, with each item identified with the number and title of the specification section in which specified, and the name of Product or work item.
- 4. Separate each warranty or bond with index tab sheets keyed to the Table of Contents listing. Provide full information, using separate typed sheets as necessary. List Subcontractor, supplier, and manufacturer, with name, address, and telephone number of responsible principal.

B. Preparation of Submittals

- 1. Obtain warranties and bonds, executed in duplicate by responsible Subcontractors, suppliers, and manufacturers, within ten days after completion of the applicable item of work. Except for items put into use with Owner's permission, leave date of beginning of time of warranty until the Date of Substantial completion is determined.
- 2. Verify that documents are in proper form, contain full information, and are notarized.
- 3. Co-execute submittals when required.
- 4. Retain warranties and bonds until time specified for submittal.

C. Time of Submittals

- 1. For equipment or component parts of equipment put into service during construction with Owner's permission, submit documents within ten days after acceptance.
- 2. Make other submittals within ten days after Date of Substantial Completion, prior to final Application for Payment.
- 3. For items of Work for which acceptance is delayed beyond Date of Substantial Completion, submit within ten days after acceptance, listing the date of acceptance as the beginning of the warranty period.

PART TWO - PRODUCTS

N/A

PART THREE - EXECUTION

3.01 DISTRIBUTION

- A. Distribution of reviewed and approved submittals will be made by the Engineer in accordance with PART FOUR of the individual specifications if addressed there, otherwise distribution will be as follows:
 - 1. Information for Record One copy to Owner, Engineer, and Resident Project Representative.
 - 2. Review and Approval After finding to be in general accordance with the Drawings and Specifications, the Engineer will issue a Construction Bulletin and distribute copies to the Contractor (the number submitted for its needs); one copy each for Owner, Engineer, and Resident Project Representative.

3.02 PERFORMANCE OF WORK

A. Complete all work associated with submittals or required above.

PART FOUR - SPECIAL PROVISIONS

None

END OF SECTION

THIS PAGE INTENTIONALLY LEFT BLANK

TESTING LABORATORY SERVICES

PART ONE - GENERAL

1.01 SECTION INCLUDES

- A. Selection and payment.
- B. Contractor submittals.
- C. Laboratory responsibilities.
- D. Laboratory reports.
- E. Limits on testing laboratory authority.
- F. Contractor responsibilities.
- G. Schedule of inspections and tests.

1.02 RELATED SECTIONS

- A. Information Available to Bidders: Soil investigation data.
- B. General Conditions: Inspections, testing, and approvals required by public authorities.
- C. Section 01300 Submittals: Manufacturer's certificates.
- D. Section 01700 Contract Closeout: Project record documents.
- E. Individual Specification Sections: Inspections and tests required, and standards for testing.

1.03 REFERENCES

- A. ASTM C802 Practice for Conducting an Inter-laboratory Test Program to Determine the Precision of Test Methods for Construction.
- B. ASTM C1021 Practice for Laboratories Engaged in the Testing of Building Sealants.
- C. ASTM C1077 Practice for Laboratories Testing Concrete and Concrete Aggregates for Use in Construction and Criteria for Laboratory Evaluation.
- D. ASTM C1093 Practice for Accreditation of Testing Agencies for Unit Masonry.
- E. ASTM D290 Recommended Practice for Bituminous Mixing Plant Inspection.
- F. ASTM D3740 Practice for Evaluation of Agencies Engaged in Testing and/or Inspection of Soil and Rock as Used in Engineering Design and Construction.
- G. ASTM D4561 Practice for Quality Control Systems for an Inspection and Testing Agency for Bituminous Paving Materials.
- H. ASTM E329 Practice for Use in the Evaluation of Inspection and Testing Agencies as Used in Construction.
- I. ASTM E543 Practice for Determining the Qualification of Nondestructive Testing Agencies.
- J. ASTM E548 Practice for Preparation of Criteria for Use in the Evaluation of Testing Laboratories and Inspection Bodies.
- K. ASTM E699 Practice for Criteria for Evaluation of Agencies Involved in Testing, Quality Assurance, and

Evaluating Building Components in Accordance with Test Methods Promulgated by ASTM Committee E6.

1.04 SELECTION AND PAYMENT

- A. Include within the Contract Price an amount sufficient to cover all testing and inspecting required under this Section and other pertinent Sections of these Specifications, and to cover all testing and inspecting required by governmental agencies having jurisdiction and other tests and inspections as are directed by the Engineer.
- B. When initial tests requested by the Engineer indicate non-compliance with the Contract Documents, subsequent retesting occasioned by the non-compliance shall be performed by the same testing laboratory and the costs thereof shall be paid by the Contractor.
- C. Employment of testing laboratory in no way relieves Contractor of obligation to perform Work in accordance with requirements of Contract Documents.

1.05 QUALITY ASSURANCE

- A. Comply with requirements of ASTM C301, ASTM C425, ASTM D2412, ASTM C802, ASTM D2444, ASTM C1021, ASTM C1077, ASTM C1093, ASTM D290, ASTM D3740, ASTM D4561, ASTM E329, ASTM E543, ASTM E548, ASTM E699, and ACI 613, ASTM C42, ASTM C39, and all applicable reference standards in these specifications.
- B. Laboratory: Authorized to operate in State in which Project is located.
- C. Laboratory Staff: Maintain a full time registered Engineer or certified specialist on staff to review services.
- D. Testing Equipment: Calibrated at reasonable intervals with devices of an accuracy traceable to either National Bureau of Standards or accepted values of natural physical constants.

1.06 CONTRACTOR SUBMITTALS

- A. Prior to start of Work, submit testing laboratory name, address, and telephone number, and names of full time registered Engineer or specialist and responsible officer.
- B. Submit copy of report of laboratory facilities inspection made by Materials Reference Laboratory of National Bureau of Standards during most recent inspection, with memorandum of remedies of any deficiencies reported by the inspection.

1.07 LABORATORY RESPONSIBILITIES

- A. Test samples of mixes submitted by Contractor.
- B. Provide qualified personnel at site. Cooperate with Engineer and Contractor in performance of services.
- C. Perform specified inspecting, sampling, and testing of Products in accordance with specified standards.
- D. Ascertain compliance of materials and mixes with requirements of Contract Documents.
- E. Promptly notify Engineer and Contractor of observed irregularities or non-conformance of Work or Products.
- F. Perform additional inspection and tests required by Engineer.
- G. Attend pre-construction meetings and progress meetings.

1.08 LABORATORY REPORTS

- A. After each inspection and test, promptly submit two copies of laboratory report to Engineer, and to Contractor.
- B. Include:
 - 1. Date issued
 - Project title and number

- 3. Name of inspector
- 4. Date and time of sampling or inspection
- 5. Identification of product and specifications section
- 6. Location in the Project
- 7. Type of inspection or test
- 8. Date of test
- 9. Results of tests
- 10. Conformance with Contract Documents.
- C. When requested by Engineer, provide interpretation of test results.

1.09 LIMITS ON TESTING LABORATORY AUTHORITY

- A. Laboratory may not release, revoke, alter, or enlarge on requirements of Contract Documents.
- B. Laboratory may not approve or accept any portion of the Work.
- C. Laboratory may not assume any duties of Contractor.
- D. Laboratory has no authority to stop the Work.

1.10 CONTRACTOR RESPONSIBILITIES

- A. Deliver to laboratory at designated location, adequate samples of materials proposed to be used which require testing, along with proposed mix designs.
- B. Cooperate with laboratory personnel, and provide access to the Work and to manufacturers' facilities.
- C. Provide incidental labor and facilities:
 - 1. To provide access to Work to be tested
 - 2. To obtain and handle samples at the site or at source of Products to be tested
 - 3. To facilitate tests and inspections
 - 4. To provide storage and curing of test samples.
- Notify Engineer and laboratory 24 hours prior to expected time for operations requiring inspecting and testing services.

1.11 SCHEDULE OF INSPECTIONS AND TESTS

A. SOIL INSPECTION AND TESTING

- 1. Make required inspections and tests including, but not necessarily limited to:
 - a. Visually inspect on-site and imported fill and backfill, making such tests and retests as are necessary to determine compliance with the Contract requirements and suitability for the proposed purpose.
 - b. Make field density tests on samples from in-place material.
 - c. As pertinent, inspect the progress of excavating, filling and grading; make density tests at fills and backfills; and verify compliance with provisions of the Contract Documents and governmental agencies having jurisdiction.

2. Make and distribute necessary reports and certificates.

B. CONCRETE INSPECTING AND TESTING

1. Portland cement:

- Secure from the cement manufacturer Certificates of Compliance delivered directly to the concrete producer for further delivery directly to the testing laboratory.
- b. Require the Certificates of Compliance to positively identify the cement as to production lot, bin or silo number, dating and routing of shipment, and compliance with the specified standards.
- If so required by the Engineer, promptly provide such other specific physical and chemical data as requested.

2. Aggregate:

- a. Provide one test unless character of material changes, material is substituted, or additional test is requested by the Engineer.
- b. Sample from conveyer belts or batching gates at the ready-mix plant:
 - 1) Sieve analysis to determine compliance with specified standards and grading.
 - 2) Specify gravity test for compliance with specified standards.

3. Laboratory design mix:

- After approval of aggregate, and whenever character or source of material is changed, provide mix design in accordance with ACI 613.
- b. Provide designs for all mixes prepared by a licensed civil engineer.

4. Molded concrete cylinders:

- a. Provide three test cylinders for each 150 cubic yard, or fraction thereof, of each class of concrete of each day's placement.
- b. Test one cylinder at seven (7) days, one at twenty-eight (28) days, and one when so directed.
- c. Report the mix, slump, gauge, location of concrete in the structure and test results.
- d. Take specimens and make tests in accordance with the applicable ASTM standard specifications.

5. Core tests:

- a. Provide only when specifically so directed by the Engineer because of low cylinder test results.
- Cut from locations directed by the Engineer, securing in accordance with ASTM C42, and prepare and test in accordance with ASTM C39.

6. Placement inspections:

- a. On concrete over 2000 psi, provide continuous or other inspection as required by governmental agencies having jurisdiction.
- Throughout progress of concrete placement, make slump tests to verify conformance with specified slump.
- c. Using all required personnel and equipment throughout progress of concrete placement, verify that finished concrete surfaces will have the level or slope that is required by the Contract Documents.

C. CONCRETE REINFORCEMENT INSPECTING AND TESTING

- 1. Prior to use, test all reinforcement steel bars for compliance with the specified standards.
 - a. Material identified by mill test reports, and certified by the testing laboratory, does not require additional testing. Require the supplier to furnish mill test reports to the testing laboratory for certification.
 - b. Tag identified steel at the supplier's shop. When steel arrives at the job site without such tags, test it as unidentified steel.

2. Unidentified steel:

- a. Have testing laboratory select samples consisting of two (2) pieces of each size, each 18" long.
- b. Have the testing laboratory make one tensile test and one bend test for each 2-1/2 tons of fraction thereof of each size of unidentified steel.
- 3. Provide continuous inspection for all welding of reinforcement steel.

D. STRUCTURAL STEEL INSPECTING AND TESTING

- 1. Prior to use, test all structural steel for compliance with the specified standards.
 - a. Material identified by mill test reports and certified by the testing laboratory does not require additional testing. Require the supplier to furnish mill test reports to the laboratory for certification.
 - b. Tag identified steel at the supplier's shop. When steel arrives at the job site without such tags, test it as unidentified steel.

2. Unidentified steel:

a. Have testing laboratory make one tensile test and one bend test for each five (5) tons or fraction thereof of each shape and size of unidentified structural steel.

3. Shop Welding:

- a. Provide qualified testing laboratory inspector.
- b. On single pass welds, inspect after completion of welding and prior to painting.
- c. On multiple pass welds, and on butt welds with cover pass on the back side, provide continuous inspection.

4. Field welding:

a. Provide continuous inspection by a qualified testing laboratory inspector.

E. SEWER PIPE AND JOINT MATERIAL TESTING

1. Vitrified Clay Pipe

- a. Tests for clay pipe shall be made on four (4) specimens of each size and type of pipe as selected by the Engineer which pipe shall be furnished by the manufacturer. Tests shall be made by an independent testing laboratory approved by the Engineer and shall be at the Contractor's expense. Tests shall be made in accordance with current standards of ASTM C301 and ASTM C425.
- b. All clay sewer pipe shall be subject to inspection on the job by the Engineer. The purpose of the inspection shall be to cull and reject pipe that, independent of the physical tests, fails to conform to the requirements of these specifications.

2. PVC Pipe

- a. Test for PVC gravity sewer pipe shall be made by an independent testing laboratory, approved by the Engineer and shall be at the Contractor's expense.
- b. Drop Impact Test: Pipe (6" long section) shall be subjected to impact from a free falling tup (20 lb. Tup A.) in accordance with ASTM Method of Test D2444. No shattering or splitting shall be evident when the following energy is impacted.

Nominal Size	Ft Ibs.
4	150
6	210
8	210
10	220

- c. Pipe Stiffness: Minimum pipe stiffness (F/Y) at 5% deflection shall be 46 psi for all sizes when tested in accordance with ASTM Methods of Test D2412, "External Loading Properties of Plastic Pipe by Parallel Plate Loading."
- d. Joint Tightness: Two (2) sections of pipe shall be assembled in accordance with the manufacturer's recommendation. Joints shall be tested in accordance with ASTM D3212, "Joints for Drain and Sewer Plastic Pipe Using Flexible Elastomeric Seals."
- e. Flattening: There shall be no evidence of splitting, cracking or breaking when the pipe is tested as follows: Flatten specimen of pipe six (6) inches long between parallel plates in a suitable press until the distance between the plates is 40 percent of the outside diameter of the pipe. The rate of loading shall be uniform and such that the compression is completed within two to five (2-5) minutes.
- 3. C900 Pipe
 - a. Testing: See Section 02634 PVC PIPE (AWWA C900)
- 4. Ductile Iron Pipe
 - a. Testing: See Section 02625 DUCTILE IRON PIPE & FITTINGS
- F. WAIVER OF INSPECTION AND/OR TESTS
 - Specified inspections and/or tests may be waived only by the specific approval of the Engineer, and such
 waivers will be expected to result in credit to the Owner equal to normal cost of such inspection and/or test.

PART TWO - PRODUCTS

Not Used

PART THREE - EXECUTION

Not Used

PART FOUR - SPECIAL PROVISIONS

None

END OF SECTION



Designation: F 2164 - 02

Standard Practice for Field Leak Testing of Polyethylene (PE) Pressure Piping Systems Using Hydrostatic Pressure¹

This standard is issued under the fixed designation F 2164; the number immediately following the designation indicates the year of original adoption or, in the case of revision, the year of last revision. A number in parentheses indicates the year of last reapproval. A superscript epsilon (ϵ) indicates an editorial change since the last revision or reapproval.

1. Scope

- 1.1 This practice provides information on apparatus, safety, pre-test preparation, and procedures for conducting field tests of polyethylene pressure piping systems by filling with a liquid and applying pressure to determine if leaks exist in the system.
- 1.2 This practice does not address leak testing using a pressurized gas (pneumatic testing). For safety reasons, some manufacturers prohibit or restrict pneumatic pressure testing of their products. Failure during a pressure leak test can be explosive, violent, and dangerous, especially if a compressed gas is used. In a compressed gas test, both the pressure stress on the system and the energy used to compress the gas are released at a failure. Contact component manufacturers for information about testing with gas under pressure.
- 1.3 This practice does not apply to leak testing of non-pressure, gravity-flow, negative pressure (vacuum), or non-thermoplastic piping systems. For field-testing of plastic gravity flow sewer lines, see Test Method F 1417.
- 1.4 Values and information in parentheses are for informational purposes only.
- 1.5 This standard does not purport to address all of the safety concerns, if any, associated with its use. It is the responsibility of the user of this standard to establish appropriate safety and health practices and determine the applicability of regulatory limitations prior to use. Additional safety information is presented in Section 7 and throughout this standard.

2. Referenced Documents

- 2.1 ASTM Standards:
- D 1600 Terminology for Abbreviated Terms Relating to Plastics²
- F 412 Terminology Relating to Plastic Piping Systems³ F 1417 Test Method for Installation Acceptance of Plastic Gravity Sewer Lines Using Low-Pressure Air³

2.2 Other Documents:

PPI TR-4-PPI Listing of Hydrostatic Design Basis (HDB), Pressure Design Bases (PDB) and Minimum Required Strength (MRS) Ratings for Thermoplastic Piping Materials⁴

3. Terminology

- 3.1 Abbreviations and terms are in accordance with Terminology D 1600 and Terminology F 412 unless otherwise indicated.
 - 3.2 Definitions of Terms Specific to This Standard:
- 3.2.1 *authority having jurisdiction*, *n*—the organization, office, or individual responsible for "approving" equipment and installation, or a procedure.
- 3.2.1.1 Discussion—The term "authority having jurisdiction" is used in this practice in a broad manner since jurisdictions and "approval" agencies vary, as do their responsibilities. Where public safety is concerned, the "authority having jurisdiction" may be a federal, state, local, or other regional department or individual such as a Fire Chief, Fire Marshall, chief of a fire prevention bureau, labor department, building official, or others having statutory authority. For insurance purposes, an insurance inspection department, rating bureau, or other insurance company representative may be the "authority having jurisdiction." In many circumstances, the property owner or his authorized engineer or agent assumes the role of the "authority having jurisdiction"; at government installations, the commanding officer or departmental official may be the "authority having jurisdiction."
- 3.2.2 *approved*, *vt*—acceptable to the authority having jurisdiction.
- 3.2.3 pressure piping system, n—a piping system where all components in the system are pressure rated and intended for conveying a fluid under continuous internal pressure. (See also Terminology F 412, pressure pipe and non-pressure pipe.) To verify suitability for pressure service, consult the component manufacturer.

Note 1—PPI TR-4 provides information about stress ratings for some

Copyright © ASTM International, 100 Barr Harbor Drive, PO Box C700, West Conshohocken, PA 19428-2959, United States.

¹ This practice is under the jurisdiction of ASTM Committee F17 on Plastic Piping Systems and is the direct responsibility of Subcommittee F17.40 on Test Methods

Current edition approved Jan. 10, 2002. Published April 2002.

² Annual Book of ASTM Standards, Vol 08.01.

³ Annual Book of ASTM Standards, Vol 08.04

 $^{^4}$ Plastic Pipe Institute (PPI), 1825 Connecticut Ave. NW, Suite 680, Washington, DC 20009.

plastic materials and products.

- 3.2.4 restraint, n—temporary or permanent structural measures or devices which restrict, guide, prevent, or safely limit disjoining or movement of piping system components while the system is under pressure during testing or service conditions. Restraint may include backfill, anchors, thrust blocks, external clamps and tie rods (joint restraints), pipe guides, and so forth. Restraint means that if violent separation or failure occurs during the test, any movement of components or parts is sufficiently constrained such that damage or injury is prevented.
- 3.2.5 system design pressure, n—the limiting continuous internal pressure specified by the piping system designer. System design pressure may be less than the pressure ratings of components in the system. System design pressure may be limited by component pressure ratings, by code or application requirements, or by other restrictions.
- 3.2.6 *visible leakage*, *n*—the visible escape (drip, spray, stream, flow, and so forth.) of test liquid from the test section through components, joints, connections, appurtenances, and the like in the test section.

4. Summary of Practice

- 4.1 The section of the piping system to be tested is isolated from other parts of the system and restrained against movement to prevent catastrophic failure. Components that are not to be subjected to test pressure or could be damaged by test pressure are isolated or removed as necessary. Isolated components are vented to atmosphere. The test section is filled with the testing liquid, raised to the test pressure, and allowed to stabilize. The system is inspected or monitored for leakage, and then test pressure is relieved. If repairs or corrections are necessary, they are performed only when the test section is depressurized. If necessary, a retest is performed after a relaxation period. At the conclusion of an acceptable test, the test section may be placed in service. Purging and disposal of the test liquid from the test section may be necessary.
- 4.2 Acceptance is determined by the approval of the authority having jurisdiction.
- 4.3 The authority having jurisdiction may specify procedures or requirements for test liquid disposal or erosion control.

5. Significance and Use

- 5.1 If required by the authority having jurisdiction, hydrostatic pressure leak testing may be conducted to discover and correct leaks or faults in a newly constructed or modified polyethylene pressure piping system before placing the system in service. Leakage or faults usually occur at connections, joints, and mechanical seals where sealing under pressure is required. (Warning—Safety is of paramount importance when conducting hydrostatic pressure leak tests because testing under pressure may cause sudden violent rupture or failure.)
- 5.2 This practice uses a pressurized liquid to test for leaks. It does not verify if a piping material or a piping system design is suitable for pressure service. The suitability of a piping system for pressure service and its pressure rating or operating pressure is determined solely by its design and its installed components.

- 5.3 Systems that are not suitable for pressure testing should not be pressure tested. Such systems may contain lower pressure rated or non-pressure rated components that cannot be isolated from test pressure, or temporary caps or closures may not be practical. In these systems, leak inspections should be conducted during and after installation. Inspections typically include visual examination of joint appearance, mechanical checks of bolt or joint tightness, and other relevant examinations. See also Test Method F 1417.
- 5.4 Leakage Allowance—There is no leakage allowance for a section of heat-fusion joined polyethylene piping, because properly made heat fusion joints do not leak. See 7.6.1.
- 5.4.1 Other types of joints or connections in the system may have a leakage allowance. Contact the joint or connection manufacturer for information.
- 5.5 Expansion Allowance—When test pressure is applied, polyethylene pipe will expand slightly due to elasticity and Poisson effects. To compensate for expansion, make-up water is added during the initial expansion phase. The amount of make-up water (expansion allowance) will vary because expansion is not linear. This procedure compensates for expansion with an initial expansion phase, followed by a test phase. In the test phase, expansion is suspended by slightly reducing test pressure. See 9.6.
- 5.6 Poisson Effect—When test pressure is applied to plastic piping systems that have fully restrained joints (joints such as heat fusion, electrofusion, bolted flanges, and so forth.), diametrical expansion of the pipe may reduce the overall length of the fully restrained section. Poisson-effect length reduction may affect or cause disjoining in other contiguous sections that have partially restrained or non-restrained joints, such as bell-and-spigot joints, when such joints are in-line with the test section. To prevent Poisson-effect disjoining, take measures such as the installation of external joint restraints (diametrical clamps and tie-rods) on in-line non-restrained joints, installing in-line thrust anchors at the ends of the fully restrained section, or isolating the fully restrained test section from piping with non-restrained or partially restrained joints.
- Note 2—When a tensile stress is applied to a material, it will elongate in the direction of the applied stress, and will decrease in dimension at right angles to the direction of the applied stress. The ratio of decrease to elongation is the Poisson ratio. Under test pressure, piping materials will expand slightly in diameter and contract in length slightly according to the Poisson ratio of the material.

6. Apparatus and Equipment for Hydrostatic Procedures

- 6.1 General—Components such as caps, valves, blind flanges, manual or automatic air release devices, vents, and other devices that are used to isolate the test section from other parts of the system, to purge air from the system, and to isolate components that are not to be subjected to test pressure are generally needed.
- 6.1.1 Test section isolation and closure components are to be rated for pressures equal to or greater than the test pressure applied to the test section.
- 6.1.2 Although section isolation and closure components may only be connected to the test section for the duration of the test, the joint between the test section and a closure or isolation

component should be at least as strong as joints in the test section. Additional restraint may be required.

- 6.1.3 Air release devices should be located at all high points along the test section.
- 6.1.4 Excessively worn or deteriorated equipment is unsuitable and is not to be used.
- 6.2 Test Liquid—An adequate supply of a safe test liquid, such as water, is necessary. The test liquid should be of appropriate safety and quality so that the environment, system, test equipment, and disposal (if necessary) are not adversely affected.
- 6.2.1 Where an existing water supply is used to supply test water, protect the existing water supply from backflow contamination in accordance with local codes or as required by the authority having jurisdiction. Remove backflow protection and isolate the test section from the existing water supply before testing.
- 6.2.2 To estimate the quantity of test liquid needed to conduct the test, estimate the quantity of liquid needed to fill the test section, then add an appropriate excess quantity to account for pipe expansion and the possibility or leakage or retesting. Up to 40 % additional test liquid may be needed to account for the possibility of leakage or retesting.
- 6.2.3 The quantity of liquid needed to fill the internal volume of the pipe test section may be estimated using:

$$V_{gal} = 0.04 \times ID_{in}^{2} \times L_{ft}$$

$$V_{m^{3}} = 0.785 \times 10^{-6} \times ID_{mm}^{2} \times L_{m}$$
(1)

where:

 V_{gal} = pipe section volume, U.S. gal, ID_{in} = pipe inside diameter, in., L_{fr} = test section length, ft,

 V_{m^3} = pipe section volume, m³, ID_{mm} = pipe inside diameter, mm, and

 L_m = test section length, m.

- 6.3 Filling and Pressurizing Equipment—Liquid filling and pressurizing equipment such as pumps, and pressure regulating devices will usually be necessary. Filling equipment should be capable of filling the test section in a reasonable time against any elevation head pressure that may be present. Pressurizing equipment should be able to maintain the necessary test pressure in the test section and provide sufficient quantities of make-up test liquid for the duration of the test. Pressure regulating equipment should be capable of maintaining test pressure for the duration of the test.
- 6.3.1 Filling equipment and pressurizing equipment do not need to be the same equipment.
- 6.4 Pressure Monitoring—Use at least one calibrated pressure gage or sensor accurate to within two percent (2 %) of full scale. It is preferred that the gage or sensor full scale value not be more than twice the test pressure, and that scale graduations be no greater than two percent (2 %) of the full scale value. Using a valved tee, a gage cock for bleeding, a pressure snubber, and a duplicate, back-up pressure gage are recommended. A continuous pressure-recording device may be required.

- 6.4.1 Locate the test pressure gage or sensor to monitor test pressure at the lowest point in the test section. Pressure may be monitored at other points in the test section as well.
- Note 3—Test pressure is a combination of pump pressure and the height (head) of liquid in the pipeline. Therefore, test pressure is always monitored at the lowest elevation point in the section where pressure is highest. Test pressure will be lower at higher points in the section. If a minimum test pressure at higher elevations must also be met, select test sections so that the minimum test pressure is met at the higher elevation, but do not increase test pressure at the lowest point. Excessive test pressure can cause damage or pipeline failure.
- 6.5 Other equipment to connect the pump(s) to the test section and the test liquid supply, control the flow of test liquid, power the pump(s), connect the pressure gage(s) or sensor(s) to the test section, monitor pressure, and drain or purge the test liquid from the test section may also be necessary.

7. Specific Safety Precautions

- 7.1 This specific safety information is in addition to the safety information in other sections of this practice.
- 7.2 Always take precautions to eliminate hazards to persons near lines being tested. For the entire duration of the procedure, including filling, initial pressurization, time at test pressure, and depressurization, only persons conducting the test or inspecting the system being tested should be allowed near the section under test. These persons should be fully informed of the hazards of field pressure testing. All other persons should be kept a safe distance away.
- 7.3 The test section is to be supervised at all times during pressure testing.
- 7.4 Failure may result in sudden, violent, uncontrolled, and dangerous movement of system piping, or components, or parts of components.
- 7.5 Restraint Against Movement—Take measures to ensure that all parts of the section under test are restrained against movement if failure occurs. Such measures may include backfilling, anchoring, or other appropriate means.
- 7.5.1 Partial Backfilling During Testing—When underground connections, joints, and seals are to be exposed for observation during the test, use sufficient backfill material placed between the joints, and over the pipe to prevent movement, giving due consideration to restraining thrust forces. In particular, pipes connected to restrained joints that derive their stability from the interaction of the pipe and soil are to be backfilled prior to testing.
- 7.6 Leakage usually occurs at a connection, joint, or seal in the system. Depending upon the type of connection, joint, or seal, leakage may be seepage, spray, or a stream of internal test liquid.
- 7.6.1 When properly made, heat fusion joints in polyethylene pipe are as strong as the pipe and do not leak. Leakage at a fusion joint indicates a faulty joint that may rupture completely at any time. If leakage is observed at a fusion joint, move away immediately, and depressurize the test section.

8. Pre-Test Preparation and Set-Up

8.1 General:

- 8.1.1 Before testing, heat fusion joints are to be completely cooled. Mechanical joints are to be completely assembled with all necessary seals and all fasteners installed and tightened.
- 8.1.2 Flushing, pigging, or other means of cleaning the system to remove dirt and debris that may damage valves, regulators, and so forth, may be required before testing.
- 8.1.3 Allow concrete supports and anchors in the test section to cure until they have developed sufficient strength to withstand test pressure thrust forces.
- 8.1.4 Restrain all parts of the test section against movement in the event of failure. Temporarily remove, restrain, or isolate expansion joints and expansion compensators before starting.
- 8.2 Test Section—Testing may be conducted on the entire system, or on sections of the system. Test section size is determined by the capacity of the filling and pressurizing equipment. It is necessary to fill, pressurize, and test the section within the allotted overall time for the test. Equipment that has inadequate capacity may not be able to complete the test within allowable testing time limits. If so, use higher capacity test equipment, or test a smaller (shorter) section of the system.
- 8.3 *Test Temperature*—Polyethylene piping materials are typically pressure rated at 73°F (23°C). At higher temperatures, reduced pressure ratings and test pressures may be required. Contact pipe, fitting, or component manufacturers for assistance with elevated temperature pressure ratings.
- 8.4 *Maximum Test Pressure*—Maximum test pressure is designated by the authority having jurisdiction in accordance with 8.4.1-8.4.4.
- 8.4.1 The maximum test pressure for pressure-rated polyethylene piping is not to exceed $1.5 \times$ the system design pressure where lower pressure-rated components or devices are not present, or have been removed or isolated from the test section.
- 8.4.2 The maximum test pressure is not to exceed the pressure rating of the lowest pressure-rated component in the test section, where lower pressure-rated components or devices cannot be removed or isolated from the test section. Consult the component manufacturer for pressure ratings.
- Note 4—Lower pressure-rated components or devices may include components or devices such as pipe or fittings made from other plastics or metals, or appurtenances such as valves, hydrants, regulators, pressure relief devices, or the like, or some types of mechanical connections such as lower pressure-rated compression couplings or flanges with lower pressure-rated back-up rings.
- 8.4.3 Do not use higher test pressure even though some components in the test section may have a higher pressure rating.
- 8.4.4 To determine the maximum test pressure at elevated temperature, apply an elevated temperature system design pressure reduction per 8.3.
- 8.5 *Test Duration*—Test duration is limited for safety reasons and to prevent damage to the system. Per 7.2 and 7.3, access to systems under test is controlled for the duration of the test.
- 8.5.1 When the maximum test pressure is between system design pressure and $1.5 \times$ the system design pressure or at $1.5 \times$ the system design pressure, total testing time including

- the time required to pressurize, stabilize, hold test pressure, and depressurize should not exceed 8 h.
- 8.5.1.1 If retesting is necessary, the test section should be depressurized for 8 h prior to retesting.
- 8.5.2 When the maximum test pressure is the system design pressure or less, the total test time including time required to pressurize, stabilize, hold test pressure, and depressurize should be limited to a practical time period. See 7.2 and 7.3. (A test time of about 72 h or less is suggested.)
- 8.5.3 Before pressure is applied, examine test equipment and all connections to and in the test section to ensure that all are in proper operating condition and tightly connected.
- 8.5.4 Before pressure is applied, isolated components or devices are to be vented to atmosphere.
- 8.5.5 Before pressure is applied, disconnect or isolate and vent all low pressure filling lines and other low pressure items.

9. Hydrostatic Test Procedure

- 9.1 Use appropriate apparatus per Section 6, and water or an appropriate test liquid per 6.2.
- 9.2 Observe all safety precautions and specific safety precautions per Section 7.
- 9.3 Prepare and set-up the test section for hydrostatic pressure leak testing per Section 8.
- 9.4 Filling—Fill the test section slowly. Purge all air. Take all appropriate precautions to ensure that no air is trapped in the test section. (Warning—Entrapped air can result in an explosive, violent, and dangerous catastrophic failure because both the pressure stress on piping and the energy used to compress the entrapped air are released.)
- 9.4.1 To allow air to escape from the test section, flow velocities during filling should not exceed the capacities of air release devices or other openings used to release entrapped air. To avoid or limit transient pressure surges, the filling flow velocity should not exceed the design velocity of the piping system.
- 9.5 *Temperature Equalization*—Allow the test section and the test liquid to equalize to a common temperature.
- 9.6 Pressurizing—Initial Expansion Phase—When the test section is completely filled and purged of air, gradually increase pressure in the test section to the required test pressure.
- 9.6.1 If the test pressure cannot be attained, or if it takes an unreasonably long time to reach test pressure, there may be faults such as excessive leakage, entrapped air, or open valving, or the pressurizing equipment may be inadequate for the size of the test section. If such faults exist, discontinue pressurizing, and correct them before continuing.
- 9.6.2 Add make-up water as necessary to maintain maximum test pressure for 4 h.
- 9.7 *Test Phase*—Reduce test pressure by 10 psi (1.45 kPa) and monitor pressure for 1 h. Do not increase pressure or add make-up water.
- 9.8 Pass/Fail Criteria—If no visual leakage is observed, and pressure during the test phase remains steady (within 5 % of the test phase pressure) for the 1 h test phase period, a passing test is indicated.
- 9.9 Retesting—If retesting is necessary, depressurize the test section per 9.10 and correct any faults or leaks in the test

section. Do not attempt to correct faults or fix leaks while the test section is under pressure.

- 9.9.1 When maximum test pressure is between system design pressure and $1.5 \times$ system design pressure or at $1.5 \times$ the system design pressure, allow the test section to "relax" for at least 8 h before re-pressurizing. After the relaxation period, repeat the initial expansion and test phases per 9.6 and 9.7.
- 9.10 *Depressurization*—Depressurize the test section by reducing pressure or releasing test liquid at a controlled rate. Sudden depressurization can cause water hammer.
- 9.11 After the Test—Remove temporary closure and isolation devices from the test section. Depending upon the application, flushing, disinfecting, or draining may be necessary. Regulations and codes may restrict or require specific procedures for some post-test procedures such as test liquid draining and disposal.

10. Test Records

- 10.1 Information about the leak test may need to be recorded if required by the authority having jurisdiction. Documentation may include the following information:
 - 10.1.1 The test liquid.
 - 10.1.1.1 Backflow prevention devices, if used.

- 10.1.2 The weather conditions and ambient temperature at the site during the test.
 - 10.1.3 The test pressure.
 - 10.1.3.1 The type of test gages in the test section.
- 10.1.3.2 The placement of test gages in the test section, such as test gage location distances and elevations from the beginning of the section.
 - 10.1.3.3 Test gage calibration records.
 - 10.1.3.4 Test pressures recorded during the test.
- 10.1.3.5 Any adjustments made to test pressure for elevated temperature.
 - 10.1.4 The test duration.
- 10.1.5 A description of the test section length, elevations, and site location.
 - 10.1.6 A description of the test section components.
- 10.1.7 Description of any leaks or failures and the corrective actions taken.
 - 10.1.8 The date and time of day of the test.
 - 10.1.9 The identification of the party conducting the test.

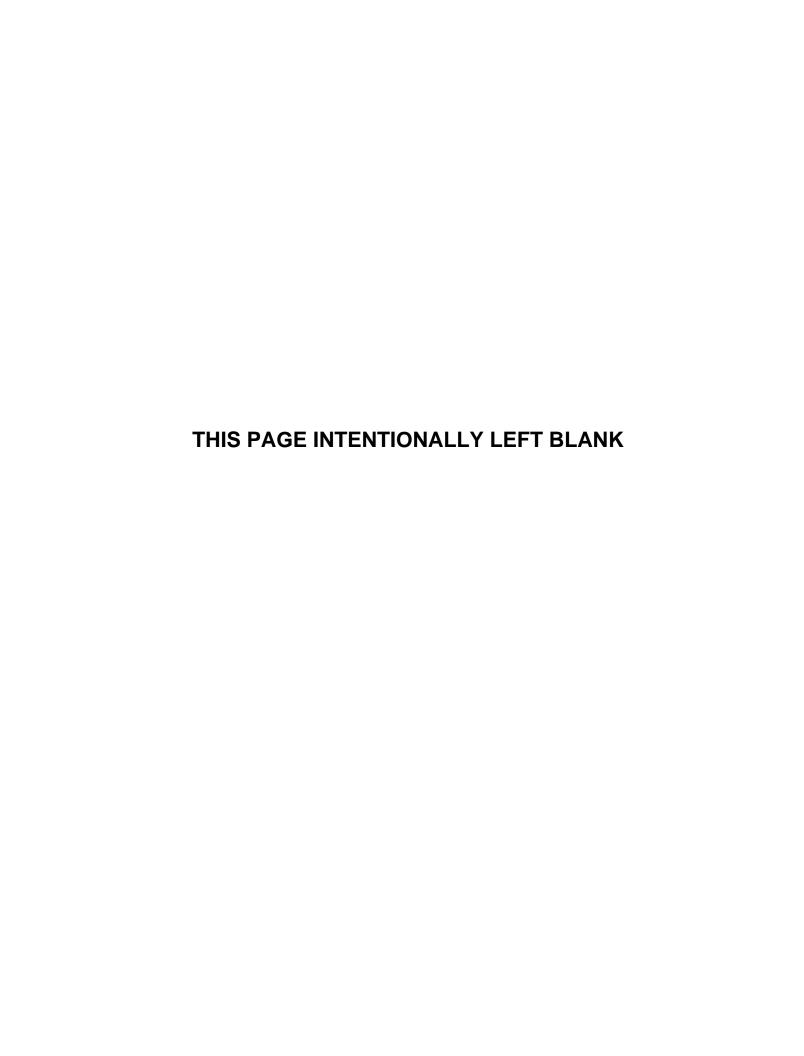
11. Keywords

11.1 field leak test; hydrostatic leak test; leak test; polyethylene pipe

ASTM International takes no position respecting the validity of any patent rights asserted in connection with any item mentioned in this standard. Users of this standard are expressly advised that determination of the validity of any such patent rights, and the risk of infringement of such rights, are entirely their own responsibility.

This standard is subject to revision at any time by the responsible technical committee and must be reviewed every five years and if not revised, either reapproved or withdrawn. Your comments are invited either for revision of this standard or for additional standards and should be addressed to ASTM International Headquarters. Your comments will receive careful consideration at a meeting of the responsible technical committee, which you may attend. If you feel that your comments have not received a fair hearing you should make your views known to the ASTM Committee on Standards, at the address shown below.

This standard is copyrighted by ASTM International, 100 Barr Harbor Drive, PO Box C700, West Conshohocken, PA 19428-2959, United States. Individual reprints (single or multiple copies) of this standard may be obtained by contacting ASTM at the above address or at 610-832-9585 (phone), 610-832-9555 (fax), or service@astm.org (e-mail); or through the ASTM website (www.astm.org).



TEMPORARY WORK FACILITIES AND PROJECT CONTROLS

PART ONE - GENERAL

1.01 DESCRIPTION

- A. Section 01500 specifies requirements related to preliminary work and temporary items, facilities, and control of the project Work including:
 - 1.02 Conformity with Drawings & Specifications (incl. Field Engineering)
 - 1.03 Cutting & Patching Existing Structures and Buried Improvements
 - 1.04 Maintenance of Existing Operations
 - 1.05 Cooperation of Contractor(s)
 - 1.06 Road Maintenance and Restoration
 - 1.07 Temporary Parking, Access Roads, and Paving of Trenches
 - 1.08 Maintaining Traffic & Utilities in Right-Of-Ways
 - 1.09 Barricades, Signs, Lights, & Site Safety
 - 1.10 Environmental Protection
 - 1.11 Night, Sunday and Holiday Work
 - 1.12 Specific Contractor Responsibilities

General Contractor Electrical Contractor Prime Contractors

- 1.13 Unauthorized Work
- 1.14 Use of Site
- 1.15 Use of Explosives
- 1.16 Construction Photographs
- 1.17 Construction Audio-Color Video Taping
- 1.18 Quality Assurance
- 3.01 Maintenance and Removal
- 3.02 Water Control
- 3.03 Erosion and Sediment Control
- 3.04 Notification of Utility Owners
- 3.05 Failure to Perform Section Provisions
- B. Other related Sections that may or may not be part of this project work include, Section 01410 Testing Laboratory Services, Section 01590 Field Offices, and others.

1.02 CONFORMITY WITH DRAWINGS & SPECIFICATIONS

- A. All Work shall conform to the lines, grades, cross sections, dimensions, and directions shown on the Drawings and specified unless altered by the Engineer. Alterations and deviations, as may be required or desired, shall be approved in writing by the Engineer.
- B. Field engineering shall be performed by Professional Engineers registered in the State of the project location. Surveying shall be performed by Professional Surveyors registered in the State of the Project location. Engineers and Surveyors, acceptable to the Engineer, shall submit Insurance Certificates giving evidence that they have current Errors and Omissions insurance coverage. The Contractor's Engineers and Surveyors shall,
 - Verify and protect all survey control and reference points before starting field construction work. Establish
 two or more permanent benchmarks on site that are referenced to established control points. Record
 benchmark location descriptions, with horizontal and vertical data, on Project Record Documents. If a
 survey control or reference point is disturbed, notify the Owner's Engineer prior to re-establishing. Any
 discrepancies shall be promptly reported to the Owner's Engineer for resolution.
 - 2. Establish and periodically verify elevations, lines, grades, and levels. Locate and lay out all improvements by surveying or other appropriate instruments. Verify that all proposed improvements are constructed on Owner's property and that dimensions, locations, angles, and elevations of the constructed work are in accordance with the Drawings. On unit price items, determine and certify quantities for payment requests.

C. Contractor shall maintain a set of Contract Documents solely for use as the Project Record Documents. The Project Record Documents shall note all deviations from the original bid documents and reflect actual constructed conditions. Contractor shall have said documents available at each progress meeting to verify that deviations are being recorded as they are encountered.

1.03 CUTTING & PATCHING STRUCTURES AND BURIED IMPROVEMENTS

- A. Where existing surface structures and buried improvements are shown on the Drawings, their location, depth, configuration, and dimensions are believed to be reasonably representative based on the data used in preparing the Drawings, but such representations are not guaranteed. Such improvements are shown for general informational purposes and shall not be construed to represent that in all cases, the improvements will be as shown on the Drawings.
- B. Where cutting and patching to structures or other buried improvements are noted or required, examine and assess existing conditions prior to commencing the Work, including elements subject to damage or movement during cutting and patching. Beginning to cut or patch shall be Contractor's acceptance of existing conditions.

1. PREPARATION

- a. Provide temporary supports to ensure structural integrity of the Work. Provide devices and methods to protect other improvements from damage.
- b. Provide protection from elements for areas that may be exposed by uncovering work.
- c. Maintain excavations safe and free of water.

2. CUTTING

- Execute excavation and backfill as required in accordance with Section 02220 and perform cutting and patching Work.
- b. Uncover work to install improperly sequenced work.
- c. Remove and replace defective or non-conforming work.
- d. Remove samples of installed work for testing when requested.
- e. Provide openings in the Work for the penetration of mechanical and electrical work, or for other purposes.
- f. Employ original installer or qualified equal to perform cutting for weather exposed and moisture resistant elements, and sight-exposed surfaces.
- g. Cut rigid materials using masonry saw, core drill, or other appropriate cutter. Pneumatic tools are not allowed without prior approval.

3. PATCHING

- a. Execute patching to complement adjacent Work.
- b. Fit products together so they properly integrate with other Work.
- c. Execute work by methods that avoid damage to other Work, and that will provide appropriate surfaces to receive patching and finishing.
- d. Employ original installer or qualified equal to perform patching for weather exposed and moisture resistant elements, and sight-exposed surfaces.
- e. Restore work with new products in accordance with requirements of Contract Documents.
- f. Fit work air and water tight to pipes, sleeves, ducts, conduit, and other penetrations through surfaces.

g. Refinish surfaces to match adjacent finish. For continuous surfaces, refinish to nearest intersection or natural break. For an assembly, refinish entire unit.

1.04 MAINTENANCE OF EXISTING OPERATIONS

A. The function of all critical existing piping systems, collection systems, treatment facilities, and pumping facilities shall be maintained throughout the construction of the Work. When construction requires interruption of any critical operation or function, the contractor(s) shall first seek written approval from the Owner through the Engineer. Unless approval is secured in writing to the contrary, the contractor(s) shall do whatever is required to maintain continuous operation of the existing systems and facility functions. This may require, but is not limited to bypass pumping, overland piping, temporary treatment units, auxiliary power, and supporting appurtenances. All interruptions shall be kept to a minimum.

1.05 COOPERATION OF CONTRACTOR(S)

- A. The contractor(s) shall plan and perform their work to minimize interference with the operation of the Owner, other contractors, utilities, or public facilities on or near the Work.
- B. The Owner reserves the right to perform other work by contract or otherwise, and to permit other public entities, utilities, or others to perform work on or near the Work site during the construction period. If a conflict arises that cannot be resolved by the conflicting parties, the Owner will determine when and how the Work will proceed. Claims for delay or inconvenience due to such other parties working on the site will not be considered.

1.06 ROAD MAINTENANCE & RESTORATION

- A. Temporary road paving shall be provided and maintained on all pavements disturbed by the Work. Where the Work site is a pumping, treatment, similar, or related facility, and suitable access roads for operating personnel and deliveries shall be provided and maintained, as required.
- B. Permanent pavement and final restoration shall be performed as the project approaches completion but no later than the last paving season prior to the Contract completion date.

1.07 TEMPORARY PARKING, ACCESS ROADS, AND PAVING OF TRENCHES

- A. The Contractor shall provide and maintain adequate temporary parking spaces at locations approved by the Engineer on or near the Work site. The parking spaces shall be used for the contractors' personnel and their visitors. Upon completion of the Work, remove and restore the disturbed area, as required.
- B. Construct temporary all-weather access roads, including bridges and culverts as necessary, to serve the construction area. Width and load bearing capacity of the roads shall be sufficient to provide low maintenance and safe unimpeded traffic flow during construction.
- C. Temporary paving, consisting of a gravel base and a 2-inch wearing course, shall be applied to all trench excavations in paved areas immediately after the excavation trench has been backfilled and compacted. Temporary paving shall be installed and maintained to the level of the surrounding roadway.

1.08 MAINTAINING TRAFFIC & UTILITIES IN RIGHT-OF-WAYS

- A. Where the Work is located on or in public streets, roads, or highways, the Contractor shall perform the work to minimize danger and inconvenience to the public. Roadways and pedestrian paths, affected by the construction work, shall be maintained and kept clean and safe. This includes providing free access to hospitals, schools, and other such facilities, and providing temporary driveways, bridges, stream crossings, and walkways as necessary.
- B. Emergency vehicle access shall be provided to the Work site and to adjacent property at all times. If the work requires closure to vehicle access, the Contractor shall notify and obtain the approval of the Engineer, fire, police, and emergency medical providers of such closure. Closure time shall be kept to a minimum.
- C. Provide free access to all fire hydrants, water valves, gas valves, traffic control panels, and other important utility improvements located on the site and along the line of the work.

D. Maintain gutters, waterways, and sewer systems affected by the work.

1.09 BARRICADES, SIGNS, LIGHTS & SITE SAFETY

- A. The Contractor shall employ guards for the work, when and as necessary to provide site safety. The Contractor shall erect and maintain such strong and suitable barriers, signs, and warning lights as will effectively prevent accidents and injury to people and property. Adequate lighting shall be maintained between the hours of one-half (1/2) hour before sunset and one-half (1/2) hour after sunrise.
- B. No excavation shall be left open for any significant period awaiting further work by the Contractor's forces or by others. Excavations shall be temporarily backfilled and resurfaced if applicable with a temporary pavement passable to traffic.
- C. In addition to other safety requirements, a fence at least four (4) feet high shall surround any excavation left open at the end of the day.
- D. The Contractor shall be responsible for complying with all local, State, and Federal regulations pursuant to maintaining traffic, safety notification, construction methods and obtaining all necessary construction permits.
- E. Construction safety measures shall comply with Department of Labor Occupational Safety and Health Regulations for Construction.

1.10 ENVIRONMENTAL PROTECTION

- A. When the Work includes an existing sanitary sewerage collection system or a treatment facility, the General Contractor shall be responsible for maintaining all sanitary and process flow streams, and plant functions. Provisions shall be made for the temporary piping, pumping, storage and/or disposal of flow streams during periods when the operation of the sewers or treatment facilities are hindered or disrupted by the Work.
- B. Provide on-site sanitary facilities for project workers.
- C. All prime contractors shall perform their work in such a manner as to eliminate all unnecessary noise, dust, and odors.
- D. Maintain all equipment in compliance with all standards as required by the Occupational Safety and Health Act
- E. Take whatever action is necessary and provide all labor, tools, equipment, and machinery to adequately handle all wastewater, surface, and flood flows that may be encountered during the performance of the work. At no time shall any contractor cause the discharge of untreated wastewater to the environment.
- F. It shall be the responsibility of each contractor to prevent or limit unnecessary loud noise and the pollution of air and water resulting from the construction operations.
- G. The Contractor shall perform work required to prevent soil from eroding or otherwise entering onto all paved areas and into natural watercourses, ditches, and public sewer systems, and to prevent dust attributable to the construction operations from entering the atmosphere.
- H. Construction sequencing shall be planned to minimize the size and time of exposure of disturbed areas. Scheduling of clearing, grading and stabilization shall reflect the construction capabilities of the Contractor as well as climate factors.
- I. Trenches shall be backfilled at the end of each working day. Backfilling shall be conducted in a manner appropriate to avoid accelerated erosion until temporary and/or permanent stabilization is affected.
- J. Dust from unpaved streets or parking areas and dust remaining after sweeping paved streets shall be controlled with calcium chloride dust palliative or as otherwise directed by the Engineer.
- K. Existing vegetation shall be protected as much as possible during construction.
- L. During construction, all contractors are prohibited from unnecessarily disturbing or uprooting trees and vegetation. Special care shall be taken so as not to disturb trees and vegetation along stream banks and in the

- vicinity of streams; dumping soil or debris into streams or on stream banks; changing the course of streams without encroachment permits; leaving coffer dams in streams; leaving temporary stream crossings for equipment; operating equipment in streams; or discharging silt laden water into streams.
- M. All stockpiled topsoil and fill materials shall be protected from soil erosion by the use of a filter fabric or straw bale barrier constructed around the perimeter of the stockpiled material. The stockpiled material shall not be placed within fifty feet of any stream or channel bank.
- N. Stockpiling excavated material shall not be allowed on roadways or right-of-ways unless written permission is received by the Contractor, and transmitted to the Owner, from the legislative agency or property owner responsible for the maintenance of the area where the material is to be stockpiled.
- O. All top soil, excavated from areas where cuts and fills are to be made, shall be stockpiled on a level area enclosed in an erosion barrier and stabilized for use after the final sub grade is completed.
- P. All disturbed unpaved areas that are to be exposed for more than thirty days shall be provided with a seed and mulch cover. The seed shall be a blend of 40% Kentucky bluegrass, 40% Creeping Red Fescue, and 20% Perennial Rye applied at a rate of 5 pounds per 1000 S.F. The seeding shall include a uniform application of 12-12-12 fertilizer applied at a rate of 20 pounds per 1000 square feet and covered by 1/4 inch of soil and straw mulch applied at a rate of three tons per acre or approved equal.
- Q. Mulch shall be used on all areas where temporary or final stabilization cannot be performed due to unfavorable weather conditions. Mulching materials shall be straw, wood, or wood cellulose fibers, or erosion control fabric in conformance with the requirements of the project specifications.
- R. All temporary and final plantings shall be maintained for thirty calendar days after all planting is complete and approved by the Engineer. Maintenance shall include necessary watering, weeding, cultivating, spraying and pruning to keep plant materials in a healthy growing condition, and to keep planted areas neat and attractive during the maintenance period. At the end of the maintenance period, all plant materials shall be in healthy growing condition.
- S. Final stabilization of all disturbed areas shall be performed in compliance with the project Specifications.
- T. Water containing suspended material from any part of the Contractor's operations shall be clarified before discharging to storm sewers, channels, or streams.
- U. The Contractor shall construct and maintain filters, sedimentation traps, or stilling basins with overflows to clarify waters containing suspended materials from fill areas, excavations, deep wells, well points, and disposal sites before discharging to drains or streams.
- V. The Contractor shall carry out cleanup, grading, seeding, planting and restoration of the work area as early as practical as the construction proceeds.
- W. After the construction is completed, the temporary paving and seeding shall be replaced with final paving and seeding as specified.
- X. If rodents are found to be present, provide appropriate rodent control.

1.11 NIGHT, SUNDAY AND HOLIDAY WORK

A. No work will be permitted at night, Sunday or legal holidays except in the case of emergency. Except for emergency work, the written authorization of the Engineer shall be required. Where no emergency exists, but the Contractor feels it advantageous to work at night, Sunday or legal holidays, the Contractor shall notify the Engineer at least two days in advance, requesting written permission. Any work performed during the absence of the Engineer will be done at the Contractor's risk and responsibility, and may be subject to rejection upon later inspection.

1.12 SPECIFIC CONTRACTOR RESPONSIBILITIES

A. The General Contractor shall provide all temporary water, heating, lighting, and power required to construct the Work that is not specifically specified to be provided by others, until such time as the Owner takes beneficial use of the work.

- 1. Pay all utility charges related to providing temporary electrical power and lighting that is required to construct the Work until the Work is placed into the beneficial service of the Owner.
- 2. Provide fuel for building/structure temporary heating, if any.
- 3. Provide temporary building or structure heat, heating equipment, and security lighting to protect the work until it is complete and ready for Owner's occupancy. Such equipment shall meet all requirements of the N.E.C., O.B.B.C. and the local codes for temporary construction services.
 - a. Any prime contractor that has special, out of the ordinary heating, lighting, or power requirements for the work of its trades, shall provide those special needs including any related equipment.
- 4. Provide Resident Engineer's Office (see Section 01590, if included in this project)
- 5. Project Sign (see Section 01580, if included in this project)
- Provide adequate water for drinking and for construction needs including supply lines as necessary to such locations that will expedite construction.
- 7. Provide and maintain barricades, signs, signal lights, fences, guards, flaggers and all other security and safety equipment required to protect the public, the Work, and the Owner's Work-related facilities and operations. Restrict entry to the Work site to authorized people and vehicles. Maintain, and make available to Engineer and Owner upon request, a log of workers and visitors.
- 8. Provide environmental protection
- 9. Provide temporary paving
- 10. Provide temporary construction required to maintain the operation of the existing facilities or existing facility function.
- 11. Provide temporary plugs, blind flanges, bulkheads, piping, connections, pumping, valves, sheeting, shoring, bracing, sanitary facilities, treatment process function, and similar work or items that may be needed while constructing the Work.
- 12. Provide a temporary Contractor's office located on the Work site until completion of the Contract. An authorized agent shall be present at all times while the work is in progress.
- 13. Provide all articles necessary for giving "First Aid to the Injured" on the job site. Maintain and display an adequate plan for the immediate removal and emergency treatment of anyone injured or who becomes critically ill on the work site.
- 14. Arrange for the installation of temporary electrical service for construction purposes as well as make provisions to adequately protect all transformers and any associated temporary power equipment throughout the course of construction.
- 15. Protect the Work against weather damage and the operations of other trades. The General Contractor shall be responsible for the proper use of all temporary wiring systems until they are removed.
- B. The Electrical Contractor shall provide all temporary electrical service and power distribution, except as specifically excluded, for the Work as called for herein or required.
 - 1. Provide, maintain, and remove when no longer needed, all temporary power service required to maintain all critical treatment processes and operations during the construction of the Work.
 - 2. Provide and maintain temporary power installations as required by all of the prime contractors for construction purposes (including extending temporary service from the utility supply to the various project construction areas). Required installations and maintenance includes general lighting, power, and telephone requirements; connections for temporary heat; and power installations and telephone hookups to the Engineer's field office and to all prime contractors' trailers and work sheds.

- 3. Power for any electric arc welding shall be excluded from the requirements for temporary power service. Power for any electric arc welding equipment shall be furnished complete by the contractor whose trades require the welding.
- 4. Provide power in accordance with the General Contractor's construction schedule.
- 5. Pay all utility charges for step down transformers, metering or other materials.
- 6. Provide at least one full-time electrician to satisfy temporary electrical service needs. The electrician shall be on site when any trade is working that requires temporary power. The electrician may be engaged in other phases of the Work while on site. When electrical services are required to serve the needs of other prime contractors outside of normal working hours, payment for the temporary power electrician shall be negotiated between the Electrical Contractor and the prime contractor(s) requiring the extended-time service.
- 7. Conform all electrical work for construction purposes to Federal and State (Ohio Safety Code IC-3) requirements as well as the requirements of the National Electrical Code. The cost to obtain and pay for required applications, permits and inspection pertaining to this work shall be included in the Electrical Contractor's bid.
- 8. Install temporary work in such a manner as not to interfere with the permanent construction. If interferences do occur, it shall be the responsibility of the Electrical Contractor to make such changes as may be required to overcome the interferences.
- Furnish and install not less than 200 watt lamps for general lighting, and all fuses as may be required for a
 complete job. Replacement of lamps, fuses, including that caused by theft, will be the responsibility of the
 Electrical Contractor throughout the life of the project.
- C. Any prime contractor that has special heating, lighting, or power requirements for the work of its trades, shall provide the special needs including any related equipment. Power for electric arc welding equipment shall be furnished complete by the trades requiring the welding. Each prime contractor shall provide and pay for its own extensions for lights or power tools beyond the receptacle outlets provided by the Electrical Contractor.
 - 1. Each prime contractor shall properly dispose of all debris removed or resulting from its work.

1.13 UNAUTHORIZED WORK

A. Work done beyond the lines shown on the Drawings, specified, or ordered; work done without required inspection; or any Extra work performed without written authorization will be considered unauthorized work and will not be paid for under the provisions of the Contract. Work so performed may be ordered removed at Contractor's expense.

1.14 USE OF SITE

- A. Owner will make a reasonable effort to accommodate the needs of the Contractor for his operation so long as his operation does not materially interfere with the safety or required operation of the site facilities.
- B. Where the work is to be constructed upon or within a temporary or permanent easement, the easement(s) shown on the Drawings will be secured by the Owner without cost to the Contractor. When the work is constructed in or within 10 feet of an easement, the Contractor shall adequately stake the easement limits and shall not enter upon or occupy any private property that it does not have a written agreement to do so.
- C. All improvements and surfaces disturbed by the Contractor's work shall be properly maintained during construction and be returned to their original or better condition upon completion of the project.

1.15 USE OF EXPLOSIVES

A. When the use of explosives is authorized by the Engineer, the storage, handling, protection methods, and firing of the explosives shall be performed only by people highly experienced in such work. The Contractor agrees and warrants that when explosives are used, all State laws, local ordinances, and applicable safety requirements will be strictly met. Contractor shall be responsible for all damage resulting from the use of the explosives.

1.16 CONSTRUCTION PHOTOGRAPHS

- A. Unless excluded in PART FOUR, provide photographs by an experienced photographer, acceptable to Engineer, of the site and construction throughout the progress of Work.
- B. Take photographs at least 15 days prior to each application for payment and as necessary to provide the clear, chronological record of construction steps performed in constructing the proposed facilities. Specifically, photographs shall document,
 - 1. Site clearing
 - 2. Excavations and buried pipe installations
 - 3. Foundations and below-ground structures
 - 4. Structural framing
 - 5. Enclosure of building
 - 6. Equipment
 - 7. All other work
 - 8. Final Completion
- C. Take the following photographs to evidence existing conditions when applicable,
 - 1. Interior views: From points that show all locations of proposed work.
 - 2. Exterior views:
 - a. To view each structure and/or all locations of utility and underground services, and to show all work adequately. The average distance between photograph shots along the route of a utility or underground service shall be 50 feet unless otherwise approved by the Engineer.
 - b. Include in photographic coverage all driveways, sidewalks, curbs, ditches, streets, landscaping, trees, shrubs, culverts, catch basins, retaining walls, visible utilities and building exteriors within the zones of influence.
- D. Take photographs of soil erosion and sedimentation controls on a routine basis.
- E. Prints requirements:
 - 1. Full color; three prints of each view; Smooth Paper Surface; High Contrast; Minimum size 4 inch x 6 inch
 - 2. Identify each print on back. Identify name of Project, contract number, phase, orientation of view, name and address of photographer, and photographer's numbered identification of exposure.
 - 3. Identify the date and time of print on front, lower right corner.
 - 4. Photographs shall be inserted into clear vinyl carrier sheets (8-3/8" x 11-3/16") chronologically in numerical order and bound in "D" ring type binders. Each binder shall contain an index identifying each photograph and coordinating it with its specific location.
- F. Digital Files:
 - 1. Deliver Digital Files on disk to Engineer with project record documents. Catalog and index digital files in chronological sequence; provide typed table of contents.
- G. Technique:
 - 1. Provide factual presentation.

2. Provide correct exposure and focus, high resolution and sharpness, maximum depth of field, and minimum distortion.

H. Views:

- Provide photographs from locations as necessary to provide diversified overall views of all the performed work from positions that are to remain accessible throughout the progress of the work
- 2. Consult with Engineer for instructions on specific views required.
- Deliver prints with each Application for Payment with transmittal letter specified under Section 01300.

1.17 CONSTRUCTION AUDIO- COLOR DIGITAL RECORDING

- A. Unless excluded in PART FOUR, provide audio-color digital video recording on DVD of the project construction site.
 - 1. Provide Pre-Construction, during construction and completion of construction videos of the construction site and existing facilities (interior and exterior) to be affected by the Work.

B. Quality Assurance

- 1. Secure the services of a professional videographer who is skilled and experienced in construction audiocolor video recording and whose work samples are acceptable to the Engineer.
- 2. Do not replace the videographer without the Engineer's written approval.

C. Submittals

- 1. Comply with pertinent provisions of Section 01300.
- 2. Except as otherwise directed and separately paid for, submit three copies of each audio-video DVD.

D. Preliminary Video Record

1. Prior to beginning construction, the General Contractor shall video the construction area to provide a true and accurate video record of the project site. The video shall be a high resolution DVD that will provide for a clear and concise picture playback and for "still" frame reviews.

E. System Description

- 1. Prior to the start of any construction activities, audio-video recording is required along water and sewer line routes, roadways, and at structures that will or may be affected by the work.
- 2. The recording equipment must be able to produce quality color pictures for the purpose of providing permanent documentation of existing condition of construction areas.
- 3. The video portion of the recording shall reproduce a bright, sharp, clear picture with accurate color, free from distortion, drop out, tearing or other forms of picture imperfection.
- 4. The audio portion of the recording shall be clear, at a proper volume, and free from distortion.

F. Product Data, Samples and Certificates

- 1. Submit product data on camera and type of DVD to be used, including name, make and model number.
- 2. Submit sample of work on a prior project, demonstrated for Engineer, to assure quality requirements.
- Submit written certificate that all requirements of the audio-video color recording were accomplished in accordance with this Section.

G. Equipment

- 1. Audio-Video Color DVD: Standard Full size 800mb DVD.
- 2. Camera: Video output from camera capable of producing a minimum of 300 lines of horizontal resolution at center with minimum light lag; produce optimum color imagery with a minimum of 7 foot-candles of illumination; provide a video signal-to-noise ratio of at least 49 Db; produce quality color picture of images at varying distances and angles as required for this project.
- 3. Alpha-Numeric Displays: Video recording must contain continuous display of simultaneously generated transparent digital information including date and time of recording, engineering stationing, name of street/easement/building, direction of travel, and viewing side.

H. Digital Recording

- 1. Investigate visually all areas prior to recording, making notation of features not readily visible on DVD. This would include, but not be limited to, culverts, catch basins, manholes, and any obstruction that may be partially buried.
- 2. Record all measurements including size, type, and condition of features observed during inspection.
- 3. All recording must be done during times of good visibility. No outside recording will be allowed during periods of visible precipitation or when ground is covered with snow, leaves or debris without written approval of Engineer.
- 4. Furnish all power for auxiliary lighting required to fill in shadow areas caused by trees, utility poles, road signs, and other such objects, as well as other conditions requiring artificial illumination in order to produce the proper detail and perspective on the recordings.
- 5. Do not exceed forty-eight (48) feet per minute (15 meter per minute) average rate of speed in the direction of travel during recording. Control direction of travel during recording. Control panning rates and zoom-in, zoom-out rates in a manner that produces clarity of subject during playback.
- 6. When conventional wheeled vehicle is used for recording, provide eight (8) foot (2.4 m) minimum camera lens to ground distance to insure proper perspective. In areas not accessible to conventional wheeled vehicles, provide coverage by walking or special conveyance but with the same requirement for recorded quality and content as specified herein.
- 7. Properly identify all DVD's and associated cases by number, location and project name under direction of the Engineer.
- 8. Begin each recording with the current date, project name, and municipality, general location and viewing side and direction of progress.
- 9. Conduct all recording in the presence of the Engineer unless waived by the Engineer. The Engineer or a person approved by the Engineer will conduct the audio portion.
- 10. Include recorded coverage of, but not limited to, all existing driveways, sidewalks, curbs, ditches (drainage pattern is of particular concern), streets (including full width paving condition), landscaping, trees, shrubbery, culverts, catch basins, headwalls, retaining walls, fences, visible utilities, and all building exteriors located within the zone of influence of construction. Of particular concern are existing faults, fractures, defects, or other imperfections. The term street is understood to mean street, highway, avenue, boulevard, road, alley, lane, driveway, parking lot, etc., and all adjacent areas within the possible zone of influence.
- 11. Houses and buildings to be identified both visibly and audibly by house or building number, when possible, in such a manner that the progress of the recording and the proposed route of construction may be located by reference to houses and buildings.
- 12. Record by audio-video all easements for the full width of permanent and temporary easements and all other adjacent areas within the zone of influence. Easements are understood to mean all areas not in streets that require recorded coverage by walking or other special conveyance as opposed to normal

wheeled conveyance in street areas. Also include in this coverage, areas that are intended to be used for construction access, storage or waste areas, and other Contractor activities.

Delivery of DVD's

- 1. Deliver DVD's to Engineer prior to construction work within area of influence.
 - a. DVD's must be submitted prior to the Contractor's request for the initial progress payment.
- 2. Supply with DVD's a record of the contents of each DVD on a run sheet identifying each segment in the tape by location; street or easement viewing side, traveling direction, engineering station; referenced to counter numbers. Include a report reviewing findings of visual inspection.
- 3. Furnish brief report and inventory of all DVD's completed, referenced by location and tape number.
- 4. All DVD's and written records must be delivered to the Engineer. This information becomes the property of the Owner.
- 5. The video expense shall be part of the Contractor's obligation.

J. Video Records of Sewers

- 1. All sewers installed under this contract shall be video recorded in accordance with the following at no additional cost to the Owner:
 - After cleaning, manhole sections shall be visually inspected by means of closed-circuit video. The
 inspection shall be done one manhole section at a time and the flow in the section being inspected
 will be suitably controlled.
 - b. The video camera used for the inspection shall be one specifically designed and constructed for such inspection. Lighting for the camera shall be suitable to allow a clear picture of the entire periphery of the pipe. The camera shall be operative in 100% humidity conditions. The camera, video monitor, and other components of the video system shall be capable of producing picture quality to the satisfaction of the Engineer.
 - c. The camera shall be moved through the line either direction at a moderate rate, stopping when necessary to permit proper documentation of the sewer's condition. In no case shall the video camera be pulled at a speed greater than 30 feet per minute. Manual winches, power winches, video cable, and powered rewinds or other devices that do not obstruct the camera view or interfere with proper documentation of the sewer conditions shall be used to move the camera through the sewer line. If, during the inspection operation, the video camera will not pass through the entire manhole section, the Contractor shall set up his equipment so that the inspection can be performed from the opposite manhole. If again, the camera fails to pass through the entire manhole section, the inspection shall be considered complete and no additional inspection work will be required.
 - d. When manually operated winches are used to pull the television camera through the line, telephones or other suitable means of communication shall be used to set up between the two manholes of the section being inspected to insure good communication between members of the crew.
 - e. Measurement for location of defects and lateral connections shall be above ground by means of a meter device. Marking on the cable, or the like, which would require interpolation for depth of manhole, will not be allowed. Accuracy of the distance meter shall be checked by use of a walking meter, roll-a-tape, or other suitable device. Accuracy shall be satisfactory to the Engineer.

2. Documentation shall be as follows:

a. Video Inspection Logs: Printed location records shall be kept by the Contractor that clearly shows the location in relation to an adjacent manhole of each infiltration point observed during inspection. In addition, other points of significance such as locations of building sewers, unusual conditions, roots, storm sewer connection, broken pipe, presence of scale and corrosion, and other discernible features will be recorded and a copy of such records will be supplied to the Owner.

- b. Photographs: Instant developing, 35 mm, or other standard-size photographs of the video picture of problems shall be taken by the Contractor upon request of the Owner's Representative, as long as such photographing does not interfere with the Contractor's operations.
- c. DVD Recording: The purpose of DVD recording shall be to supply a visual and audio record of problem areas of the lines that may be replayed. DVD recording playback shall be at the same speed that it was recorded.

1.18 QUALITY ASSURANCE

- A. Monitor quality control over suppliers, manufacturers, products, services, site conditions, and workmanship, to produce work of specified quality.
 - 1. Comply with manufacturers' instructions, including each step in sequence.
 - 2. Should manufacturers' instructions conflict with Contract Documents, request clarification from Engineer before proceeding.
 - 3. Comply with specified allowances and standards as minimum quality for the Work except where more stringent codes or specified requirements indicate higher standards or more precise workmanship.
 - 4. Perform work with people qualified to produce quality workmanship.
 - 5. Secure products in place with positive anchorage devices designed and sized to withstand stresses, vibration, physical distortion, or disfigurement.

B. Monitor Tolerances:

- Monitor tolerance control of installed products to produce acceptable quality Work. Do not permit tolerances to accumulate.
- 2. Comply with manufacturers' tolerances. Should manufacturers' tolerances conflict with Contract Documents, request clarification from Engineer before proceeding.
- 3. Adjust products to appropriate dimensions; position before securing in place.

C. Prepare Mock-Ups:

- 1. Tests will be performed under provisions identified in product specification sections.
- Assemble and erect specified items with specified attachment and anchorage devices, flashings, seals, and finishes.
- 3. Accepted mock-ups are representative of the quality required for the Work.
- 4. Where mock-up has been accepted by the Engineer and was specified to be removed; remove mock-up and clear area when directed to do so.

D. Manufacturers' Field Services and Reports:

- When specified in individual specification sections, require material or product suppliers or manufacturers
 to provide qualified personnel to observe site conditions, conditions of surfaces and installation, quality of
 workmanship, start-up of equipment, test, adjust and balance of equipment and as applicable, and to
 initiate instructions when necessary.
- 2. Submit qualifications of observer to Engineer 30 days in advance of required observations. Observer shall be subject to the approval of Engineer.
- 3. Report observations and site decisions or instructions given to applicators or installers that are supplemental or contrary to manufacturers' written instructions.
- 4. Submit a report in duplicate within 30 days of observation to Engineer for information.

E. Workers and Equipment:

- 1. The Contractor shall employ only competent and efficient workers for each type of work performed. Anyone employed on the Work that is deemed incompetent, disorderly, or who commits trespass upon public or private property adjacent to the work, shall be dismissed when the Engineer so orders. No one, so dismissed, shall be re-employed unless express permission is given by the Engineer. The methods, equipment, and appliances used and the labor employed on the work shall produce an Owner-acceptable quality finished product and shall be sufficient to complete the Contract within the specified time limit.
- 2. In hiring employees to perform work under this Contract, or any subcontract hereunder, no Contractor, Subcontractor, nor any person acting on their behalf shall discriminate against anyone performing work under this Contract, because of race, sex, creed, color or national origin.

PART TWO - PRODUCTS

2.01 Provide specified products as required.

PART THREE - EXECUTION

3.01 MAINTENANCE AND REMOVAL

- A. Maintain temporary facilities and controls as long as needed for safe and proper completion of the Work.
- B. Remove the temporary facilities and controls as rapidly as progress of the Work will safely permit, or as directed by the Engineer.

3.02 WATER CONTROL

- A. Grade site to drain. Maintain excavations free of water. Provide, operate, and maintain pumping equipment.
- B. Protect site from ponding or running water. Provide water barriers as required to protect site from soil erosion.

3.03 EROSION AND SEDIMENT CONTROL

- A. Plan and execute construction by methods to control surface drainage from cuts and fills, from borrow and waste disposal areas. Prevent erosion and sedimentation.
- B. Minimize amount of bare soil exposed at one time.
- C. Provide temporary measures such as berms, dikes, and drains, to prevent or control water flow.
- D. Construct fill and waste areas by selective placement to avoid erosive surface silts or clays.
- E. Periodically inspect earthwork to detect evidence of erosion and sedimentation; promptly apply corrective measures.
- F. Site clearing and grubbing shall not commence until such time that the contractor is prepared to start construction. Remove only those trees, shrubs, and grasses that must be removed for construction; protect the remainder to preserve aesthetic, habitat, and erosion control values. Install sedimentation controls immediately following access and site clearing and maintain them in effective operating condition during construction until final seeding and site restoration occurs.
- G. Construct diversion channels when required to collect runoff and prevent silt and other eroded materials from entering local drainage courses. Diversion channels will flow to temporary sediment basins, and are to be stabilized through seeding, riprap, or lining with plastic.
- H. Silt fences shall be trenched six to twelve inches deep, the fabric laid in the trench and the soil properly backfilled into the trench to prevent undercutting.

- I. Straw bales shall be trenched a minimum of four inches deep and placed on their ends with the binding material off the ground. Drive two stakes through the bales and into the ground 1-1/2' to 2' deep to secure the bale. Fill the spaces between the bales with loose straw, and properly backfill the trench with soil.
- J. Where a trench excavation occurs parallel to a waterway, a vegetated barrier shall be maintained between the stream and the construction area. All trench soils shall be stockpiled on the side of the trench away from the waterway, and a line of silt barriers established along the edge of construction on the contour between the trench and the waterway.
- K. Any disturbed area that will not be actively under construction for a period of 30 days or more shall be stabilized immediately by seeding and mulching or by anchored straw mulch.
- L. Storm sewer inlets shall be surrounded with silt barriers to prevent silting.
- M. Slopes exceeding 15 percent or that tend to be unstable shall be provided special treatment such as water diversion berms, sod, jute blankets, or excelsior blankets.
- N. If work is suspended for any reason, the contractor shall maintain the soil erosion and sedimentation controls in good operating condition during the suspension of the work. When seasonal conditions permit and the suspension of work is expected to exceed 30 days, the Contractor shall seed, fertilize, and mulch all disturbed areas left exposed when the work is suspended.

3.04 NOTIFICATION OF UTILITY OWNERS

- A. Not less than five (5) days in advance of commencing excavation, notify in writing all utility companies, such as gas, water, electric power, transmission, cable, and telephone, which have installations that could be disturbed by the Work; and make proper provisions for locating, removing, relocating, or otherwise protecting said installations. Make additional utility company contacts and provisions to locate and protect utility company installations, as necessary, as the Work progresses.
- B. Unless shown on the Drawings or otherwise specified to be removed, protect or relocate all active utility installations or improvements encountered by the Work. Service interruptions should be avoided whenever possible but when unavoidable, interruptions should be kept to a minimum. In such cases, promptly notify all those affected
- C. If a utility installation or improvement is damaged, promptly notify those affected, repair or replace to utility standards. Restore service as soon as possible at no additional cost to Owner
- D. If existing utilities are found to interfere with the permanent facilities being constructed under this Section, immediately notify the Engineer and secure appropriate instructions.
- E. Do not proceed with the permanent relocation of utilities until written instructions are received from the Engineer.

3.05 FAILURE TO PERFORM SECTION PROVISIONS

A. If the Contractor fails to comply with the provisions of this Section, the Owner may, but is not obligated to, cause the unperformed provisions to be completed and deduct the related cost of such work from any monies due the Contractor. If Owner causes unperformed work to be completed, it shall in no way release the Contractor from his liability for the safety of the public and the work.

PART FOUR - PROJECT SPECIFIC REQUIREMENTS

- 4.01 Photographs are NOT required.
- 4.02 Audio-Color Videotaping is NOT required.

END OF SECTION

PART ONE - GENERAL

1.01 DESCRIPTION

A. Work included: Throughout the construction period, maintain the buildings and site in a standard of cleanliness as described in this Section.

B. Related work:

- 1. Documents affecting work of this Section include, but are not necessarily limited to, General Conditions, Supplementary Conditions, and the other Sections in the Specifications.
- 2. In addition to standards described in this Section, comply with requirements for cleaning as described in pertinent other Sections of these Specifications.

1.02 QUALITY ASSURANCE

- A. Conduct daily inspections, and more often if necessary, to verify that requirements for cleanliness are being met.
- B. In addition to the standards described in this Section, comply with pertinent requirements of the Engineer and the governmental agencies having jurisdiction.

PART TWO - PRODUCTS

2.01 CLEANING MATERIALS AND EQUIPMENT

A. Provide required personnel, equipment, and materials needed to maintain the specified standards of cleanliness.

2.02 COMPATIBILITY

A. Use only the cleaning materials and equipment that are compatible with the surface being cleaned, as recommended by the manufacturer of the material.

PART THREE - EXECUTION

3.01 PROGRESS CLEANING

A. General:

- 1. Retain stored items in an orderly arrangement allowing maximum access, not impeding traffic or drainage, and providing required protection of materials.
- 2. Do not allow accumulation of scrap, debris, waste material, and other items not required for construction of this Work.
- 3. At least twice each month, and more often if necessary, completely remove all scrap, debris, and waste material from the job site.
- 4. Provide adequate storage for all items awaiting removal from the job site, observing requirements for fire protection and protection of the environment.

B.Site:

- 1. Daily, and more often if necessary, inspect the site and pick up all scrap, debris, and waste material. Remove such items to the place designated for their storage.
- Weekly, and more often if necessary, inspect all arrangements of material stored on the site. Restack, tidy, or otherwise service arrangements to meet the above requirements.
- 3. Maintain the site in a neat and orderly condition at all times.

C. Structures:

- 1. Weekly, and more often if necessary, inspect the structures and pick up all scrap, debris, and waste material. Remove such items to the place designated for their storage.
- 2. Weekly, and more often if necessary, sweep interior spaces clean.
 - a. "Clean", for the purpose of this subparagraph, shall be interpreted as meaning free from dust and other material capable of being removed by use of reasonable effort and a hand-held broom.
- 3. As required preparatory to installation of succeeding materials, clean the structures or pertinent portions thereof to the degree of cleanliness recommended by the manufacturer of the succeeding material, using equipment and materials required to achieve the necessary cleanliness.
- 4. Following the installation of finish floor materials, clean the finish floor daily (and more often if necessary) at all times while work is being performed in the space in which finish materials are installed.
 - a. "Clean", for the purpose of this subparagraph, shall be interpreted as meaning free from foreign material that, in the opinion of the Engineer, may be injurious to the finish floor material.

3.02 FINAL CLEANING

- A. "Clean", for the purpose of this Article, and except as may be specifically provided otherwise, shall be interpreted as meaning the level of cleanliness generally provided by skilled cleaners using commercial quality building maintenance equipment and materials.
- B. Prior to Completion of the Work, remove from the job site all tools, surplus materials, equipment, scrap, debris, and waste. Conduct final progress cleaning as described above.

C. Site:

1. Exterior:

- Inspect exterior surfaces and remove all traces of soil, waste materials, smudges, and other foreign matter.
- b. Remove all traces of splashed materials from adjacent surfaces.
- c. If necessary to achieve a uniform degree of cleanliness, hose down the exterior of the structure.
- d. In the event of stubborn stains not removable with water, the Engineer may require light abrasive blasting or other cleaning at no additional cost to the Owner.

2. Interior:

- a. Inspect interior surface and remove all traces of soil, waste materials, smudges, and other foreign matter.
- b. Remove all traces of splashed material from adjacent surfaces.
- c. Remove paint droppings, spots, stains, and dirt from finished surfaces.

- 3. Glass: Clean inside and outside.
- E. Schedule final cleaning as approved by the Engineer to enable the Owner to accept a completely clean Work.

PART FOUR - SPECIAL PROVISIONS

None

END OF SECTION

THIS PAGE INTENTIONALLY LEFT BLANK

PART ONE - GENERAL

1.01 SECTION CONTENTS

A. This Section describes the requirements for preparing Maintenance Manuals and submitting related data.

1.02 RELATED SECTIONS

A. Other related Sections that may be included in the Specifications include, but are not limited to Section 01300 - Submittals; Section 01500 - Temporary Work and Project Controls; Section 01011 - Project Administration and individual Specifications Sections.

1.03 QUALITY ASSURANCE

A. Instructions and data shall be prepared by personnel experienced in the operation and maintenance of the described products.

1.04 FORMAT

- A. Prepare data in the form of an instructional manual.
- B. Binders: Use commercial quality, 8-1/2 x 11 inch, three D side ring, with capacity expansion binders and durable plastic covers; 4 inch maximum ring size. When multiple binders are used, correlate data into related consistent groupings.
- C. Cover: Identify each binder with typed or printed title OPERATION AND MAINTENANCE INSTRUCTIONS; identify title of Project; identify subject matter of contents.
- D. Provide a tabbed index for each separate product and system. Include typed description of product and major components or parts of equipment.
- E. Text: Provide Manufacturer's printed data, or typewritten data on 24-pound paper.
- F. Drawings: Provide with reinforced punched binder tab. Bind in with text; fold larger drawings to size of text pages.
- G. Contents: Prepare a Table of Contents for each volume, with each Product or system description identified, in three parts as follows:
 - 1. Part 1: Directory, listing names, addresses, and telephone numbers of Architect/Engineer, Contractor, Subcontractors, and major equipment suppliers.
 - 2. Part 2: Operation and maintenance instructions, arranged by process flow and subdivided by specification section. For each category, identify names, addresses, and telephone numbers of Subcontractors and suppliers. Provide the following:
 - a. Significant design criteria.
 - b. List of equipment.
 - c. Parts list for each component.
 - d. Operating instructions.
 - e. Maintenance instructions for equipment and systems.
 - f. Maintenance instructions for [special] finishes, including recommended cleaning methods and materials, and special precautions identifying detrimental agents.
 - 3. Part 3: Project documents and certificates, including the following:
 - a. Shop drawings and product data.
 - b. Air and water balance reports.
 - c. Certificates.

d. Photocopies of warranties and bonds.

1.05 CONTENTS, EACH VOLUME

- A. Table of Contents: Provide title of Project; names, addresses, and telephone numbers of Engineer, Subconsultants, and Contractor with name of responsible parties; schedule of products and systems, indexed to content of the volume.
- B. For Each Product or System: List names, addresses and telephone numbers of Subcontractors and suppliers, including local source of supplies and replacement parts.
- C. Product Data: Mark each sheet to clearly identify specific products and component parts, and data applicable to installation. Delete inapplicable information.
- D. Drawings: Supplement product data to illustrate relations of component parts of equipment and systems, to show control and flow diagrams. Do not use Project Record Documents as maintenance drawings.
- E. Typed Text: As required to supplement product data. Provide logical sequence of instructions for each procedure, incorporating manufacturer's instructions specified in Section 01500.
- F. Warranties and Bonds: Bind in copy of each. As specified in Section 01300.

1.06 MANUAL FOR MATERIALS AND FINISHES

- A. Building Products, Applied Materials, and Finishes: Include product data, with catalog number, size, composition, and color and texture designations. Provide information for re-ordering custom manufactured Products.
- B. Instructions for Care and Maintenance: Include manufacturer's recommendations for cleaning agents and methods, precautions against detrimental agents and methods, and recommended schedule for cleaning and maintenance.
- C. Moisture Protection and Weather Exposed Products: Include product data listing applicable reference standards, chemical composition, and details of installation. Provide recommendations for inspections, maintenance, and repair.
- D. Additional Requirements: As specified in individual Product specification sections.
- E. Provide a listing in Table of Contents for design data, with tabbed flysheet and space for insertion of data.

1.07 MANUAL FOR EQUIPMENT AND SYSTEMS

- A. Each Item of Equipment and Each System: Include description of unit or system, and component parts. Identify function, normal operating characteristics, and limiting conditions. Include performance curves, with engineering data and tests, and complete nomenclature and model number of replaceable parts.
- B. Panel board Circuit Directories: Provide electrical service characteristics, controls, and communications; typed or by label machine.
- C. Include color-coded wiring diagrams as installed.
- D. Operating Procedures: Include start-up, break-in, and routine normal operating instructions and sequences. Include regulation, control, stopping, shut-down, and emergency instructions. Include summer, winter, and any special operating instructions.
- E. Maintenance Requirements: Include routine procedures and guide for trouble-shooting; disassembly, repair, and reassembly instructions; and alignment, adjusting, balancing, and checking instructions.
- F. Provide servicing and lubrication schedule, and list of lubricants required.
- G. Include manufacturer's printed operation and maintenance instructions.
- H. Include sequence of operation by controls manufacturer.

- I. Provide original manufacturer's parts list, illustrations, assembly drawings, and diagrams required for maintenance.
- J. Provide control diagrams by controls manufacturer as installed.
- K. Provide Contractor's coordination drawings, with color-coded piping diagrams as installed.
- L. Provide charts of valve tag numbers, with location and function of each valve, keyed to flow and control diagrams.
- M. Provide list of original manufacturer's spare parts, current prices, and recommended quantities to be maintained in storage.
- N. Include test and balancing reports as specified in Section 01500.
- O. Additional Requirements: As specified in the individual Product specification sections.
- P. Provide a listing in Table of Contents for design data, with tabbed, indexed and space for insertion of data.

1.08 INSTRUCTION OF OWNER PERSONNEL

- A. Before final inspection, instruct Owner's designated personnel in operation, adjustment, and maintenance of products, equipment, and systems, at agreed upon times.
- B. For equipment requiring seasonal operation, perform instructions for other seasons within six months.
- C. Use operation and maintenance manuals as basis for instruction. Review contents of manual with personnel in detail to explain all aspects of operation and maintenance.
- D. Prepare and insert additional data in Operation and Maintenance Manual when need for such data becomes apparent during instruction.

1.09 SUBMITTALS

- A. Submit two copies of preliminary draft or proposed formats and outlines of contents before start of Work. Engineer will review draft and return one copy with comments.
- B. For equipment, or component parts of equipment put into service during construction and operated by Owner, submit documents within ten days after acceptance.
- C. Submit 1 copy of completed volumes 15 days prior to final inspection. This copy will be reviewed and returned after final inspection, with Engineer comments. Revise content of all document sets as required prior to final submission.
- D. Submit two sets of revised final volumes in final form within 10 days after final inspection.

PART TWO - PRODUCTS

Not Used

PART THREE - EXECUTION

Not Used

PART FOUR - SPECIAL PROVISIONS

None

END OF SECTION

THIS PAGE INTENTIONALLY LEFT BLANK

PART ONE - GENERAL

1.01 SCOPE

A. It is the intent of this item that the Contractor shall furnish all of the equipment, labor, and materials necessary to remove all partitions, walls, floors, and miscellaneous equipment and structures from the demolition sites as shown on the Contract Drawing, listed in the specifications herein, or as described by the Engineer.

1.02 PROTECTION

- A. The Contractor shall exercise all necessary precaution to protect adjacent properties and roadways from falling debris and material during the demolition process. All necessary barricades to protect pedestrians and vehicular traffic shall be installed.
- B. Structures shall be removed in such a manner as not to damage portions of the existing structure which are to remain in place.
- 1.03 REMOVAL OF DOORS, WINDOWS, PARTITIONS AND WALLS
 - A. The Contractor shall be responsible for the removal of existing doors, and windows as indicated on the Drawings.
 - B. All partitions and walls shall be removed.

1.04 EXCAVATION AND REMOVAL OF CONCRETE

- A. The Contractor shall be responsible for the excavation and removal of concrete floor slabs.
- B. Removal of existing slabs shall end at an existing joint or a sawed joint. Sawed joints shall be straight, neat and free from chipped or damaged edges.
- C. For removal of reinforced concrete, the depth of saw cut shall be sufficient to cut the steel.
- D. Extreme care shall be used when removing existing concrete from around reinforcing steel which must be used for securing new concrete. If this reinforcing steel is damaged, the Contractor shall remove additional existing concrete until sufficient existing reinforcing steel is exposed to provide adequate imbedment length in the new concrete, as approved by the Engineer.
- E. Live sewers connected to structures removed or abandoned shall be rebuilt through the area with new pipe. Sewer flow shall be maintained between removal and replacement operations. Abandoned sewers shall be sealed and made watertight with approved precast stoppers or masonry bulkheads.

1.05 SCHEDULE

A. Demolition shall be scheduled and performed in strict conformance with these specifications and in a manner which will insure no interruption of laboratory procedures. A final schedule of demolition work shall be submitted and schedule shall follow demolition outline as determined by Engineer. No demolition work shall commence until the Engineer's approval of date and time for the specific operation is in the hands of the Contractor.

1.06 OWNERSHIP AND DISPOSAL OF MATERIALS

- A. All salvaged material shall become the property of the Contractor.
- B. All material shall be removed from the site and legally disposed of.
- 1.07 ASBESTOS CONTAINING DEMOLITION DEBRIS

- A. The contractor must at all time keep the debris pile wet to limit the generation of dust and potential airborne contaminants.
- B. The contractor is responsible for obtaining any required local or county demolition permits, and preparing and submitting the required 10-day notification of demolition/renovation activities to the Ohio EPA. (This will require that the debris pile be inspected by a Certified Asbestos Hazard Evaluation Specialist, since they are required to be identified on the Ohio EPA notification form.)
- C, The contractor will remove all debris and dispose of all non-recyclable materials at an approved construction and demolition debris landfill, permitted by the Ohio EPA. The contractor is expected to identify to the Village the destination facility for the debris to be removed from the site. Use of the debris removed from the site as "fill" at another unlicensed or unpermitted facility is not permitted.
- D. Trucks leaving the site must have loads secured and contained (i.e., tarped) to assure no generation of dust or loss of debris during transportation. While the debris must be kept wet during loading, the contractor is to assure that transport vehicles do not leak water to streets and public thoroughfares in amounts that are unacceptable to the Village.
- E. The contractor will be responsible for testing any potentially friable ACM (asbestos containing material) encountered during removal of the debris pile. Any potentially friable ACM encountered during removal of the debris pile must immediately be saturated with water to limit the potential for generation of airborne asbestos fibers. The Village will permit temporarily "setting aside" potentially friable ACM during the testing period, provided such materials are kept wet at all times, and are kept covered or otherwise protected from wind, rain, or incidental contact with machinery used in removal of the debris pile. Ultimately, the contractor will be responsible for the abatement and proper disposal of any friable ACM in accordance with all applicable Ohio EPA and/or Ohio Department of Health regulations.
- F. Water is available_and_will be used to control fugitive dust during the work. The contractor is responsible for tap-in fees and water bills.
- G. The Village reserves the right to have an environmental representative on-site at all times during debris removal to inspect the work, and report to the Village's project manager any irregularities.
- H. The contractor will have a person on-site at all times during debris removal that satisfies the training requirements to meet the definition of a "responsible person" as that term is used in Ohio EPA and Ohio Department of Health asbestos regulations.

PART TWO - PRODUCTS

Not Used

PART THREE - EXECUTION

Not Used

PART FOUR - SPECIAL PROVISIONS

None

END OF SECTION

DIVISION 2

SITE WORK



PART ONE GENERAL

1.01 DESCRIPTION

A. Work Included: Grubbing, scalping and otherwise clearing of the construction site in accordance with the drawings and as specified herein or ordered.

B. Related Work:

- 1. Including but not limited to the General Conditions, Supplementary Conditions and Sections of Division 1.
- 2. All applicable Divisions of the Technical Specifications.

C. Definitions:

- Clearing is defined as the removal of trees, stumps, bushes, timber, rubbish and any other vegetation, walkway or retaining walls, or debris as necessary to accommodate new construction or recontouring of site. Clearing also involves the removal of fences walls, guard posts, guardrail, signs and other obstructions interfering with the proposed work.
- 2. Grubbing is defined as the removal from below the surface of the natural ground of stumps, roots and stubs, organic materials and debris.

1.02 QUALITY ASSURANCE

- A. State and local code requirements shall control the disposal of trees, stumps, vegetation and debris. The Contractor shall comply with the requirements of the following:
 - 1. Ohio Department of Transportation
 - 2. Ohio Department of Natural Resources

1.03 SUBMITTALS

A. Material and debris resulting from the clearing and grubbing operations shall be disposed of off the project site by the Contractor, unless a disposal site is designated on the Drawings. The Contractor shall obtain and submit to the Engineer written permission from the Owner of the property upon which the material and debris are to be placed.

1.04 JOB CONDITIONS

- A. The Contractor may clear all obstructions within the PERMANENT RIGHT-OF-WAY and the CONSTRUCTION EASEMENT OF 15 FEET AS NECESSARY for the completion of the contract and as approved by the Engineer.
- B. The Contractor shall not remove any yard walkway, building access stairs, stone or concrete support wall in excess of the trench width without the approval of the Engineer.
- C. Streets, roads, adjacent property and other facilities to remain shall be protected against damage throughout the work.
- D. Existing trees, shrubs and other objects located outside the trench width shall not be disturbed unless authorized by the Engineer.

PART TWO - PRODUCTS

2.01 MATERIALS

A. Security Fencing:

1. Undamaged picket snow fence, 4' high, formed of wooden slits, tightly woven wire or galvanized chain link fence 4' high.

B. Silt Fence:

1. Install silt fence in accordance with information provided in the Rainwater and Land Development Manual, current edition, Ohio Department of Natural Resources.

C. Tree Wound Dressing:

1. Antiseptic, waterproof asphaltum base paint.

PART THREE - EXECUTION

3.01 PREPARATION

- A. Mark areas to be cleared and grubbed with stakes, flags or plastic colored ribbon for the approval by the Engineer.

 The Engineer reserves the right to order additional trees or shrubs removed at no additional cost to the Owner, if, in his opinion, they cannot be maintained or have been damaged by the Contractors operation.
- B. Protect benchmarks, utilities, existing trees, shrubs or other landscape features designated for preservation with temporary fencing or barricades satisfactory to the Engineer. No material shall be stored within twenty (20) feet or construction operation carried on within four (4) feet of any tree to be saved or within the protection fencing.

3.02 UTILITY RELOCATIONS

- A. Inform all companies, individuals and others owning or controlling facilities or structures within the limits of the work which have to be relocated, adjusted or reconstructed, in sufficient time for the utility to organize and perform such work in conjunction with or in advance of the Contractor's operations.
- B. The Contractor shall be responsible for the maintenance of all utility service connections.

3.03 CLEARING AND GRUBBING

- A. Only those trees and shrubs shall be removed that are in actual interference with excavation or grading work and such removal shall be subject to approval by the Engineer. The Engineer reserves the right to order additional trees or shrubs removed and/or replaced at no additional cost to the owner if, in his opinion, they cannot be maintained or have been damaged by the Contractor's operations.
- B. All trees, stumps, vegetation and debris not designated to remain shall be cleared and/or grubbed, except for special treatment as follows:
 - 1. In locations to be seeded, stumps, roots and other protruding obstructions shall be removed to a minimum of six (6) inches below the final ground surface.
 - 2. The top of the back slope and/or toe of embankment unless otherwise indicated on the plans.
- C. At all times, the Contractor shall remain within the property lines and/or easement areas.
- D. Except in areas to be excavated, all holes resulting from the clearing and grubbing operations shall be backfilled and compacted in accordance with Sections 02130 and 02222.

3.04 STRIPPING AND STOCKPILING TOPSOIL

- A. Strip topsoil to whatever depth it may occur from areas to be excavated, filled or graded and stockpile at a location approved by the Engineer for use in finish grading.
- B. The topsoil is the property of the Owner and shall not be used as backfill or removed from the site.

3.05 DEBRIS DISPOSAL

- A. Trees, logs, branches, brush, stumps, and other debris resulting from clearing and grubbing operations shall become the property of the Contractor and shall be legally disposed of.
- B. Do not deposit or bury on the site debris resulting from the clearing and grubbing work.
- C. Debris may be burned on-site if local ordinances allow open-air burning, if required permits are obtained, and if burning operations are conducted in compliance with local ordinances and regulations.

3.06 RESTORATION

- A. Repair all injuries to bark, trunk, limbs, and roots of remaining plants by properly dressing, cutting, tracing and painting, using approved agricultural practices and materials.
- B. Replace trees, shrubs and plants designated to be saved which are permanently injured or die during the life of the Contract as a result of construction operations with like species acceptable to the project Owner.
- C. Remove protective fences, enclosures and guards upon the completion of the project.
- D. Restore walkways, lawns, guard posts, guardrail, signs and other interferences to the condition equal to that existing before construction operations.
- E. Restoration of all surfaces shall be in accordance with all applicable Sections of the Specifications.

PART FOUR - SPECIAL PROVISIONS

END OF SECTION

THIS PAGE INTENTIONALLY LEFT BLANK

PART ONE - GENERAL

1.01 DESCRIPTION

- A. Work Included: All trench excavations and fills to the lines and grades given for conduits, pipe lines, etc. as required for the proper completion of the work of this contract as shown on the Contract Drawings.
- B. The trench excavation work item in this contract shall include the removal, handling, re-handling, filling, and disposal of any and all materials (whether they be wet or dry) found unsuitable by the Engineer encountered within the limits of the work and the transportation and placing thereof, and shall include all pumping, bailing, draining, sheeting and shoring, backfill, refill and protection, and sand backfill, together with rolling and tamping where such is required by these specifications and is not specifically included in another item of work in this contract.
- C. Existing ground elevations of the work site(s) are shown by figures and/or by contours on the contract drawings. The contours and elevations of the present ground are believed to be reasonably correct, but do not purport to be absolutely so, and are presented only as an approximation. The Contractor shall satisfy himself, however, by his own actual examination of the site of the work, as to both the existing elevations and the amount of work required under this Section. If the Contractor is not willing to accept the ground surface elevations indicated upon the drawings for payment, he shall notify the Engineer prior to the starting of any excavation work.
- D. Profiles, as shown on the drawings, are generally centerline of pavement and the Contractor, in his site examination, shall determine the variance in elevations over the pipelines.

E. Related Work:

- 1. Including but not limited to the General Conditions, Supplementary Conditions and Section of Division 1.
- 2. All applicable Divisions of the Technical Specifications.

1.02 QUALITY ASSURANCE

- A. State and local code requirements shall control the construction specified herein.
- B. Compaction testing shall be performed by a soil testing laboratory engaged and paid for by the Contractor. Testing shall be in accordance with ASTM Standards:
 - 1. C33 Specification for Concrete Aggregates.
 - 2. D698 Tests for Moisture Design of Relations of Soils.
 - 3. D1556 Test for Density of Soil-in-Place by the Sand Cone Method.
 - 4. D2922 Test for Density of Soil and Soil Aggregates in Place by Nuclear Methods.

1.03 SUBMITTALS

A. Certification attesting that the composition analysis of pipe protection and material stone backfill materials meets specification requirements.

1.04 JOB CONDITIONS

A. Control of Traffic

1. The Contractor shall provide all traffic control measures in accordance and with the approval of the State and

local authorities.

B. Utility Services

- 1. The Contractor shall be responsible for maintaining all building utility service connections during the excavation and backfill process.
- Immediately report to the utility company and the Engineer any break, leak or other damage to the lines or protective coatings made or discovered.
- 3. Allow free access to utility company personnel at all times for purposed of maintenance, repair and inspection.

1.05 DEFINITIONS

- A. The term "Excavation" in these specifications shall be construed to mean the proper removal of all materials encountered in making the cut to receive the pipeline and appurtenance, and including earth, shale and rock in accordance with the following:
 - 1. Excavation not in Rock
 - a. Excavation not in rock shall be defined as all excavation that does not satisfy the definition of "Rock Excavation" which follows.

2. Rock Excavation

a. Rock excavation shall be defined as the excavation of solid rock or boulders greater than one-fourth (1/4) cubic yard in volume, or solid ledge rock and masonry which, in the opinion of the Engineer, requires for its removal, drilling and blasting, wedging, sledging, barring, or breaking up with a power operated hand tool. Any material which can be excavated using a hand pick and shovel, power operated excavator, power operated backhoe or power operated shovel shall not be defined as rock.

PART TWO - PRODUCTS

2.01 PIPE BEDDING MATERIAL

A. Gravel, crushed limestone, or crushed slag can be utilized as bedding material for all underground piping except in areas where metallic pipe is proposed for use. In such instances, crushed slag shall not be used as a bedding material for metallic pipe. The material shall be free from dirt and shall be of an aggregate size conforming to Number 56, 6, 67 or 68 specified in AASHTO M43 and as shown in ODOT Specifications Table 703-1.

2.02 BACKFILL MATERIAL

A. Paved Roadway, Driveway and Similar Structures

The sub-base material for construction, which crosses beneath, paved and unpaved state highways, state highway shoulders, local roadways, driveways and sidewalks, shall be backfilled with granular backfill as specified by Section 02225.

B. Unpaved Areas

- The sub-base material for construction which occurs in areas other than those described in Subsection 2.02.A shall be:
 - a. From the top of pipe bedding to twenty-four (24) inches over the top of pipe material excavated from the trench if free of stones larger than two (2) inches in size and free of wet, frozen or organic materials.
 - b. From twenty-four (24) inches above the pipe to sub-grade elevation material excavated from the trench if free of stones larger than eight (8) inches in size and free of wet, frozen or organic material.

c. Imported material approved by the Engineer.

C. Granular Backfill:

Granular backfill material shall conform to the requirements of ODOT 304.

D. Controlled Density Fill Material:

Controlled density fill material shall be a cement base fill material that can be deposited in a fluid state. It shall be composed of Portland cement and approved filler material. The mixture shall meet the following requirements:

Cement:	100	lb/cy
Fly Ash:	250	lb/cy
Sand (S.S.D.):	2,850	lb/cy
Water:	500	lb/cy
Compressive Strength:	Min: 100	psi
	Max: 500	nsi

2.03 TOPSOIL

- A. Where shown on the Drawings, specified, or required, provide topsoil consisting of loose, friable, loamy fertile soil, containing an amount of organic matter normal to the region, capable of sustaining healthy plant life, and reasonably free from subsoil, peat, muck, roots, heavy or stiff clay, stones larger than two (2) inches in greatest dimension, noxious weeds, sticks, brush, litter, and other deleterious matter.
- B. Each load of topsoil shall be subject to approval by the Engineer.

PART THREE - EXECUTION

3.01 SURFACE CONDITIONS

A. Examine the areas and conditions under which the work of this Section will be performed. Correct conditions detrimental to the timely and proper completion of the Work. Do not proceed until unsatisfactory conditions are corrected.

3.02 FINISH LINES AND ELEVATIONS

A. Grade and shape the ground surface in accordance with the finish lines and elevations shown on the Drawings, specified or required by the Engineer. Comply with other applicable provisions of the Specifications.

3.03 PROCEDURES

A. Utilities

- a. Not less than five (5) days in advance of commencing excavation, notify in writing all utility companies, such as gas, water, electric power, transmission, cable, and telephone, which have installations that could be disturbed by the Work; and make proper provisions for locating, removing, relocating, or otherwise protecting said installations. Make additional utility company contacts and provisions to locate and protect utility company installations, as necessary, as the Work progresses.
- b. Unless shown on the Drawings or otherwise specified to be removed, protect or relocate all active utility installations or improvements encountered by the Work. Service interruptions should be avoided whenever possible but when unavoidable, interruptions should be kept to a minimum. In such cases, promptly notify all those affected
- c. If a utility installation or improvement is damaged, promptly notify those affected, repair or replace to utility standards. Restore service as soon as possible at no additional cost to Owner

- d. If existing utilities are found to interfere with the permanent facilities being constructed under this Section, immediately notify the Engineer and secure appropriate instructions.
- e. Do not proceed with the permanent relocation of utilities until written instructions are received from the Engineer.

3.04 MAINTENANCE AND PROTECTION OF TRAFFIC

- A. Coordinate the work to insure the least inconvenience to traffic and maintain traffic in one or more unobstructed lanes
- B. Maintain access to all streets and private drives.
- C. Provide and maintain signs, flashing warning lights, barricades, markers, and other protective devices as required to conform to construction operations and to keep traffic flowing with minimum restrictions.
- D. Comply with state and local codes, permits and regulations.

3.05 CUTTING PAVED SURFACES

- A. Where installation of pipelines, miscellaneous structures, and appurtenances necessitate breaking a paved surface, make cuts in a neat uniform fashion forming straight lines parallel with the centerline of the trench.
- B. Protect edges of cut pavement during excavation to prevent raveling or breaking; square edges prior to pavement replacement.
- C. The requirement for neat line cuts, in other than state highways, may be waived if the final paving restoration indicates overlay beyond the trench width.

3.06 BLASTING

- A. Blasting will not be permitted except at points at least fifty (50) feet distant from any existing structure, and, then, only under such regulations as may be established by the Owner.
- B. Explosives, where used, shall be moved, stored, and handled in a manner to comply with local Ordinances and State Codes, and other pertinent regulations, as specified under these specifications.
- C. The Contractor must use all possible precautions against accidents or damage on account of explosives or use and storage of explosives, and he must assume all risk and responsibility therefore, saving harmless the Owner from any and all claims occasioned thereby. An experienced man shall be employed to carry on the blasting work.
- D. Blasting shall be conducted so as not to endanger persons and property and shall always be covered with mats or otherwise satisfactorily confined.

3.07 SUPPORT OF EXCAVATION

- A. The Contractor shall be responsible for supporting and maintaining all excavations required hereunder utilizing a trench box and even to the extent of sheeting, shoring the sides and ends of excavations with timber or other satisfactory supports. If the sheeting, braces, shores, and stringers or walling timbers or other supports are not properly placed or are insufficient, the Contractor shall provide additional or stronger supports. The requirements of sheeting or shoring, or of the addition of supports, shall not relieve the Contractor of his responsibility for their sufficiency. All trench protection and sheeting and shoring must conform to the regulations of the Federal Occupational Safety and Health Act (OSHA) and will be subject to their respective inspections. All orders of the OSHA representatives must be complied with by the Contractor.
- B. All timbering shall be removed where and when required and, upon its removal, all voids carefully and compactly filled. If any timber is ordered in writing to be left in place, it shall be cut-off as directed and will be paid for with a Change Order. No payment will be made for wasted ends or for timber left in place without specific written authorization by the Engineer.

3.08 REMOVAL OF WATER

- A. The Contractor shall pump out or otherwise remove and dispose of, as fast as it may collect any water, sewage, or any other liquids which may be found or may accumulate in the excavation, regardless or whether it be water or liquid wastes from his own contract or from existing conduits and works.
- B. Maintain pipe trenches dry until pipe has been jointed, inspected, and backfilled and concrete work has been completed. Preclude trench water from entering pipelines under construction.
- C. Intercept and divert surface drainage away from excavations. Design surface drainage systems so that they do not cause erosion on or off the site, or cause unwanted flow of water.
- D. There shall be, upon the work at all times during the construction, proper and approved pumps and machinery of sufficient capacity to meet the maximum requirements for the removal of water or other liquids and their disposal.
- E. Water discharged from the excavation shall be controlled in accordance with all State and Local regulations.

3.09 METHOD OF TRENCH EXCAVATION

- A. All excavation shall be in open cut, unless otherwise permitted by the Engineer. Loosening of material by blasting will not be permitted without written authorization by the Owner specifying both the extent and location of the blasting to be done.
- B. Excavation shall be made to undisturbed finish sub-grade six (6) inches below the bottom of the pipe, unless otherwise shown on the Drawings.
- C. Where unsuitable bearing material is encountered, the trench shall be excavated to an additional depth below the excavation for the bottom of the pipe barrel of six (6) inches for pipe of twenty four (24) inches diameter and smaller and of nine (9) inches for pipe greater than twenty four (24) inches in diameter. This additional excavation is to be refilled with suitable material in a satisfactory manner to provide the proper foundation for the conduit bed.
- D. Trenches must be excavated with vertical sides from the bottom of the trench to one (1) foot above the top of the pipe, from which point sides may slope to ground surface, except that, in streets or roadways, trenches must be excavated with vertical sides to the top of the trench. Width of trench in the vertical section shall be excavated only as wide as necessary to provide free working space on each side of the piping according to the size of the pipe and the character of the ground. In every case there shall be sufficient space between the pipe and the sides of the trench to make it possible to thoroughly compact the backfill around the pipe and to secure tight joints, but in no case less than one (1) foot on either side of pipe. In no case, however, shall the width of the trench at the top of the pipe exceed the dimensions as shown on the Contract Drawings. In no case will it be permitted to excavate pipe trenches with sides sloping to the bottom.
- E. Bottom of trenches must give a full, firm but slightly yielding support to the lower section of the pipe and so that the pipe barrel is firmly supported in the cradle throughout its entire length, in such manner as to prevent any subsequent settlement of the pipe. Boulders or loose rocks which might bear against the pipe will not be permitted in the trench bottom or sides below two (2) feet above the pipe. Bell holes must be excavated to assure full length bearing of the pipe barrel.
- F. Trenches must be kept free from water until the material in the joints has sufficiently set.
- G. At no time shall the Contractor advance trenching operations more than 200' feet ahead of completed pipeline except as approved by the Engineer.
- H. Where the Contractor, by error or intent, excavates beyond the minimum required depth, the trench shall be brought to the required pipeline grade with bedding material.

3.10 BEDDING

A. Bedding material below the pipe and that under and around the pipe to spring line shall be well tamped. That

above spring line shall be placed in six (6) inch layers and be well tamped to a minimum height of twelve (12) inches above the top of the pipe.

B. Where foundation conditions are such that the above types of bedding cannot be provided, as in quicksand, etc., special provisions shall be made as called for by the Drawings or as directed by the Engineer by providing concrete cradle or lumber foundations.

3.11 UNAUTHORIZED EXCAVATIONS

A. All excavations carried outside of the lines and grades given or specified, together with the disposal of such material, and all excavations and other work resulting from slides, cave-ins, swellings or upheavals shall be at the Contractor's own cost and expense. All spaces resulting from unauthorized excavations or from slides or cave-ins shall be refilled at the Contractor's expense with concrete or other suitable material.

3.12 ADDITIONAL EXCAVATION

- A. It is expected that satisfactory foundations will be found at the elevations shown on the drawings, but in case the materials encountered are not suitable, or in case it is found desirable or necessary to go to additional depth, the excavation shall be carried to an additional depth as ordered and refilled as directed by the Engineer.
 - 1. Payment for this work shall be by Change Order.

3.13 THRUST RESTRAINT

A. Provide pressure and vacuum pipe with concrete thrust blocking at all bends, tees, valves, and changes in direction, in accordance with the Contract Drawings and as shown on the standard details.

3.14 BACKFILLING

- A. As the various pipelines, conduits, etc. or parts of same are completed and inspected, the Contractor shall refill the space under, around and over with material as specified herein. Unless otherwise directed, all forms, bracing and lumber shall be removed during backfilling and the cavities and voids resulting from the removal shall be thoroughly backfilled.
- B. The bedding material shall be as specified and placed in accordance with the standard details. The limits of bedding shall be as indicated on the Standard Details for the respective pipes. The Contractor must use special care in placing this portion of the backfill so as to avoid injuring or moving the pipe when compacting the backfill. When the backfill has progressed to the limits shown on the Standard Details for the respective pipe, the work of backfilling shall be stopped, and the backfill in place shall be tamped or puddled as directed. Care shall be taken to prevent floating of the pipe.
- C. No cinders, rubbish, rocks, boulders, shale or other objectionable material shall be used as backfill against the pipe or in any part of the trench when, in the opinion of the Engineer, it will be injurious to the work. No backfilling shall be done with frozen materials or upon frozen materials.
- D. Over sewers and other arched structures built in place and after the structure is completed and before the supports or centers are struck, the trenches shall be carefully filled by depositing without shock and by tamping suitable earth or other selected material at the sides and to a height not less than two (2) feet above the top of the pipe. This backfill shall be graded evenly across the trench. This backfilling must be done as the work progresses, and before any filling is deposited directly from a machine, bucket, cars, wagon, or other vehicles. The backfilling shall then be brought up evenly, and all eccentric loading shall be avoided. In no case shall material dumped from a bucket, truck or bulldozer be allowed to fall directly upon any conduit, pipe or other structure, and, in all cases, the bucket must be lowered so that the shock of the falling material will not injure the structure.
- E. The backfill shall be placed and compacted, using power driven mechanical tampers in layers of six (6) inch compacted thickness unless otherwise approved by the Engineer. Final paving shall be as specified in Section 02500 and as shown on the Contract Drawings and Standard Details.

3.15 DISPOSAL OF MATERIALS

- A. A selected portion of the excavated materials will be used for backfilling or filling about the pipe as ordered. Excavated material in excess of that needed for backfilling and filling and unsuitable material shall be disposed of by the Contractor at his own expense, and the cost of such disposal shall be deemed as having been included in the unit or lump sum prices bid.
- B. Prior to disposal, the Contractor shall obtain and submit to the Engineer written permission from the owner of the property upon which the material and debris are to be placed.

3.16 COMPACTION REQUIREMENTS

- A. Control soil compaction during construction to provide the minimum percentage of density specified for each area as determined according to ASTM D698.
- B. Provide not less than the following maximum density of soil material compacted at optimum moisture content for the actual density of each layer of soil material in place, and as approved by the Engineer:
 - 1. Structures, Pavements, Walkways, Curbs and Steps:
 - a. Compact the sub-grade and each layer of fill material or backfill material at 95% of maximum density.
 - 2. Lawn and Unpaved Areas:
 - a. Compact each layer of fill material or backfill material at 90% of maximum density.

C. Moisture Control:

- Where sub-grade or layer of soil material must be moisture-conditioned before compacting, uniformly apply water to surface of sub-grade or layer of soil material to prevent free water appearing on surface during or subsequent to compacting operations.
- 2. Remove and replace, or scarify and air dry, soil material that is too wet to permit compacting to the specified density.
- 3. Soil material that has been removed because it is too wet to permit compacting may be stockpiled or spread and allowed to dry. Assist drying by disking, harrowing, or pulverizing until moisture content is reduced to a satisfactory value as determined by moisture-density relation tests approved by the test laboratory.

D. Uncompacted Backfill:

1. Where uncompacted backfill is indicated on the Contract Drawings, backfill the trench from one (1) foot above the pipe to the top of the trench with material excavated from the trench, crowned over the trench to a sufficient height to allow for settlement to grade after consolidation.

E. Unsuitable Backfill Material:

1. Where the Engineer deems backfill material to be unsuitable and rejects all or part thereof due to conditions prevailing at the time of construction, remove the unsuitable material and replace with select material stone backfill or suitable foreign backfill material.

F. Compaction Tests

- A set of initial compaction tests on the various layers of trench backfill shall be performed immediately
 after compaction begins to prove that the method being used attains the required compaction results. If
 the required results are not attained, make needed adjustments in the method being used and repeat the
 process until the specified requirements are met.
- 2. Once the method of compaction has been proven, Contractor shall not change the method without the approval of the Engineer.

- 3. Trench backfill compaction tests shall be performed to verify the specified consolidation. Unless otherwise directed, perform one test for every 2000 sq. ft. of layer area of backfill material used.
- 4. At paved areas, perform at least one field density test for every 2000 sq. ft. of paved area, but not less than three tests.
- 5. On other compacted sub-grade fill layers, perform at least one field density test for every 2000 sq. ft. of area, but not less than three tests.
- 6. If the above testing results are below that specified, provide additional compaction and testing as necessary to attain the specified compaction.

3.17 UTILITY MARKING TAPE

A. Install detectable utility marking tape above all plastic pipelines, eighteen (18) inches below final grade as specified by Section 02663.

3.18 ROUGH GRADING

- A. Rough grade areas disturbed by construction to a uniform finish. Form the bases for terraces, banks, lawns and paved areas.
- B. Grade areas to be paved to depths required for placing sub-base and paving materials.
- C. Rough grade areas to be seeded three (3) inches below indicated finish contours.

3.19 RESTORATION OF UNPAVED SURFACES

- A. Restore unpaved surfaces disturbed by construction to equal the surface condition prior to construction.
- B. Restore grassed areas in accordance with Section 02470, Seeding, Sodding and Mulching.

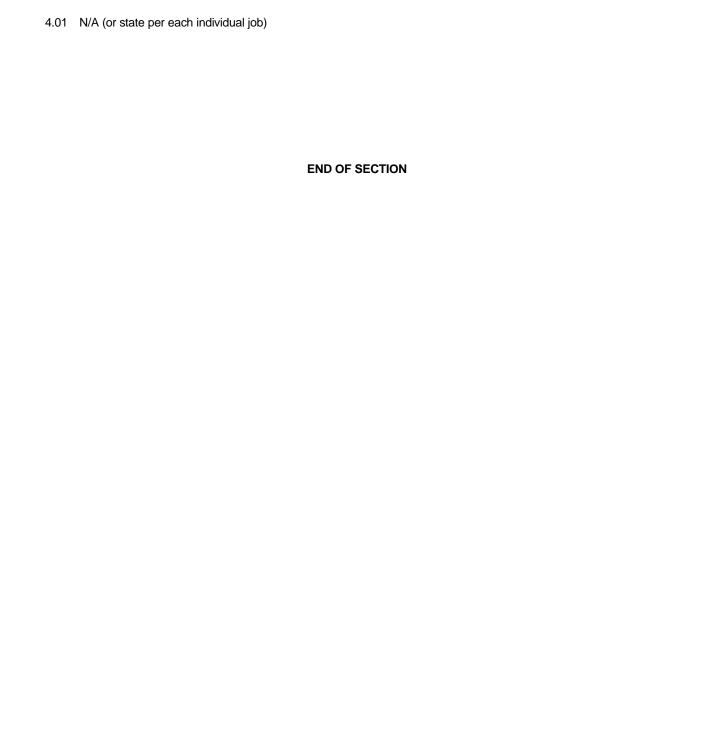
3.20 MAINTENANCE

- A. Protection of newly graded areas:
 - 1. Protect newly graded areas from traffic and erosion, and keep free from trash and weeds.
 - 2. Repair and reestablish grades in settled, eroded, and rutted areas to the specified tolerances.

Where completed compacted areas are disturbed by subsequent construction operations or adverse weather, scarify the surface, reshape, and compact to the required density prior to further construction.

B. Protection of people and property:

- a. Barricade open holes, depressions, and other hazards occurring as part of the Work, and post warning lights on property adjacent to or having public access.
- b. Operate warning lights during hours from dusk to dawn each day and as conditions require.
- c. Protect structures, utilities, sidewalks, pavements, and other facilities from damage caused by settlement, lateral movement, washout, or other hazards created by the operations under this Section.
- d. Contractor shall be responsible for damage resulting from the construction activity.
- e. Use whatever means are necessary to prevent dust, dirt, and debris from becoming a nuisance to the public, to neighbors, and to other work being performed on or near the site.



f. Maintain access to adjacent areas at all times.

PART FOUR - SPECIAL PROVISIONS

THIS PAGE INTENTIONALLY LEFT BLANK

PART ONE - GENERAL

1.01 DESCRIPTION

- A. Work Included: The Contractor shall furnish all the materials from the top of bedding to the pavement sub-grade for and shall properly place and compact sand and/or gravel backfill, as approved, over conduits, pipelines and elsewhere, when ordered by the Engineer, when they are located under pavement or cross under roads, drives and elsewhere when backfill is required to be accomplished without future settlement, and only when and as called for by the Drawings or as may be ordered by the Engineer.
 - Backfill specified under Trench Excavation, Bedding and Backfill, or under classes of work for cradle and for compacted backfill around and over pipe to the limits indicated on the drawings for polyvinylchloride pipe, reinforced concrete pipe, ductile iron pipe or for other items of this contract when specifically so specified will be included in their respective items and will not be classified as Granular Backfill.
 - Sand, gravel, or other granular material that is excavated from the project area as part of the excavation shall be consumed before granular backfill can be imported unless such "native" material is deemed unsuitable for use in the project by the Engineer.

1.02 RELATED WORK

- A. Including but not limited to the General Conditions, Supplementary Conditions and Sections of Division A.
- B. All applicable Divisions of the Technical Specifications.

PART TWO - PRODUCTS

2.01 MATERIALS

- A. Fine aggregates shall be well graded from coarse to fine and be free of dirt and shall be of an aggregate size conforming to Number 56, 6, 67, or 68 specified in AASHTO M 43 and shown in ODOT Specification 703-1.
- B. Approved bank run sand and/or gravel, with clay loam or silt under five percent (5%) in acceptable.

PART THREE - EXECUTION

3.01 INSTALLATION

A. Granular backfill, when called for by the Drawings or ordered by the Engineer, for trench backfill shall be properly graded and placed in layers not over six (6") inches in depth, with voids reduced to a minimum, and thoroughly compacted with mechanical equipment, or as directed by the Engineer, so as to prevent after settlement. The placing of this material shall be continued until the required depth is compacted, and the top of this backfill shall be finished to the lines and grades called for by the drawings, or as ordered by the Engineer. Should settlement occur, the Contractor must add and compact additional fill, and he must maintain the backfill at the required subgrade until the project is satisfactorily completed.

PART FOUR - SPECIAL PROVISIONS

END OF SECTION

THIS PAGE INTENTIONALLY LEFT BLANK

PART ONE - GENERAL

1.01 SCOPE

- A. The Contractor shall furnish all the materials from the top of bedding to the pavement sub-grade for and shall properly place and compact special backfill, as approved, over conduits, pipelines and elsewhere, when ordered by the Engineer, when they are located under pavement or cross under roads, drives and elsewhere when backfill is required to be accomplished without future settlement, and only when and as called for by the contract drawings or as may be ordered by the Engineer.
- B. Backfill specified under Trench Excavation, Bedding and Backfill, or under classes of work for cradle and for compacted backfill around and over pipe to the limits indicated on the drawings for vitrified pipe, reinforced concrete pipe, ductile iron pipe or for other items of this contract when specifically so specified will be included in their respective items and will not be classified as Special Backfill.
- C. Gravel, or other granular material that is excavated from the project area as part of the excavation shall be consumed before special backfill can be imported unless such "native" material is deemed unsuitable for use in the project by the Engineer.

PART TWO - PRODUCTS

2.01 MATERIALS

A. Fine aggregates shall be well graded from coarse to fine, and tested by means of laboratory sieves shall conform to the following requirements:

(U.S. Standard Sieve Series)	Weight Passing	
3/8"	100	
No. 4	95-100	
No. 8	70-95	
No. 16	45-80	
No. 30	25-60	
No. 50	10-30	
No. 100	1-10	
No. 200	0-4	

B. Bank run sand and/or gravel, free of organics and vegetation and with clay loam or silt under five percent (5%) is acceptable.

PART THREE - EXECUTION

3.01 PLACING

A. Special backfill, when called for by the drawings or ordered by the Engineer for trench backfill, shall be properly graded and placed in layers not over six (6") inches in depth, with voids reduced to a minimum, and thoroughly compacted with mechanical equipment, or as directed by the Engineer, so as to prevent after settlement. The placing of this material shall be continued until the required depth is compacted, and the top of this backfill shall be finished to the lines and grades called for by the drawings, or as ordered by the Engineer. Should settlement occur, the Contractor must add and compact additional fill, and he must maintain the backfill at the required subgrade until the project is satisfactorily completed.

PART FOUR - SPECIAL PROVISIONS

THIS PAGE INTENTIONALLY LEFT BLANK

1.01 SCOPE

A. This work shall consist of the underground construction of a pipeline across the roadway right-of-way, or other facility as indicated on the plans and as specified herein without interruption to the use of the roadway. The work shall be performed in accordance with all permits issued by the owner of any facility being crossed by the pipeline. Also included is the excavation by horizontal drilling or by tunneling methods, the removal and disposal of excavated material, the placing and jointing of pipe inside the casing, and the furnishing of all labor, superintendence, tools, equipment, and materials necessary to completely construct the carrier pipe inside the jacked casing pipe. All pits which are constructed to facilitate this work shall be excavated, sheeted, braced, maintained, backfilled, etc. in complete accordance with the provisions of the construction specification for the pipeline of which the pipeline crossing is a part.

PART TWO - PRODUCTS

2.01 MATERIAL

A. The casing pipe shall be welded steel pipe meeting or exceeding the requirements of ASTM A252, Grade B Specifications, of the thickness and size indicated by the specifications and drawings. The casing must be of adequate thickness to withstand all dead and live loads plus the forces exerted during the jacking process. All joints in the casing shall be welded.

PART THREE - EXECUTION

3.01 GENERAL REQUIREMENTS

- A. Bored, jacked or tunneled installations shall have a bore hole essentially the same as the outside diameter of the pipe plus the thickness of the protective coating.
- B. The use of water or other liquids to facilitate casing emplacement and spoil removal is prohibited.
- C. If during installation an obstruction is encountered which prevents installation of the pipe in accordance with this specification, the pipe shall be abandoned in place and immediately filled with grout.

3.03 BORE AND JACK

- A. This method consists of pushing the pipe into the earth with a boring auger rotating within the pipe to remove the spoil.
- B. The boring operation shall be progressed on a 24-hour basis without stoppage (except for adding lengths of pipe) until the leading edge of the pipe has reached the receiving pit.
- C. The front of the pipe shall be provided with mechanical arrangements or devices that will positively prevent the auger from leading the pipe so that no unsupported excavation is ahead of the pipe. The casing shall be carefully aligned and jacked to grade as called for by the drawings.
- D. The auger and cutting head arrangement shall be removable from within the pipe in the event an obstruction is encountered. If the obstruction cannot be removed without excavation in advance of the pipe, procedures as outlined in Section 3.01 must be implemented immediately.
- E. The over-cut by the cutting head shall not exceed the outside diameter of the pipe by more than 1/2 inch (13 mm). If voids should develop or if the bored hole diameter is greater than the outside diameter of the pipe (plus coating) by more than approximately 1 inch (25 mm), grouting (see Section 3.05) or other methods approved by the Engineer, shall be employed to fill such voids.

- F. The face of the cutting head shall be arranged to provide a reasonable obstruction to the free flow of soft or poor material.
- G. Plans and description of the arrangement to be used shall be submitted to the Engineer for approval and no work shall proceed until such approval is obtained.
- H. Any method that employs simultaneous boring and jacking for pipes over 8 inches (203 mm) in diameter that does not have the above approved arrangement <u>will not be permitted.</u>
- I. Hardwood blocks shall be securely attached to the carrier pipe with stainless steel bands and shall be used as skids and/or pipe supports.
- J. A felt wrapping which is one-quarter inch (1/4") thick shall be provided between each annular masonry closure and the carrier pipe.
- K. The pipe shall be carefully aligned and jacked to grade as called for by the drawings. Contractor shall check to insure line and grade are maintained throughout the boring and jacking operation. Line and grade shall be checked at least a minimum of the 1/3 points of the total length of the bore.
- L. The construction of all pits shall not be terminated more than five (5) working days prior to the commencement of actual casing placement or tunneling operations.
- M. In any event, no pits shall be left open longer than five (5) working days unless tunneling, casing installation, or carrier pipe installation are actively in progress.
- N. Blasting will not be permitted under or near railroad tracks and facilities.

3.05 SUPPORT OF EXCAVATION

- A. Design plans and computations for the pits, stamped by a Professional Engineer, must be submitted by the Contractor at time of application prior to start of construction
- B. The sheeting shall be designed to support all lateral forces caused by the earth, railroad and other surcharge loads.
- C. After construction and backfilling, all sheet piling within 10 feet (3.0 m) of centerline track must be cut off 18 inches (457 mm) below final grade and left in place.
- D. All excavated areas are to be illuminated (flashing warning lights not permitted), fenced and otherwise protected as directed by the Chief Engineer or his designated representative.
- E. The railroad live load used shall be a Cooper E-80 loading. This loading consists of 80 kip (356 kN) axle loads spaced 5 feet (1.5 m) on centers.
- F. An impact factor of 1.75 (multiply live load by the impact factor) shall be used for depth of cover up to 5 feet (1.5 m) on centers.
- G. The values shown in Table 1 shall be used for depth of cover up to 5 feet (1.5 m). Between 5 and 30 feet (1.5 and 9.1 m), the impact factor is reduced by 0.03 per foot (0.1 per m) of depth. Below a depth of 30 feet (9.1 m), the impact factor is 1.

Table 1

Live loads, including impact, for various heights of cover for a Cooper E-80 loading.

Height of Cover		Load	
feet	(meter)	lb/sq ft	(kPa)
2	(0.6)	3800	(162.8)
3	(0.9)	3150	(150.8)
4	(1.2)	2850	(136.5)
5	(1.5)	2550	(122.1)
6	(1.8)	2250	(107.7)
7	(2.1)	1950	(93.4)
8	(2.4)	1700	(81.4)
9	(2.7)	1500	(71.8)
10	(3.0)	1300	(62.2)
12	(3.7)	1000	(47.9)
14	(4.3)	800	(38.3)
16	(4.9)	625	(29.9)
18	(5.5)	500	(23.9)
20	(6.1)	400	(19.2)
25	(7.6)	250	(12.0)
30	(9.1)	150	(7.2)

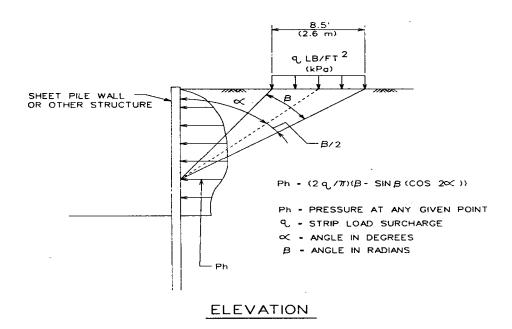
H. To determine the horizontal pressure caused by the railroad loading on a sheet pile wall or other structure adjacent to the track, the Boussinesq analysis shall be used. The load on the track shall be taken as a strip load with a width equal to the length of the ties, 8-1/2 feet (2.6 cm). The vertical surcharge, q (psf), caused by each axle, shall be uniform and equal to the axle load divided by the tie length and the axle spacing, 5 feet (1.5 m). For the E-80 loading this results in:

$$q = 80,000/(8.5 \times 5) = 1882 \text{ psf.}$$

The horizontal pressure due to the live load surcharge at any point on the wall or other structure is Ph and can be calculated by the following:

Ph =
$$(2q/\pi)(\beta-\sin\beta(\cos 2\infty))$$
 (See Plate)

E. The vertical and horizontal pressures given above shall be used unless an alternate design method is approved by the Chief Engineer. Proposals to use an alternate design method must include acceptable references and a statement explaining the justification for choosing the alternate method.



LATERAL PRESSURE DUE TO STRIP LOAD

3.06 GROUTING

- A. For jacked and tunneled installations a uniform mixture of 1:6 (cement:sand) cement grout shall be placed under pressure through the grout holes to fill any voids which exist between the pipe and the undisturbed earth.
- B. Grouting shall start at the lowest hole in each grout panel and proceed upwards simultaneously on both sides of the pipe.
- C. A threaded plug shall be installed in each grout hole as the grouting is completed at that hole.
- D. When jacking, grout holes tapped for no smaller than 1-1/2 inch (33 mm) pipe, shall be cut into the pipe. Three grout holes, equally spaced around the circumference and 4 feet (12.2 m) longitudinally shall be provided.
- E. Immediately upon completion of jacking operations, the installation shall be pressure grouted.

3.07 EXPERIENCE

A. Horizontal boring, tunneling, and jacking is a specialized type of construction, and, the Contractor shall demonstrate that he is fully qualified and has satisfactorily completed at least three (3) such projects.

3.08 TESTING

A. The carrier pipe sewer shall be tested in accordance with the testing specification for the type of pipeline and pipe material installed.

PART FOUR - SPECIAL PROVISIONS

PIPE DATA SHEET (For Crossings And Longitudinal Occupancy)			
	PIPE DATA		
	CARRIER PIPE	CASING PIPE	
CONTENTS TO BE HANDLED	DOMESTIC SEWAGE	GROUT	
NORMAL OPERATING PRESSURE	ATMOSPHERIC	ATMOSPHERIC	
NOMINAL SIZE OF PIPE	12-INCH	20-INCH	
OUTSIDE DIAMETER	13.2-INCH	20-INCH	
INSIDE DIAMETER	12.64-INCH	19.312-INCH	
WALL THICKNESS	0.28-INCH	.344-INCH	
WEIGHT PER FOOT	34.8	72.28	
MATERIAL	DUCTILE IRON	STEEL	
PROCESS OF MANUFACTURE	CENTRIFUGALLY CAST	ELECTRIC RESISTANT WELD	
SPECIFICATION	AWWA 151	API 5L	
GRADE OR CLASS	562	GRADE B	
TEST PRESSURE	350 PSI	490 PSI	
TYPE OF JOINT	PUSH-ON	WELDED	
TYPE OF COATING	ASPHALTIC	EPOXY	
DETAILS OF CATHODIC PROTECTION	NONE	NONE	
DETAILS OF SEALS OR PROTECTION AT ENDS OF CASING	8" MASONRY	NONE	
METHOD OF INSTALLATION	BORE & JACK	BORE & JACK	
CHARACTER OF SUBSURFACE MATERIAL AT THE CROSSING LOCATION	WELL-DRAINED SANDY CLAY	WELL-DRAINED SANDY CLAY	
APPROXIMATE GROUND WATER LEVEL	BELOW 10 FEET	BELOW 10 FEET	
SOURCE OF INFORMATION ON SUBSURFACE CONDITIONS (BORINGS, TEST PITS, OR OTHER)	SOIL CONSERVATION SERVICE	SOIL CONSERVATION SERVICE	

THIS PAGE INTENTIONALLY LEFT BLANK

1.01 SUMMARY

A. Directional drilling including all work necessary for the installation of high-density polyethylene (H.D.P.E.) pipe. Provide services in accordance with the best industry practice and these specifications. Furnish all labor, equipment and materials necessary to accomplish the work.

1.02 QUALITY ASSURANCE

- A. At all times provide and maintain instrumentation which will accurately locate the pilot hole and measure drilling fluid flow discharge rate and pressure.
- B. Provide hydraulic pressure regulations of load sensor between pulling equipment and pipe.
- C. Engineer shall have access to instruments, gages and readings at all times.
- D. Provide "as-built" data including horizontal and vertical location of pipe line at 50' intervals.

1.03 SUBMITTALS

A. Prior to commencing directional drilling, submit details of equipment and detailed working drawings describing the proposed method of directional drilling. This shall include arrangement of equipment, location and size of drilling and receiving pits, method of dewatering, method of removing spoils material, size and capacity of equipment, method of installing carrier pipe, method of fusing pipe segments, type of cutting head, method of installing monitoring and controlling line and grade, and method of abandonment of pilot hole. Sufficient material shall be submitted to show compliance with the Contract Documents and to show that articles proposed for use in the work are acceptable.

All drawings, catalog cuts and other descriptive data covering several related items in the same system shall be submitted at the same time in order that their complete integrated applicability in the entire system be adequately reviewed.

B. Bentonite/drilling mud; product information, material specifications, handling procedures, special precautions required, and method of mixing and installation.

1.04 EXPERIENCE

A. Contractor to have a minimum of 5 years of experience in utilizing this technology with installing water and sewer lines with a minimum of 1,000 L.F. and these type of ground concentrations.

PART TWO - PRODUCTS

- 2.01 Horizontal Directional Drilling Equipment: All equipment required to install pipeline in accordance with the drawings and specifications.
- 2.02 Tracing Wire: The tracer wire shall be designed specifically for the purpose of detecting buried utilities. Tracer wire shall be 12 AWG (min.) solid copper wire coated with a 45-mil (min.) polyethylene jacket designed specifically for buried use.
- 2.03 Drilling Fluids: Provide drilling fluid meeting all environmental regulations which provide lubrication to the pipe, annular flushing of the borehole, and stability and support to the bored hole.

PART THREE - EXECUTION

3.01 DIRECTIONAL TOLERANCE

A. Drill pilot hole along the path shown on the Plan and Profile drawing to the following tolerances:

Elevations - Plus or minus six (6") inches.

Alignment - Plus or minus six (6") inches.

Curve Radius - No curves will be accepted with a radius less than that shown on the Plan and Profile Drawing.

3.02 REAM AND PULL BACK

- A. Pre-reaming: Pre-reaming operations shall be conducted at the discretion of the horizontal drilling contractor. All provisions of this specification relating to the simultaneous reaming and pulling back operations shall also pertain to pre-reaming operations.
- B. Pulling Loads: The maximum allowable tensile load imposed on the pipeline pull section shall not exceed that recommended by pipe manufacturer of the following:

Nominal Size	Allowable Tensile Load
2" SDR 11 3" SDR 11	1760 lbs. 3830 lbs.
4" SDR 11	6330 lbs.
6" SDR 11 8" SDR 11	13730 lbs. 23200 lbs.
10" SDR 11	34520 lbs.
16" SDR 11 18" SDR 11	76400 lbs. 96800 lbs.
20" SDR 11	127600 lbs.

- C. Torsional Stress: Provide a swivel to connect the pull section to the reaming assembly to minimize torsional stress imposed on the section.
- D. Pull Section Support: Support the pull section as it proceeds during pull back so that it moves freely.
- E. Pull 2 tracing wires along with the carrier pipe.
- F. Pull back in one continuous operation. Notify engineer of any pull back which is resumed.

3.03 DRILLING FLUIDS

- A. Disposal: Disposal of drilling fluids shall be in compliance with all relative environmental regulations, right-of-way and workspace agreements.
- B. Inadvertent Returns: Minimize drilling fluid returns at locations other than the entry and exit points minimized. Clean up any inadvertent returns.

3.04 COMPLETION OF INSTALLATION

A. After installation of the work is complete, restore drilling and receiving pits.

PART FOUR - SPECIAL PROVISIONS

1.01 DESCRIPTION

- A. Work Included: Installation of topsoil, as necessary, supplying all seed, sod, soil conditioning materials, and mulching materials and the incorporation of these materials into the work as specified.
 - The Contractor shall place stockpiled topsoil in those areas requiring seeding or sod. If the quantity of stockpiled topsoil is insufficient, the Contractor shall furnish and install additional topsoil as required to complete the work.

B. Related Work:

- 1. Including but not limited to the General Conditions, Supplementary Conditions or General Requirements.
- 2. All relative sections within Division 2 of the Contract Specifications

1.02 QUALITY ASSURANCE

- A. State and local code requirements shall control the removal, stock piling and installation of all materials specified herein. Enforcement agencies include but are not limited to:
 - 1. Ohio Dept. of Transportation

1.03 SUBMITTALS

- A. Prior to the use or placement of materials or products specified herein and accordance with the General Requirement and supplements thereto, Contractor shall submit manufacturers materials specification, handling instructions, installation requirements and application rates for all materials and products specified herein.
- B. Certification of imported topsoils is required to ascertain compliance to the requirements specified herein.

1.04 JOB CONDITIONS

- A. Final restoration of the ground surface must be completed within twenty (20) days of the completion of the pipeline installation or temporary ground cover, as approved by the Engineer, must be provided by the Contractor.
 - 1. Temporary ground cover shall not permit the erosion of the ground surface during wet weather period nor create a dust environment during dry weather conditions.

PART TWO - PRODUCTS

2.01 LIME

A. Agricultural ground limestone with a minimum total neutralizing power of ninety (90) and at least forty (40) percent passing a No. 100 sieve and at least ninety-five (95) percent passing a No. 8 sieve shall be used at the rate of thirty (30) pounds per 1000 square feet of area.

2.02 FERTILIZER

- A. Superphosphate shall be applied at the rate of thirty (30) pounds per 1000 square feet of area.
- B. 12-12-12 fertilizer shall be applied at the rate of twenty (20) pounds per 1000 square feet of area.

- C. The above fertilizers may be premixed in the proportion of sixty (60) pounds of superphosphate and forty (40) pounds of 12-12-12 fertilizer and applied at the rate of fifty (50) pounds per 1000 square feet of area.
- D. Fertilizer of analysis other than 12-12-12 (but in the same approximate ratio) may be used varying the rate of application to apply the specified ingredient quantities. Deviations are to be approved by the Engineer.
- E. If liquid fertilizer is used, the Contractor shall present to the Engineer for approval the control methods he proposes to employ to assure thorough mixing of the specified fertilizers and methods he proposes to employ to assure that specified amounts are uniformly applied.
- F. Fertilizer and liming materials shall be applied separately but can be tilled or otherwise incorporated into the soil in the same operation.

2.03 SEED

A. Seed shall be vendor mixed, delivered in original bags and shall be proportioned as follows:

Common	Proportion
<u>Name</u>	by Weight
Kentucky Bluegrass	40%
Creeping Rye Grass	40%
Annual Rye Grass	20%

B. Supplier's name and analysis of seed is to be submitted to the Engineer.

2.04 MULCH

A. Mulching material shall be straw or other material approved by the Engineer and shall be free of weed seeds and foreign material that detract from their effectiveness as mulch or which may be injurious to growth of plants.

2.05 SOD

- A. Sod shall be well-rooted Kentucky Blue Grass (POA pratensis) grown on a mineral soil and obtained from a commercial sod nursery. Sod shall be free of all noxious weeds such as wild mustard, thistles, quack grass, etc. and reasonably free from dandelions, crabgrass, etc.
- B. Sod shall have been recently mowed to a height of not more than two (2) inches and shall be cut in strips not less than three (3) feet long nor more than six (6) feet long and shall be cut in a uniform width of not over eighteen (18) inches.
- C. Sod shall be delivered to the job within twenty-four (24) hours after being cut and shall be installed within thirty-six (36) hours after being cut.
- D. During wet weather the sod shall be allowed to dry sufficiently to prevent tearing during handling and placing and during dry weather have been watered before lifting to insure its vitality and to prevent dropping off of soil during handling.

2.06 TEMPORARY EROSION CONTROL

A. Erosion control fabric shall consist of biodegradable or photodegradable materials of yard interwoven with strips of paper or extruded plastic mesh interwoven with curled wood fibers and shall be installed per manufacturer's instructions. Erosion control fabric shall be Hold/Gro as manufactured by Gulf States Paper Corporation, Curlex Blankets as manufactured by American Excelsior Company or approved equal.

2.07 PERMANENT EROSION CONTROL

- A. Permanent erosion control fabric shall be a nylon reinforcement nylon flexible soil reinforcement matting resistant to ultraviolet light degradation.
- B. Matting shall be 7020 Enkamat, as manufactured by American Enka Company, or equal.
- C. Matting Characteristics
 - 1. Material
 - a. Nylon 6 ± 0.5% by weight Carbon Black
 - 2. Dimensional

a.	Weight (g/sq.m.)	405 ± 7%
b.	Thickness (mm) (minimum)	18 (0.8 in.)
C.	Width (cm)	97 (38 in.)
d.	Roll Length (m)	100 (330 ft.)
e.	Filament Diameter (mm) (minimum)	0.40

- 3. Tensile Properties
 - a. ASTM D1682
- 4. Strength (kg/m minimum)

a.	Length Direction	140
b.	Width Direction	80

- 5. Elongation (% minimum)
 - a. Length Directionb. Width Direction50
- 6. Resiliency
 - a. Immediate recovery3 cycles at 100 psi80
- 7. Exposure Properties
 - a. 80% Strength Retention
 - b. Temperature Range (°F) -100 to 250 c. pH Range 3 to 12

2.08 CROWN VETCH (CORONILLA VARIA)

- A. Areas to be seeded with Crown Vetch shall be seeded with the following mixture:
 - 33 percent Crown Vetch
 - 67 percent Perennial Rye Grass (Lolium perenne)
- B. The inoculant for treating Crown Vetch seed mixture shall be a pure culture nitrogen fixing bacteria selected for maximum vitality, not more than one (1) year old. All cultures are subject to approval of the Engineer.
- C. All seeds shall be inoculated or treated with the proper amount of the approved culture mixed with sufficient water to thoroughly wet the seed with the solution. When seed is sown hydraulically, four (4) times the amount of inoculant required above shall be placed in the slurry and thoroughly mixed immediately before seeding. Seed shall be sown within twenty-four (24) hours after treatment with the inoculant.
- D. Crown Vetch is best planted in early spring but shall be planted before September 1st. Late planting losses shall be replaced by the Contractor at no cost to the project.

2.09 IMPORTED TOPSOIL

A. Topsoil shall comply with ODOT Section 653.03 and shall not contain grass, roots, and debris harmful to plant growth and be free of pests, pest larvae and matter toxic to plant and animal life.

PART THREE - EXECUTION

3.01 PLACING TOPSOIL

A. Topsoil shall be placed to a depth of four (4) inches for those seeded and sodded areas shown on the Drawings. The work shall be performed in accordance with applicable portions of ODOT Section 653.

3.02 APPLYING LIME AND FERTILIZER

- A. Before applying lime and fertilizer, areas to be seeded or sodded shall be inspected by the Contractor and all surface debris of sufficient size to interfere with the operation of spreaders or cause non-uniform application shall be removed. All tree roots of 3 inches in diameter and within 4 inches of finished grade shall be removed. All roots from living trees regardless of location with respect to finished grade shall be accepted as found and protected from further injury.
- B. Apply lime and fertilizer in the amounts specified under 2.01 and 2.02. Fertilizers shall be applied separately from liming material, but both can be incorporated into the soil by tilling or other method to a depth of four (4) inches in the same operation.

3.03 SOWING AND SODDING

- A. All areas to be seeded shall be free of rock and other foreign material one (1) inch or greater in any dimension. Hand raking will be required if machine cleaning does not produce results equivalent to hand raking. Around structures or in any other area where machine cleaning is impracticable hand raking shall be employed.
- B. If seedbed becomes compacted prior to seeding or sodding, it shall be re-cultivated to produce a friable condition before seeding and sodding. Rock or other debris turned up by re-cultivation shall be removed as specified under 3.03 A at no additional cost to the Owner.
- C. Seed shall be thoroughly mixed and uniformly sown over the prepared area at the rate of four (4) pounds per 1000 square feet. Seed shall be sown dry or hydraulically. Seed shall not be sown when the ground is frozen or muddy or when weather conditions would prevent proper soil preparation, interfere with sowing, or prevent proper incorporation of seed into the soil.

- D. Following seeding of grasses or legumes, the area shall be raked, dragged, or otherwise treated so as to cover the seed approximately 1/4 inch.
- E. Within forty-eight (48) hours after sowing seed, vegetative mulch shall be evenly distributed at the rate of approximately two (2) tons per acre. Mulching material shall be kept in place with asphalt emulsion applied at the rate of fifty (50) gallons per ton of mulch material specified, netting or by other methods approved and required to prevent mulch displacement. Asphalt emulsion shall conform to AASHTO M140 or ASSHTO M208, be non-toxic to plants and shall be so prepared that it will not change in storage or transport. Mulch which is displaced shall be restored at once but only after repair and restoration of seeding and preparatory work that preceded mulching and which suffered damage due to mulch displacement.
- F. Areas to be sodded shall be prepared as specified in 3.01 and 3.02. Before sod is placed, the sod bed shall be dressed so that sod, when laid, will meet proposed finished grades and grades of existing structures, walks, drives, and adjacent lawn areas.
- G. Sod shall not be laid when the temperature is below 32 degrees F. nor when sod itself or sod bed is frozen.
- H. Sod shall be lifted from trucks or storage piles and placed by hand with joints tightly butted and not overlapping. Transverse sod joints shall be staggered at least one (1) foot. Sodded surface shall be free of gaps, cracks, and openings. After laying, the sod shall be watered thoroughly and be tamped or lightly rolled to bring it into close contact with the sod bed and to insure tight joints between strips.
- I. Sod laid on slopes shall be laid with long edges of the strip parallel to the contour and laying shall start at the bottom of the slope.
- J. On slopes of two (2) to one (1) or steeper and six (6) feet or over in height measured on the slope each strip of sod shall be held in place by stakes two (2) feet apart. Stakes shall be wood not less than 1/2 x 3/4 x 12 inches and shall be driven flush with the sod with the flat side parallel to the contour and adjacent rows of stakes staggered.

3.04 WATERING OF AREA

- A. The Contractor shall provide whatever devices are required such as hoses and tank trucks to distribute water and sprinklers to apply it. Hydro-seeders or pressure tanks may be required with a nozzle that will produce a spray that will not dislodge mulch material.
- B. Sodded areas, including the sub-grade, shall be kept thoroughly moist for two (2) weeks after sodding.

3.05 MAINTENANCE

- A. In seeded lawn areas, where designated the Contractor shall provide law cutting for three successive mowings seven (7) days apart for acceptable lawns. Unacceptable lawns shall be maintained by the Contractor until accepted.
- B. Acceptance shall be based upon achieving a uniform stand of the specified grasses. If some areas are satisfactory and some are not, acceptance may be made in blocks, provided they are definable or bounded by readily identified permanent surfaces, structures, or other reference means. Partial acceptance decisions shall be made by the Engineer. Excessive fragmentation into accepted and unaccepted areas shall be avoided. Unaccepted areas shall be maintained by the Contractor until acceptable.
- C. Maintenance of sodded areas shall consist of watering for two (2) weeks following completion of sodding work and mowing during this two (2) week period as dictated by weather and rate of growth. Sodded areas shall be protected from traffic as necessary by erection of barriers.

3.06 SEEDING DATES

A. Spring-sown lawns shall be completed by May 30th and fall-sown lawns shall be completed by October 15th.

3.07 PERMANENT EROSION CONTROL

- A. Permanent erosion control measures shall be taken in the areas designated on the construction drawings. In these areas, the erosion control netting (see 2.07) shall be replaced with a nylon flexible soil reinforcement matting resistant to ultraviolet light degradation.
- B. The matting shall be installed as per the manufacturers instructions. The matting shall be placed over the slopes, which shall be smooth and free of ruts and rocks. Material shall be installed with a two to three (2-3) inch overlap, pinned at three to five (3-5) foot intervals with the peaked side down. Material shall be placed in vertical strips from top to bottom. There shall be a twelve (12) inch upslope trench backfilled to bury the pinned upper edge of the matting.
- C. The seed shall then be distributed as per the requirement stated in 3.03.

PART FOUR - SPECIAL PROVISIONS

PAVEMENT CONSTRUCTION, REPAIR AND REPLACEMENT

PART ONE - GENERAL

1.01 SCOPE

A. The Contractor shall furnish all of the equipment, labor and materials necessary to install, replace, and/or restore existing pavement structures together with their respective appurtenances as shown on the plans and as specified herein. This work shall include the entire sub-grade preparation, sub-base, base, intermediate pavement course(s), and finish pavement courses together with guttering, tack and/or prime coating, and other pertinent work as necessary to meet the conditions of this contract.

1.02 REPAIR OR REPLACEMENT WORK

- A. For the repair and/or replacement of all existing pavement structures and their respective appurtenances that are removed and destroyed or otherwise damaged by the Contractor in the course of his performance of the work required under this contract, the Contractor shall furnish all equipment, labor, and materials as necessary to properly restore to a condition equal to that at his entry; and to the satisfaction of the Engineer, the Ohio Department of Transportation, ODOT Item 253, the County Engineer, City Engineer, all cinder, slag, gravel, water-bound macadam, bituminous macadam, asphalt and roadways in strict accordance with the drawings and as specified herein.
- B. In general, this item will include stone, slag, cinders, gravel, asphalt and other bituminous materials and curbs, gutters, driveway culverts, and the demolition, excavation and removal of existing roadways.

1.03 REFERENCE TO OTHER PARTS

- A. Other sections of these specifications shall apply, as and where applicable to this Section and such sections will be the same as though they were included in this section.
- B. For all old work where pavement is being repaired and/or replaced as a result of damages occurring thereto during the course of the work of this contract, all clearing and grubbing, removal and storage of topsoil, excavation and/or placing of compacted fill and granular backfill, shall be done as required under other parts of these specifications.

PART TWO - PRODUCTS

2.01 MATERIALS

A. Generally, for all repair and replacement work, all new materials shall match the existing and adjoining work in both composition and quality unless otherwise ordered, specified herein, and/or shown on the drawings. In any stone roadway, the material used for stone fill shall conform to the existing material.

PART THREE - EXECUTION

3.01 ROADWAY SUB-GRADE

- A. The entire area to be occupied by the roadways and parking areas shall be cleared, topsoil removed and stored, and the excavation or compacted fill made as required and brought to the proper elevations per ODOT Item 203. Pipe trenches and other excavations shall be backfilled as required, and thoroughly compacted within the limits of the roadways or parking areas.
- B. After the surface of the sub-grade has been properly shaped and before any stone or slag is placed, the entire sub-grade shall be thoroughly rolled and compacted to a depth of 12 inches per ODOT Item 204. Rolling shall be done with an approved type of self-propelled roller, weighing not less than ten (10) tons. All hollows and depressions which develop during the rolling shall be filled with acceptable materials, and the sub-grade re-rolled. The process of filling and rolling shall be repeated until no depressions develop, and the entire sub-grade has been brought to a uniform condition of stability.

- C. All places which, in the opinion of the Engineer cannot be properly rolled shall be tamped with hand held mechanically or pneumatically powered tampers.
- D. In making the compacted fill and in doing the final sub-grade rolling, the Contractor shall see that the material to be compacted and/or rolled has the proper moisture content to secure maximum compaction. When, in the opinion of the Engineer, the material is too wet, the compacting shall be delayed until the material has dried sufficiently. When, in the opinion of the Engineer, the material is too dry, the material shall be sprinkled with water in an amount to secure the proper moisture content.

3.02 AGGREGATE BASE

- A. Following sub-grade preparation, the Contractor shall spread and fill aggregate base to the depth, grades and lines as shown on the Contract Drawings. The road base material is to conform to ODOT Construction Material 304, consisting of screened crushed stone, crushed slag or approved equal.
- B. After the surface of the aggregate base has been properly shaped, the base is to be compacted. When vibrating equipment is used in conjunction with other methods of compaction, the compacted depth of a single layer shall not exceed 6 inches. When vibrating compaction equipment is not used, the maximum compacted thickness of one layer shall not exceed 3 inches. When the required compacted depth of the base course exceeds 6 inches, the base shall be constructed in two or more layers of approximately equal thickness.

3.03 CONSTRUCTION

- A. All pavement work shall be done in strict accordance with the specifications of the governmental body concerned and the latest ODOT specifications as applicable such as ODOT Item 401, Item 402, Item 403, Item 407, Item 408, Item 409, Item 410, Item 411, Item 421, Item 422, Item 441, Item 442, Item 446 and Item 448, or at the direction of the Engineer.
- B. All pavements disturbed by the Contractor's operations shall be relayed to the thickness of the adjoining pavement and, in all cases; the restoring of pavements shall apply both to foundation courses and to the wearing surface.
- C. Should cracks or settlements appear in adjoining pavements, the paving shall be removed to the extent necessary to secure firm and undisturbed bearing and shall be replaced in a satisfactory manner.
- D. No permanent pavement shall be installed, repaired, and/or restored unless, or until, in the opinion of the Engineer, the condition of the backfill is such as to properly support the pavement.

PART FOUR - SPECIAL PROVISIONS

1.00 SCOPE

A. The installation of all piping, fittings, valves, hydrants, etc. in the performance of pipeline construction work shall include the making of one or more types of pipe joints as specified herein.

B. Related Work

- 1. Including but not limited to the General Conditions, Supplementary Conditions or General Requirements.
- Section 02625 Ductile Iron Pipe & Fittings Section 02634 PVC Pipe (AWWA C900)

1.02 QUALITY ASSURANCE

A. All pipe joints shall conform to their respective ANSI, AWWA and ASTM specifications regarding materials, assembly, etc. as herein after specified.

1.03 SUBMITTALS

A. Prior to the use or placement of pipe joint materials or products specified herein, the Contractor shall submit manufacturer's material specifications and recommended handling and installation procedures.

PART TWO - PRODUCTS

- 2.01 In general, the pipe joint products shall be a product of (or supplied by) the pipe manufacturer supplying the pipe being jointed.
- 2.02 Under Part Three Execution of this specification is further product information which may be included for each joint type.

PART THREE - EXECUTION

3.01 PUSH-ON TYPE JOINTS

- A. Push-on type of joints for cast iron and ductile iron pipe and PVC pipe shall be made where shown on the plans and as specified herein in strict accordance with the manufacturer's recommendation.
- B. No more than one joint at a time shall be "pushed home". In the event that two (2) or more joints are "pushed home" simultaneously, the Contractor shall remove all pipe which was not pushed home "one at a time" and remove and discard the "used" gaskets and relay the pipe "one at a time".
- C. Rubber gaskets shall be rubber O-ring type shaped to fit the particular inside configuration of the bells of the pipe being installed and shall produce a leak-free piping system.
- D. Immediately prior to assembly, thoroughly clean all pipe surfaces which the rubber gasket contacts, insert the gasket properly and lubricate the joint surfaces.
- E. All ends shall be square to the pipe barrel and shall be kept in a straight and square alignment to the receiving bell during assembly.
- F. No weight will be allowed for nor payment made for the gasket or lubricant used, but the cost thereof shall include in the unit price bid for compression joint cast iron and/or ductile iron pipe and fittings.

- G. All "job" cut pipe ends shall be ground, filed or otherwise properly worked on so as to be both square to the pipe barrel (longitudinal axis) and beveled similar to "factory" finished pipe ends. There shall be no "burrs" on any part of the cut pipe end.
- H. All push-on type joints for cast iron and ductile iron pipe, including their respective appurtenance shall conform to ANSI 21.1 (AWWA C111).
- All push-on type joints for PVC pipe shall be integral bell push-on type meeting the requirements of ASTM D3139.
 Gaskets shall be rubber ring type meeting the requirements of ASTM F-477.

3.02 COMPRESSION JOINTS FOR PRESTRESSED CONCRETE CYLINDER PIPE

A. Compression joints for prestressed concrete cylinder pipe shall be made in accordance with AWWA C 301 and with the requirements of the particular item specification(s) for prestressed concrete cylinder pipe.

3.03 COMPRESSION JOINTS FOR ASBESTOS CEMENT PIPE

A. Compression joints for asbestos cement pipe shall be made in accordance with the requirements of AWWA C 400 for asbestos cement pipe. All pipe ends, pushing home methods, pipe cutting, etc. shall be similar to that specified in the foregoing specifications.

3.04 FLANGED JOINTS FOR CAST IRON/DUCTILE IRON PIPE AND FITTINGS

- A. Flanged joints shall conform to AWWA C 110 or ANSI A21.10. Flanged joints shall not be installed underground except within structures as indicated on plans or directed by the Engineer.
 - 1. All flanged joints shall be thoroughly bolted with through, stud or tap bolts of required size.
- B. Appurtenances used to make flanged joints shall include: 1/8" thick red rubber gaskets, bolts having American Standard Heavy Unfinished Hexagonal Head and Nut dimensions in conformance with ANSI B.18.1, and material for bolts and nuts shall conform to ASTM A 575 or A 576.
 - 1. All bolt heads and nuts shall conform in dimensions to the American Standard heavy series, and nuts shall be hexagonal cold pressed with well fitting threads.
 - Bolts and nuts shall be cadmium plated by an approved process with a plate thickness of 0.0003 to 0.0005 inches.
 - a. In lieu of cadmium plating, galvanizing will be acceptable.
 - 3. All studs shall be made from silicon bronze ASTM B 124 with bronze nuts where used in contact with any liquid or buried underground or as called for on the contract drawings.
- C. All nuts and bolts that come into contact with water shall be painted with two (2) heavy coats of Inertol No. 49 thick, made for bolts, studs, nuts or gaskets used for flanged joints, and the cost thereof shall be included in the unit price bid for flanged cast/ductile iron pipe and flanged cast/ductile iron fittings.

3.05 FLANGED JOINTS FOR PRESTRESSED CONCRETE CYLINDER PIPE

A. Flanged joints for prestressed concrete cylinder pipe and for steel pipe shall be installed as shown on the drawings. Flanges shall be either cast steel, forged or rolled steel, or properly welded and machined fabricated steel plates welded to pipe cylinder with two (2) continuous welds. They shall have plain faces and shall be faced true and smooth at right angles to the axis of the pipe and shall be spot faced on the back. Drilling shall conform to ANSI one hundred twenty-five (125) pound standards. All bolts for flanges and for other types of bolting shall conform to ASTM A 307, Grade A, except where one or both flanges are cast iron, in which case bolts shall be Grade B.

- B. All bolts used in the finished work for flanges and tied joints for concrete pipe shall be of medium open hearth or electric furnace steel. The ends of all bolts must be finished to a standard radius in an acceptable manner. All screw threads shall be American Standard Coarse Thread (N.C.). Stud bolts shall be used to make the flanged joints on pipe. All nuts shall be hexagonal, cold pressed, semi-finished and made of medium open hearth, electric furnace or Bessemer process steel. All dimensions shall be according to American Standard Heavy. Bolts and nuts shall be galvanized before shipment and not primed. Gaskets for flanged pipe shall be full-faced rubber one-sixteenth (1/16) inch thick equal to Rainbow Style 9 as manufactured by the U.S. Rubber Company.
- C. All forged or rolled steel pipe flanges shall conform to ASTM A 181, Grade 60.
- D. All structural steel shall conform to ASTM A 36.
- E. Iron Castings must be smooth and free from blowholes and other defects and the material shall conform to ASTM A 48, Class 30 B.

3.06 MECHANICAL JOINTS

- A. All mechanical joints including their respective appurtenances shall conform to ANSI 21.11 (AWWA C111).
- B. M.J. Bolts
 - 1. All mechanical joints shall be thoroughly bolted in accordance with the manufacturer's recommendations with cadmium plated tee head bolts and nuts of high strength, heat treated cast iron or other approved materials having minimum yield strength of forty-five thousand (45,000) pounds per square inch and an ultimate tensile strength of seventy thousand (70,000) pounds per square inch.
 - 2. Joint bolts shall be tightened by the use of approved wrenches and to a tension recommended by the pipe manufacturer. Overstressing of bolts to compensate for poor installation practice shall not be permitted.

C. M.J. Gaskets

- Gaskets for water service shall be plain rubber gaskets made of first grade plantation rubber in accordance with ANSI 21.11.
- 2. Gaskets for sludge, gas, waste lines, etc., shall be plain rubber gaskets tipped with Thickol or ASTM D2000, Type SA-710, or equal.
- D. Glands shall be of high strength cast/ductile iron.
- E. Where connections are made between wrought iron pipe and mechanical joints, an approved type of transition gasket and fitting shall be used in the mechanical joint in accordance with the manufacturer's standards and recommendations.
- F. All "job" cut pipe ends shall be ground, filed or otherwise properly worked on so as to be both square to the pipe barrel and beveled similar to "factory" finished pipe ends. There shall be no "burrs" on any part of the cut pipe end.
- G. If sections of pipeline are "pre-assembled" at a location other than the intended final resting location of the piping, so as to include a fitting or line valve, the Contractor shall handle such "pre-assembled" sections so as to avoid deflections greater than allowed in published data normally provided by the respective pipe manufacturer. Such sections shall be limited in length to include no more than a standard length of pipe plus one (1) fitting and shall contain no more than two (2) pre-assembled joints. Any excessively deflected "pre-assembled pipe" shall be disassembled, the gaskets shall be discarded, and all reassembly (if it be repeated) all at the Contractor's risk and expense.
- H. Where joints are underground, bolts and nuts shall be painted with two (2) heavy coats of Inertol No. 49 thick, or an approved equal.
- Where shown on the drawings, or ordered, mechanical joints shall be provided with approved harnesses to affect tied joints.

- J. No special payment will be made for lock type joints, glands, bolts, nuts or gaskets used for mechanical joints, but the cost thereof shall be included in the unit price bid for mechanical joint cast/ductile iron pipe and mechanical joint cast/ductile iron fittings. Payment on a tonnage basis will be based on the body weight of the pipe or fittings only and will not show additional weight of accessories.
- K. Approved harnesses to affect tied joints will be paid for as a part of their respective pipeline construction.

3.07 BALL AND SOCKET JOINTS

- A. Ball and socket joints shall be made where shown on the drawings and shall conform to AWWA C 111 and shall be subject to the approval of the Engineer.
- B. Ball and socket joints (river crossing) shall be restrained, boltless and capable of deflecting up to fifteen (15) degrees and shall be installed in accordance with the manufacturer's recommendations.
- C. Ball and socket joints shall be as manufactured by Clow Corporation, American Cast Iron Pipe Company or equal.

3.08 GROOVED-END JOINT COUPLINGS

- A. Grooved-end joint couplings for ductile iron piping shall be used where indicated on the drawings. Grooved and joint couplings shall be watertight, and designed for the working pressures specified for the piping system with which they are to be used. Couplings shall be self-centering and shall engage and lock in place the grooved pipe and pipe fitting ends, in a positive couple. Where grooved-end joint couplings are shown on the drawings, pipe grooves shall be located such as to provide a flexible-type joint which provides for linear and angular movement. Coupling housing clamps shall be fabricated in two (2) or more sections of malleable iron castings, conforming to the requirements of ASTM A 47, Grade 32510. Coupling gaskets shall be molded synthetic rubber, conforming to ASTM D 2000, Grade 3BA615A14-B13. Bolts and heavy nuts shall conform to ASTM A 183. Grooved, hinged flange adapters with gaskets, shall be furnished for making valve or flanged connections, and shall be constructed of the same materials as used for the couplings.
- B. Pipe grooving shall be done by the manufacturer and in accordance with the pipe coupling manufacturer's specifications.
- C. Field grooving of pipe shall not be permitted, except for occasional field make-up pieces when permitted by the Engineer.
- D. Grooved-end joint couplings shall be Victaulic, Dresser or equal.

3.09 MEGA LUG

Mechanical joint restraint, for ductile iron pipe and/or for C900/C905 PVC pipe, shall be incorporated into the design of the follower gland (Glands shall be manufactured of ductile iron confirming to ASTM A536-80). The restraining mechanism shall consist of individually actuated wedges that increase their resistance to pullout as pressure or external forces increase. The device shall be capable of full mechanical joint deflection during assembly and the flexibility of the joint shall be maintained after burial. The joint restraint ring and its wedging components shall be made of grade 65-45-12 ductile iron conforming to ASTM A536-84. The wedges shall be ductile iron heat treated to a minimum hardness of 370 BHN. Dimensions of the gland shall be such that it can be used with the standardized mechanical joint bell conforming to ANSI/AWWA C111/A21.11 and ANSI/AWWA C153/A21.53 of the latest revision. Torque limiting twist-off nuts sized same as tee-head bolts, shall be used to insure proper actuation of the restraining wedges. For ductile iron pipe, the restraint shall be the Series 1100 Megalug restraint as produced by EBAA Iron, Inc. or equivalent and for C900/C905 PVC pipe, the restraint shall be the EBAA Iron Series 2000 PV or equivalent.

Pipe Material	Ductile Iron Pipe	C900/C905 PVC Pipe
Joint Type	Mechanical	Mechanical
Sizes	3" thru 48"	4" thru 24"
Rated Water Pressure		
350 psi	16" and smaller	-
250 psi	18" thru 48"	-
Tested to	-	UNI-B-13-92
UL Listed for Approved	3" thru 24"	Same as DIP
	3" thru 12"	Same as DIP
Available Product Manufacturer	EBAA Iron	EBAA Iron
Catalog I.D.	Series 1100 Megalug	Series 2000 PV

M.J. PVC Joint Restraints for C900 3" thru 12" shall be pressure rated: 200 psi for DR14, 150 psi for DR 18, 100 psi for DR 25.

M.J. PVC Joint Restraints for C905 14" thru 24" shall be pressure rated: 235 psi for DR18, 165 psi for DR 25.

For C900/C905 PVC pipe bells restraint rings shall be made of ductile iron components. All ductile iron shall conform to ASTM A536. A split ring shall be used behind the bell and a serrated restraint ring shall be used to grip the pipe. A sufficient number of bolts shall be used to connect the bell ring and the pipe ring. The combination shall have a minimum working pressure rating of 150 psi. The restraint shall be the Series 1600 for C900 and Series 2000 for C905 as produced by the EBAA Iron, Inc or equivalent.

When used in lieu of threaded or welded flanged spool pieces, restrained flange adapters shall be made of ductile iron conforming to ASTM A536 and have flange bolt circles that are compatible ANSI/AWWA C115/A21.15. Restraint for the flange adapter shall consist of individually actuated gripping wedges to maximize restraint capability. Torque limiting actuating screws shall be used to insure proper initial lengths of pipe to be field cut to allow a minimum 0.6" gap between the end of the pipe and the mating flange without affecting the integrity of the seal. For PVC pipe, the flange adapters will have a pressure rating equal to the pipe. For Ductile Iron Pipe, the flange adapter shall have a safety factor of 2:1 minimum. The flange adapter shall be the Series 2100 MEGAFLANGE adapter as produced by the EBAA Iron, Inc. or equivalent.

When called for in the plans, flexible expansion joints shall be installed in the location indicated on the drawings and shall be manufactured of ductile iron conforming to the material properties of ANSI/AWWA C153/A21.53. Each flexible expansion joint shall be pressure tested against its own restraint to a minimum of 350 psi (250 psi for flexible expansion joints 30 inches and larger). Each flexible expansion joint shall consist of an expansion joint designee and cast as an integral part of a ball and socket type flexible joint, having a minimum of 15 degrees deflection per ball and 4-inches minimum expansion. All internal surfaces and seal contact surfaces parts shall be lined with a minimum of 15 MILS of fusion bonded epoxy conforming to the application requirements of ANSI/AWWA C213 and shall be holiday tested with a 1500-volt spark test conforming to said specifications. All flexible expansion joints shall be FLEX-TEND as manufactured by EBAA Iron Inc. or equivalent.

3.10 BOLTLESS RESTRAINED JOINT

- A. Boltless restrained joints shall be used where called for on the drawings or as directed by the Engineer to provide restraint against external forces or against separation due to internal pressure.
- B. Types of boltless restrained joints acceptable are "Super-Lock" by Clow Corporation, "Lok-Fast" by American Cast Iron Pipe Company, "Lok-Tyte" by United States Pipe and Foundry Company or equal.

PART FOUR - SPECIAL PROVISIONS

THIS PAGE INTENTIONALLY LEFT BLANK

1.01 SCOPE

- A. The Contractor shall furnish and install all ductile iron pipes at the locations shown on the drawings or as directed by the Engineer.
- B. To assure that the iron is suitable for satisfactory drilling and cutting, the chemical constituents shall meet the physical property recommendations of ASTM A 536.

C. Related Work:

- 1. Including, but not limited to the General Conditions, Supplementary Conditions or General Requirements.
- 2. All applicable Divisions of the Technical Specifications.

1.02 QUALITY ASSURANCE

A. All ductile iron pipe shall meet AWWA C151.

1.03 SUBMITTALS

A. The Contractor shall submit shop drawing, including the manufacturer's material specifications and recommended handling and installation procedures.

PART TWO - PRODUCTS

2.01 PIPE WALL THICKNESS

A. The minimum wall thickness of the pipe barrel shall be that indicated in ANSI A21.50 (AWWA C151) for laying condition "2", 150 psi internal working pressure and a surge pressure increase of 100 psi. Class shall be as shown on drawings, indicated in specifications or established by the Engineer.

2.02 COATING AND LINING

- A. The outside surface of all ductile iron pipe shall be shop coated with either a coal tar or asphalt base bituminous material. If this coating material is found to be damaged prior to the pipe trench being backfilled, the Contractor shall provide and apply additional material of that required to repair the damages. The Contractor shall have sufficient coating material available at the job site prior to laying the pipe.
- B. All pipe used within buildings and structures and which are to receive field coats of paint shall not be coated with any black bituminous paint. Such pipe, after proper cleaning, shall be painted with one (1) coat of primer paint that will be compatible with the field coats. Painting specifications included in the Contract Documents, shall be followed for cleaning and painting.

2.03 JOINTS

- A. Mechanical Joints and Push-on Joints including their respective appurtenances shall conform to ANSI 21.11 (AWWA C 111).
- B. Flanged joints shall conform to AWWA C 110 or ANSI A21.10. Flanged joints shall not be installed underground except within structures as indicated on plans or directed by the Engineer.
- C. Appurtenances used to make flanged joints shall include 1/8" thick red rubber gaskets, bolts having American Standard heavy unfinished hexagonal head and nut dimensions in conformance with ANSI B.18.1, and material for bolts and nuts shall conform to ASTM A 575 or A 576.

D. Ball and socket joints (river crossing) shall be restrained, boltless and capable of deflecting up to fifteen (15) degrees and shall be installed in accordance with the manufacturer's recommendations.

2.04 FITTINGS

- A. All standard and special cast iron/ductile iron castings shall conform to the latest applicable AWWA and/or ANSI specifications for pressure fitting with end conditions as specified herein. AWWA C 110 (ANSI 21.10) shall be applicable for all short-bodied cast iron/ductile iron fittings.
- B. Fittings for pipe sizes of twelve (12) inches in diameter and smaller shall be rated for 250 psi working pressure; fittings for pipe sizes of fourteen (14) inches diameter and larger shall be rated for 150 psi working pressure in accordance with ANSI C 110. Fittings for higher working pressures will be noted on the plans.
- C. The end conditions of each fitting shall be as required to accommodate the joining requirements for the particular pipe material being connected to the fitting in accordance with the piping layout shown on the plans. The particular pipe material to be connected to the fitting is specified elsewhere in these specifications.
- D. The outside surface of all buried cast iron/ductile iron fittings shall be shop coated with either a coal tar or asphalt base bituminous material. If this coating material is found to be damaged prior to the pipe trench being backfilled, the Contractor shall provide and apply additional material of that required to repair the damages. The Contractor shall have sufficient coating material available at the job site prior to laying the pipe.

2.05 POLYETHYLENE ENCASEMENT

A. The ductile iron pipe, fittings and appurtenances buried underground, shall be encased with 8 mil polyethylene film conforming to ANSI A21.5 (AWWA C 105), unless noted otherwise.

PART THREE - EXECUTION

3.01 INSTALLATION

- A. Process and Pressure Pipe and Fittings
 - 1. Pipe and appurtenances shall be installed true to line, grade, and location, with joints centered, spigots home, pipe properly supported and restrained against movement, and all valve stems.
 - 2. All elbows, tees, plugs, etc. shall be properly anchored, blocked, or otherwise restrained to prevent movement of the pipe in the joints due to internal or external pressure.
 - 3. The open ends of all pipes and special castings shall be plugged or otherwise closed with a watertight plug to the approval of the Engineer before leaving the work for the night, and at other times of interruption of the work. All pipe ends which are to be permanently closed shall be plugged or capped and restrained against internal pressure.
 - 4. Where new or existing pipe requires cutting in the field, it shall be done in a manner to leave a smooth end at right angles to the pipe centerline.
 - 5. Just prior to joining the pipes, the surfaces of the joint rings shall be wiped clean and the joint rings and rubber gaskets shall be liberally lubricated with an approved type of vegetable oil soap. The spigot end, with the gasket placed in the groove, shall be entered into the bell of the pipe already laid, making sure that both pipes are properly aligned. Before the joint is fully "home" the position of the gasket in the joint shall be determined by means of a suitable feeler gauge supplied by the pipe manufacturer. If the gasket is found not to be in proper position, the pipes shall be separated and the damaged gasket replaced. The pipe is then forced "home" firmly and fully. In its final position, the joint between the pipes shall not be deflected more than 1/2 in. at any point.
- B. Flanged Joints for Cast Iron/Ductile Iron Pipe and Fittings
 - 1. Flanged joints shall conform to AWWA A21.10 or ANSI C 110. Flanged joints shall not be installed underground except within structures as indicated on plans or directed by the Engineer.
 - a. All flanged joints shall be thoroughly bolted with trough; stud or tap bolts of required size.

- 2. Appurtenances used to make flanged joints shall include 1/8" thick red rubber gaskets, bolts having American Standard heavy unfinished hexagonal head and nut dimensions in conformance with ANSI B.18.1, and material for bolts and nuts shall conform to ASTM A 575 or A 576.
 - a. All bolt heads and nuts shall conform in dimensions to the American Standard heavy series and nuts shall be hexagonal cold pressed with well fitting threads.
 - b. Bolts and nuts shall be cadmium plated by an approved process with a plate thickness of 0.0003 to 0.0005 inches.
 - 1. In lieu of cadmium plating, galvanizing will be acceptable.
 - c. All studs shall be made from silicon bronze ASTM B 124 with bronze nuts where used in contact with any liquid or buried underground or as called for on the contract drawings.
- 3. All nuts and bolts that come into contact with water shall be painted with two (2) heavy coats of Inertol No. 49 thick, made for bolts, studs, nuts or gaskets used for flanged joints, and the cost thereof shall be included in the unit price bid for flanged cast/ductile iron pipe and flanged cast/ductile iron fittings.

C. Mechanical Joints

1. All mechanical joints including their respective appurtenances shall conform to ANSI C 111 (AWWA 21.11).

2. M.J. Bolts

- a. All mechanical joints shall be thoroughly bolted in accordance with the manufacturer's recommendations with cadmium plated tee head bolts and nuts of high strength, heat treated cast iron or other approved materials having minimum yield strength of forty-five thousand (45,000) pounds per square inch and an ultimate tensile strength of seventy thousand (70,000) pounds per square inch.
- b. Joint bolts shall be tightened by the use of approved wrenches and to a tension recommended by the pipe manufacturer. Overstressing of bolts to compensate for poor installation practice shall not be permitted.
- c. All nuts and bolts which come into contact with water shall be stainless steel type 316.

3. M.J. Gaskets

- a. Gaskets for water service shall be plain rubber gaskets made of first grade plantation rubber in accordance with ANSI 21.11.
- Gaskets for sludge, gas, waste lines, etc. shall be plain rubber gaskets tipped with Thiokol or ASTM D2000, Type SA-710, or equal.
- 4. Glands shall be of high strength cast/ductile iron.
- 5. Where connections are made between wrought iron pipe and mechanical joints, an approved type of transition gasket and fitting shall be used in the mechanical joint in accordance with the manufacturer's standards and recommendations.
- 6. All "job" cut pipe ends shall be ground, filed or otherwise properly worked on so as to be both square to the pipe barrel and beveled similar to "factory" finished pipe ends. There shall be no "burrs" on any part of the cut pipe end.
- 7. If sections of pipeline are "pre-assembled", at a location other than the intended final resting location of the piping, so as to include a fitting or line valve, the Contractor shall handle such "pre-assembled" sections so as to avoid deflections greater than allowed in published data normally provided by the respective pipe manufacturer. Such sections shall be limited in length to include no more than a standard length of pipe plus one (1) fitting and shall contain no more than two (2) pre-assembled joints. Any excessively deflected "pre-assembled pipe" shall be disassembled, the gaskets shall be discarded, and all reassembly (if it be repeated) all at the Contractor's risk and expense.

- 8. Where joints are underground, bolts and nuts shall be painted with two (2) heavy coats of Inertol No. 49 thick, or an approved equal.
- 9. Where shown on the drawings, or ordered, mechanical joints shall be provided with approved harnesses to affect tied joints.
- 10. No special payment will be made for lock type joints, glands, bolts, nuts or gaskets used for mechanical joints, but the cost thereof shall be included in the unit price bid for mechanical joint cast/ductile iron pipe and mechanical joint cast/ductile iron fittings. Payment on a tonnage basis will be based on the body weight of the pipe or fittings only and will not show additional weight of accessories.
- 11. Approved harnesses to affect tied joints will be paid for as a part of their respective pipeline construction.

PART FOUR - SPECIAL PROVISIONS

1.01 SCOPE

- A. The Contractor shall, under Section 02638 shall furnish all the materials for and shall properly install at the location shown on the contract drawings or as directed by the Engineer all high density polyethylene (HDPE) forcemain and fittings necessary for the proper completion of the work included under this contract.
- B. All sewer pipes shall conform to American Society of Testing Materials Specifications, as set forth for the various classifications of pipe shown on the plans and/or in the proposal of these specifications. No old pipe or specials that have previously been used will be allowed in the herein specified work.

C. Related Work:

1. Including but not limited to the General Conditions, Supplementary Conditions or General Requirements.

1.02 SUBMITTALS

A. The Contractor shall furnish catalog data and specifications for approval describing in detail all pipe and specials proposed to be furnished under this Contract and a letter certifying that all such materials will be made to meet the applicable ASTM Specifications for the various classifications of pipe shown on the plans and/or in the proposal of these specifications.

PART TWO - PRODUCTS

2.01 MATERIALS

- A. All HDPE forcemain pipe used, as covered under Section 02638, shall conform to ASTM F714, with end being designated for the type of joint as specified herein.
- B. Dimensions: Unless otherwise shown, the minimum thickness of the barrel of the pipe shall be Dimension Ratio (SDR) 21-80 PSI.
- C. Pipe and fittings shall be made from virgin PE compound as defined and described in ASTM D3350.
- D. Materials of construction, including joints and fittings, shall be suitable for exposure to raw sewage, and shall also be UV stabilized with either 2% carbon black or titanium dioxide.

2.02 JOINTS AND FITTINGS

- A. Thermal Butt-Fusion: All joints for PE pipe shall be of the thermal butt-fusion conforming to ASTM F2620.
- B. Other: Connections to pipe of different materials shall be made with adapters designed to join those materials.

2.03 DIMENSIONS

- A. SDR 17 required.
- B. Pipe intended to be straight shall have a maximum deviation from straightness of 1/16 inch per lineal foot when measured in accordance with ASTM D 2122.

2.04 INSPECTION

A. All pipe and fittings will be inspected by the Engineer or his authorized representative immediately prior to installation.

PART THREE - EXECUTION

3.01 STORAGE

A. All HDPE fixtures and pipe, if stored outside, shall be covered with an opaque material to protect it from the sun's rays.

3.02 INSTALLATION

- A. Cutting of all pipes shall be done with sharp tools. The ends of each pipe shall be reamed until all burrs or fins are removed.
- B. Pipe joints shall conform to respective industry standards.
- C. Installation of the pipe shall be in accordance with ASTM recommended practice D2321.
- D. Pipe shall be firmly bedded throughout the full length with the exception of where bell holes are required. Where unstable soil conditions occur under buildings, support shall be made from the underside of the structural slab by an approved type hanging device embedded in the concrete.
- E. After installation of the water main is complete, restore drilling and receiving pits to equal or better condition than originally found.

3.03 TESTING

- 1. All pipe sections, specials and jointing materials shall be carefully examined for defects and no piece shall be laid that is known to be defective. Any defective piece discovered installed shall be removed and replaced with a sound one in a manner satisfactory to the Engineer at the Contractor's expense.
- 2. Defective material shall be marked with permanent ink marker or lumber crayon and removed from the job site before the end of the following day.

B. Field testing

- 1. All materials, process of manufacturing and finished pipe shall be subject to inspection and approval.
- 2. The Engineer may select one sample of pipe on the job site of each production run of each size and type of pipe to be tested by the laboratory. The Contractor shall furnish the first test piece or pipe core and any additional sample required because of failures. Should the sample fail to meet specifications, retests shall be conducted by the laboratory in conformance with the specifications listed herein for that particular pipe material.

PART FOUR - SPECIAL PROVISIONS

1.01 SCOPE

A. This section specifies the system, method, or process to include all labor materials, tools, equipment and incidentals necessary to provide for the complete rehabilitation/replacement of deteriorated pipe by the Pipe Bursting System. Pipe bursting is the construction technique of replacing an existing, underground pipe system in situ by simultaneously "bursting" the existing pipe and installing a new pipe in its place. Essentially, the process involves the use of a static "moling" device, suitably sized to break out the old pipe with flared plug that bursts the existing pipe. Forward progress of the "mole" shall be aided by the use of hydraulic static pull method. The replacement pipe is either pulled or pushed into the bore. The method allows for the replacement pipe size on size from 2-inch through 36-inch and/or upsizing in varying increments up to 36 inches.

1.02 QUALITY ASSURANCE

- A. Certification: The Contractor shall provide qualifications to the representative upon request evidence of competency and authority to perform pipe bursting. The qualifications shall at a minimum include the following:
 - 1. Pipe Bursting Experience: The Contractor shall have a minimum of two (2) years of experience in the pipe bursting business and a record of at least four (4) mile of pipe bursting using the hydraulic static pull method and pre-chlorination. The contractor has to be certified by the AWWA in pre-chlorination where applicable.
 - 2. Pipe Bursting Certification: The Contractor shall be trained by the pipe bursting equipment manufacturer in the use of the equipment for pipe bursting.
 - 3. Pipe Bursting Patent: The Contractor shall be licensed for the use of the pipe bursting technology patent.
 - 4. Thermal Fusion Training: The Contractor shall be trained by the thermal fusion equipment manufacturer in the use of the equipment for thermal butt-fusion of high-density polyethylene (HDPE) pipe.
 - Underground Utility License: The Contractor shall be licensed by the State of Florida as a Certified Underground Utility Contractor.

PART TWO - PRODUCTS

2.01 PIPE

A. Pipe shall be high-density polyethylene (HDPE) of the specified SDR ratings. HDPE resin shall be PE3408 resin characterized by ASTM D3350. The HDPE pipe shall be easily identifiable with a minimum of one stripe integrally extruded longitudinally in the exterior of the pipe wall or be of a solid color according to the County color applicable to the service. Mains for gravity sewer applications shall be gray color for ease of viewing when televising.

2.01 Fittings

A. Fittings for pressure systems shall be ductile iron with a minimum working pressure rating of 100 psi using HDPE MJ adapters to transition from the HDPE pipe to the fitting. At locations were bends are required pre-cast thrust blocks shall be installed.

2.01 Stiffeners

A. Stiffeners Inserts Stainless steel stiffener inserts, ASTM 240, shall be used for all fittings and connections to HDPE pipe. Stiffeners shall be of SS 304, wedge-type design.

2.01 Service Connections

A. Service connection fittings for pressure systems shall be HDPE electrofusion type fittings with a minimum working pressure rating of 100 psi. Service saddles shall be self-tapping and sealing. Double-strapped ductile iron body service saddles may be used in lieu of electrofusion type.

PART THREE - EXECUTION

3.01 Execution

- A. <u>Material Handling</u> No materials shall be dumped, dropped, pushed or rolled into a trench. Pipe may be pulled longitudinally into the trench after fusion of the pipeline. Pulling of the main shall be accomplished by mechanical action during pipe bursting operations.
- B. <u>Pipe Bursting</u> Prior to commencement of the construction, the Contractor shall submit to the Contractee a pipe bursting plan which shall minimally include pit locations and schedule, service line replacement, bursting distances and directions, and service outage and reinstatement schedule.

Pipe bursting accomplished using the hydraulic method. In general, the bursting operation shall be as follows:

- Post notices of service interruption and outages as indicated in the pipe-bursting plan.
- Isolate the existing system and excavate launch, bursting, and service pipes as indicated in the pipe-bursting plan.
- Construct placement service lines.
- Set up the bursting equipment in the bursting pit and insert the bursting rods or cable through the host pipe
- Connect the bursting head to the main and the bursting rods or cable in the launch pit.
- Burst the existing main.
- Install new service connection fittings and connect new service lines.
- Flush the new main then connect the new main to the existing system; and
- Continue this series of operation to complete the full scope of burstings.
- C. <u>Launching and Bursting Pit</u> Pits shall be strategically located along the alignment of the pipe to be burst to minimize the quantity of pits. The Contractor shall prepare a pit location schematic illustrating the planned pit locations and schedule for pit excavation, backfilling and restoration. The duration that pits are open shall be kept to a minimum. Pit locations shall consider locations of existing and proposed valves, hydrants, fittings, services, and isolating sections of the existing system to minimize service interruption to customers.
- D. <u>Service Pits</u> Pits shall be required to install service connection fittings and reconnect services to the newly installed pipe.
- E. <u>Service Line Replacement</u> The pipe-bursting plan shall include the schedule for replacing service lines and method for replacing lines (bursting existing service lines and /or moling new service lines).
- F. <u>Bursting Distance and Directions</u> The Contractor shall include in the pipe bursting plan distances and directions of the bursts to be performed.
- G. <u>Service Outage and Reinstatement</u> The contractor shall minimize service interruption to customer. Service outage shall be strictly limited to the hours of 8:00 AM to 6:00 PM, Monday through Friday. No service interruption shall be allowed from 6:00 PM to 8:00 AM, Monday through Friday or at all on Saturdays, Sundays, or legal holidays. The pipe-bursting plan shall include the days and hours planned for service outage and reinstatement to each customer. NOTE: If off hours bursting is anticipated, special permission must be obtained. The Contractor shall coordinate with the Contractee and post notices to the customers a minimum of 48 hours prior to service interruption.
- H. <u>Pit Contamination</u> Prevention Pits shall be kept as dry as possible and shall be excavated to at least one foot below the pipe invert to minimize the potential for contamination during connection of the new main valves, fittings, and services.
- I. Pipe Jointing Sections of polyethylene replacement pipe shall be assembled and joined on the job site above the

ground. Jointing shall be accomplished by the heating and butt-fusion method in strict conformance with the manufacturer's printed instructions. The Butt-fusion method for pipe jointing shall be carried out in the field by certified operators with prior experience in fusing polyethylene pipe with similar equipment using proper jigs and tools per standard procedures outlined by the pipe manufacturer. These joints shall have a smooth, uniform; double rolled back bead made while applying the proper melt, pressure, and alignment. It shall be the sole responsibility of the Contractor to provide an acceptable butt-fusion joint. Who shall make all joints available for inspection before the insertion. The replacement pipe shall be joined on the site in appropriate working lengths near the insertion pit.

- J. <u>Joining and Connections</u> Before joining and before any special surface preparation, surfaces must be clean and dry. General dust and light soil may be removed by wiping the surfaces with clean, dry, lint-free cloths. Heavier soil may be washed or scrubbed off with soap and water solutions, followed by thorough rinsing with clean water, and drying with dry, clean, lint-free cloths.
- K. <u>Cutting Pipe</u> Joining methods for plain end pipe require square-cut ends. Pipe cutting is accomplished with quillotine shears, run around cutters, and saws.
- L. <u>Cutting Branch Outlet Holes</u> Except for self-tapping saddle tees, hole cutting is required for field installed side outlet fittings. Polyethylene pipe hole saws shall be used.
- M. Heat Fusion Joining Heat fusion joining is the process where mating surfaces are prepared for joining, heated until molten, joined together, and cooled under pressure. All fusion procedures require appropriate surface preparation tools, alignment tools, and temperature controlled heating irons with properly shaped, non-stick heater faces. An open flame cannot be used for heating because it oxidizes the surface and prevents bonding. During joining, all heat fusion procedures require the mating components to be moved several inches apart to accommodate surface preparation and surface heating tools. All fusions shall be constructed in strict accordance with pipe and fitting manufacturers' recommendations.
- N. Socket Fusion Socket fusion shall be used with ½ inch through four-inch pipe and fittings.
- O. <u>Saddle Fusion</u> Saddle fusion outlets may be used for eight-inch and smaller outlets applied to twelve-inch and larger mains. Larger outlets for larger main sizes shall be factory fabricated.
- P. <u>Butt Fusion</u> Butt fusion joints shall be field constructed between pipe and fittings. Fusion may occur in the trench.
- Q. <u>Electrofusion</u> Electrofusion is a heat fusion process where a coupling or saddle fitting contains an integral heating source. After surface preparations, the fitting is installed on the pipe, and the heating source is energized. During heating, the fitting and pipe materials melt, expand, and fuse together. Heating and cooling cycles are automatically controlled.

3.02 Gravity Lines

- A. <u>Pre-Installation Video Inspection</u> It shall be the responsibility of the Contractor to video inspect the main prior to pipe bursting to assure that exiting pipe conditions are acceptable for pipe bursting, and to locate all active service line connections. . Contractor shall provide one copy of each video inspection to the Contractee.
- B. <u>Post-Installation Video of Completed Sections</u> The Contractor shall provide the Contractee a color video tape taken by a pan and tilt camera that pans 275 degrees and rotates 360 degrees for close up view showing the completed work, including the condition of the restored service connections.
- C. <u>Bypassing Sewage</u> In wastewater applications, when required for acceptable completion of the pipe bursting, the Contractor shall provide for continuous sewage flow around the section(s) of pipe designated for pipe replacement. The pump bypass discharge lines shall be rigid of adequate capacity and size to handle flow, solid PVC with socket welds or HDPE butt-fused. Lay flat piping may be used when permitted by the Contractee. Prior to disassembling the discharge piping, the piping shall be flushed with clean water in its entirety. The cost for flushing operations and water shall be incidental to the bypass piping.

When bypassing conditions require overnight or non-working days operation, a standby bypass pump of the same size as the primary pump shall be on-site ready for emergency use in the event that the primary pump fails

D. Sags in Line If pre-installation video inspection reveals a sag in the existing sewer that is greater than one-half the

diameter of the existing pipe, it shall be the Contractor's responsibility to install the replacement pipe to the result in an acceptable grade without the sag. The Contractor shall take in necessary measures to eliminate these sags, as directed by the Contractee. Pipe replacement, digging a sag elimination pit, and bringing the bottom of the pipe trench to a uniform grade in line with existing pipe invert or by other measures that shall be acceptable to the Contractee.

E. <u>Sealing and Benches in Manhole</u> The replacement pipe shall be installed with a tight fitting seal with the existing or mew manhole. A Fernco CMA Water Stop Gasket or approved equal shall be placed circumferentially on the replacement pipe and encased with cementitious non-shrink grout to prevent inflow at the manhole. The top half of the pipe within the manhole shall be neatly cutoff and not broken or sheared off, at least four inches away from the manhole walls. The channel in the manhole shall be a smooth continuation of the pipe(s) and shall be merged with other lines or channels, if any. Channel cross-section shall be U-shaped with a minimum height of half pipe diameter to three-fourths of the pipe diameter for fifteen inches and larger. The side of the channels shall be built up with mortar/concrete, as specified, to provide benches at a maximum of one in 12 pitch towards the channel.

The replacement pipe in the manhole shall be sealed as specified above before proceeding on to the next manhole section and all manholes shall be individually inspected for replacement pipe outfalls, benches and sealing.

Where excavations for the insertion of the replacement pipe are made between two manholes, the ends of the pipe will be cut smooth and square to the axis so that it can by joined in a workman like manner such that both ends meet and touch uniformly and continuously. A full circle repair clamp (Smith-Blair or approved equal) shall be used. Minimum clamp length shall be 24 inches.

F. <u>Sewer Service Laterals and Connections</u> Existing service connections shall be located before initiating sewer main replacement operations. Service laterals shall be reconnected to the new sewer line after replacement and before video inspection is completed. Any services remaining off line for an extended period of time, or any connections as deemed necessary by the Contractee to protect the customer, shall be bypass pumped until such time that they can be reconnected.

Connection of the new service lateral, green color (ASTM D-3034 SDR 35 PVC Pipe) to the new sewer main shall be accomplished by use of the watertight compression-fit service connection. The service connection shall be specifically designed for connection to the HDPE sewer main being installed, and shall be INSERTA TEE, as manufactured by Insert Tee Fittings, Inc., Hillsboro, Oregon, or an approved equal. Surface materials to be removed for excavation purposes shall be replaced to the condition they were prior to excavation. Affected grassed area shall be sodded.

3.03 PIPE BURSTING OF PRESSURE MAINS

A. Existing service connections shall be located before initiating main replacement operations. Service laterals shall be reconnected to the new line after replacement, flushing and pressure testing is completed. For wastewater applications, any tie-ins remaining offline for an extended period of time, or any connections as deemed necessary by the Contractee to protect the customer, shall be bypass pumped until such time that they can be reconnected

Surface materials to be removed for excavation purposes shall be replaced to the condition they were prior to excavation. Affected grassed area shall be sodded.

Connection of the new services to the new main shall be accomplished by use of electrofused HDPE self-tapping saddles. All piping, fittings and accessories shall have a 100-psi minimum working pressure.

3.04 PIPE BURSTING OF POTABLE MAINS WITH PRE-CHLORINATED PIPE

A. <u>Pipe Pre-chlorination</u> Pipe shall be pre-chlorinated and cleared for use in accordance with requirements specified herein. Given the essence of time for using a cleared pipe and placing it into service, the bursting plan shall include a schedule for testing, clearing, and installation of the mains. As part of the pipe bursting plan, the Contractor shall include which pipes will be provided on reels and sticks. Lengths and diameters of pipes on reels and sticks shall be included.

Pre-chlorination is the quality assurance technique required when replacing an existing potable water system insitu by pipe bursting without a temporary bypass main. Pre-chlorination minimally includes pressure testing, chlorination, swabbing, and bacteriologically clearing a pipe for potable use prior to installation of new pipe.

AWWA standard C651-99.

The pre-chlorination method described below is consistent with the requirements of AWWA Standard C651.

- B. <u>Chlorination</u> Chlorination solutions used for disinfecting equipment and pipe shall contain one percent to five percent chlorine, as measured by weight. Acceptable solutions my be prepared from liquid chlorine (100% available chlorine by weight), sodium hypo chlorite conforming to ANSI/AWWA B300 (5% to 15% available chlorine by weight), or calcium hypo chlorite conforming to ANSI/AWWA B300, available in granular or five-gram tables (65% available chlorine by weight).
- C. <u>Disinfection of Equipment and Tools</u> All tools and equipment used for pre-chlorination and pipe bursting that may contact pipe, service lines, or fittings shall be disinfected with a hypochlorous solution containing one percent to five percent chlorine, as measured by weight.
- D. <u>Preparing the Pipe (Coil or Sticks)</u> An area to prepare the new pipe for pre-chlorination shall be of relatively impervious surface (asphalt, concrete, or stone) and free from visible contamination. When using coiled pipe, the coil shall be laid on its side to ensure expelling of all air within the coil.
- E. Swabbing, Pressure Testing and Chlorinating The pipe shall be assembled and tested in lengths not to exceed 1,200 lineal feet. A poly swab shall be inserted into the low end of the pipe. Instant-dissolve tablets, or equivalent, shall be inserted behind the poly swab. The quality of tablets shall be sufficient to develop a minimum available chlorine concentration of 25 mg/l. The pipe shall then be filled slowly with potable water to dissolve the chlorine tablets, propel the swab through the pipe and ensure all air is expelled from the pipe. The introduction of water into the pipe shall generate less than one foot per second velocity. Once the pipe swab is discharged from the high end of the pipe, a tapped watertight cap shall be placed on the high end of the pipe. Additional water shall be introduced into the pipe to ensure the pipe is completely full of water and all air is expelled. The pipe shall then be pressure tested as per the recommendations for testing HDPE pipe. The highly chlorinated solution shall be maintained in the pipe for at least 24 hours. After 24 hours, the pipe shall be drained, flushed and filled with potable water to expel the highly chlorinated solution.

At least one sample shall then be taken each day for two consecutive days from each end of the pipe. All samples shall be bacteriologically tested by a State certified laboratory. Consecutive samples shall be taken at least 24 hours apart. The maximum holding time of a sample prior to analysis shall be 30 hours.

- F. <u>Poly Swab Poly swabs</u> used for swabbing pipe shall be suitable for use in potable water systems and shall be as manufactured by Knapp Industries or equal.
- G. Manifest Once the required samples have been tested and found to be satisfactory, the pipe shall be stored hygienically with both ends sealed watertight. A manifest shall be affixed to the pipe stating the dates of swabbing, chlorinating, sampling and test results of the samples.
- H. <u>Timely Use of Pipe</u> The pipe shall be installed within 14 days of the first day of sampling. If it is not, then the pipe shall be re-sampled and tested for bacteriological purposes in accordance with the preceding procedures. On the day of intended use of the pipe, water shall be drained from the pipe. The pipe shall be connected to the bursting head and installed by pipe bursting.
- I. The Second Method: Pre-chlorination Procedure for Rehabilitation of Existing Water Lines All work involving the renewal of water lines using pipe insertion techniques shall be carried out as hygienically as practicable in accordance with applicable specifications, procedures, codes, regulations and laws of governing regulatory authorities, as applicable and the American Water Works Association with all reasonable steps being taken to avoid contamination of water supplies.

Where possible, the inside section of the replacement pipe shall be inspected for debris before any work commences and any visible matter removed.

The new length of main should be positioned and jointed on the surface, each end capped and charged with chlorinated water. A free chlorine residual of 25 mg/L should be maintained for a minimum contact time of 24 hours. Where coils are used, they should be laid on their side rather than in a vertical, making sure that air can escape, and charge slowly to ensure tablets (which must be the instant dissolve type) are evenly distributed. The ends of the pipe should be closed and sealed at all times and the disinfection/swabbing procedure repeated if a coil is cut and not used until the next day. Normally, the maximum period between emptying chlorinated water

from a coil and subsequent laying/commissioning shall not exceed 2 hours.

Access holes should be kept dry as possible, the excavation being taken 12" below the pipe invert to prevent ingress of contamination.

The existing main shall be cut and capped at the access holes and the services disconnected. All fittings including the internal surfaces of the existing main, should be sprayed or rinsed with dilute solution of freshly prepared chloros of 1-5%. This should be freshly prepared on site as dilute chloros solutions will deteriorate after 1 week.

Approximately 1 hour before being laid, the length of main to be installed shall be drained of super-chlorinated water and capped. The environment to which the chlorinated water is to be discharged shall be inspected. If there is any possibility that the chlorinated discharge will cause damage to the environment, than a neutralizing chemical shall be applied to the water to be wasted to neutralize thoroughly the residual chlorine. Where necessary, federal, state, provincial and local regulatory agencies should be contacted to determine special provisions for the disposal of heavily chlorinated water.

During the reconnection operation, all pipe work and fittings shall be rinsed or sprayed with chloros solution (1-5% strength). Once the main has been laid, it shall be chlorinated to 50 – 100 mg/L and stood for 3 hours or 300 mg/L and stood for 15 minutes before being flushed, swabbed, and commissioned. The discharge of large quantities of water from a main must be planned to avoid flooding or causing dangerous road conditions.

After thorough flushing, two consecutive acceptable bacteriological samples, taken at least 24 hours apart, shall be taken downstream by fully qualified rehabilitation staff that are involved in the valving operations. Where no pollution hazard has been present, the main can be returned to service prior to completion of bacteriological testing in order to minimize the time customers are without water. Where there is doubt, the affected section of main shall not be recommissioned until satisfactory bacteriological sample results have been obtained. If positive bacteriological samples are recorded, the water system authority shall be notified immediately.

Only fully trained and certified personnel shall be allowed to undertake disinfection and piece-up operations involving main laying, fittings installation and all reconnections.

All samples, when taken, must have a maximum holding time of 30 hours.

Wherever practical, work should progress in such a way that location of the commissioned water slug is known and not distributed widespread throughout the system until the bacteriological sample is confirmed satisfactory.

- J. <u>Service Connections</u> Existing service connections shall be located before initiating sewer main replacement operations. Replacement service lines shall be ³/₄", 1", 1-1/2", or 2" Endopure ENDOT polyethylene tubing conforming to specifications in AWWA C800 and AWWA C901. Existing services shall be reconnected to the new line after testing and replacement are completed. Surface materials to be removed for excavation purposes shall be replaced to the condition they were prior to excavation.
- K. <u>Post-Installation Flushing After installation of the pipe-by-pipe bursting, the pipe shall be flushed using potable water.</u> Following, the pipe shall be connected to the existing system and service may be reinstated
- L. <u>Post-Installation Sampling</u> After activation of the pipe, at least one sample at each end of the new pipe shall be taken and bacteriologically tested for post-installation assurance of sanitary conditions of the pipe. Should a problem be realized, the new pipe shall be deactivated, re-swabbed and chlorinated. The maximum holding time of a sample prior to analysis shall be 30 hours.
- M. Prior to the commencement of construction, the water provider and Contractor shall notify the local regulatory authority having jurisdiction over potable water systems of the planned construction and submit copies of all satisfactory bacteriological test results to the local regulatory authority.

PART FOUR - SPECIAL PROVISIONS

4.01 Emergency Repairs

A. In the event that the Contractor or his Subcontractor during the execution of the work breaks any known or field located pressure or gravity main causing the disruption of service and/or an eminent hazard, it shall be the responsibility of the Contractor/Subcontractor to immediately notify the appropriate utility and immediately undertake measure to repair the damaged utility.

THIS PAGE INTENTIONALLY LEFT BLANK

PART ONE - GENERAL

1.01 SCOPE

- A. This work shall consist of the construction of a sanitary and/or storm sewer in accordance with these specifications and in reasonably close conformity to the lines and grades indicated on the plans or as established by the Engineer.
- B. This work shall include excavating for pipe, fittings, thrust blocks and other appurtenances, clearing and grubbing and the removal of all materials necessary for placing the pipe, except removals listed separately; furnishing and placing granular or concrete bedding and granular backfill as required, constructing and subsequently removing all necessary cofferdams, cribs, and sheeting, pumping and dewatering, making all pipe joints as required, installing all necessary pipe, joining to existing and proposed appurtenances as required, performing leakage tests as specified and restoration of disturbed facilities and surfaces.
- C. Arrangements for and the performance of all tests shall be the Contractor's responsibility. Additional information is in Section 2235, Trench Excavation.
- D. Related work:
 - 1. Including but not limited to the General Conditions, Supplementary Conditions or General Requirements.

PART TWO - PRODUCTS

2.01 MATERIALS

- A. Pipe, fittings, specials, manholes, joint materials, thrust blocks, and other appurtenances shall be the size and kind specified in the proposal and shown on the plans.
- B. Concrete sanitary sewer main shall be coal tar coated upon its interior surface with two (2) applications of Bitumaster Super Service Block as manufactured by Tar Products Division of the Kop-Coat, Inc., Pittsburgh, PA, or approved equal.

PART THREE - EXECUTION

3.01 EXCAVATION

A. Sewer trenches must be excavated with vertical sides from the bottom of the trench to one (1) foot above the top of the sewer, from which point sides may slope to ground surface, except that in streets or roadway, trenches must be excavated with vertical sides to the top of the trench. Width of trench in the vertical section shall be excavated only as wide as necessary to provide free working space on each side of the sewer according to the size of the sewer and the character of the ground; but in every case there shall be sufficient space between the sewer and the sides of the trench to make it possible to thoroughly ram the backfilling around the sewer and to secure tight joints, but in no case less than nine (9) inches on either side of pipe. In no case, however, shall the width of the trench at the top of the sewer exceed the dimensions as shown on the Contract Drawings. In no case will it be permitted to excavate sewer trenches with sides sloping to the bottom.

3.02 LAYING PIPE

A. The Contractor shall furnish all of the proper tools and equipment required for the safe, proper handling and laying of all pipe, fittings, and specials that are to be installed in this work. All storage, handling, laying, and backfill methods shall be performed so as to avoid damaging either the interior or the exterior surfaces of all pipe fittings, specials, joint materials, or other appurtenances, and any such damage shall be remedied at the Contractor's expense, as approved or directed by the Engineer.

- B. Before any pipe is lowered into the trench, it shall be inspected for damage, and any unsatisfactory lengths shall be rejected. Cast metal pipe and fittings shall be inspected for cracks by ringing with a light hammer while suspended. The interior and exterior of each pipe length used shall be cleaned as necessary to remove all dirt or other foreign material before it is inspected. The interior of the pipe shall be kept clean until the work is accepted.
- C. No pipe shall be laid in water, mud or when trench conditions or weather is unsuitable for such work, except by permission of the Engineer.
- D. If mud, surface water, leaves and/or other debris have been permitted to enter the strung-out pipe, the inside shall be cleaned as directed by the Engineer and before the pipe is lowered into the trench.
- E. Pipe shall not be pushed off the bank nor shall it be permitted to fall into the trench. Each type of pipe, fitting, special or other appurtenances shall be handled in strict accordance with recommendations of its respective manufacturer.
- F. No rocks, stones, metal, concrete, bricks, pavement pieces, wood, soil lumps or other hard materials too big to pass through a six (6") inch screen shall be permitted within six (6") inches of the pipe after it is laid in the trench. Any pipe endangered by such debris shall be subject to removal and disposal at the Contractor's expense as and when directed by the Engineer.
- G. When pipe laying is not in progress, the open ends of installed pipe shall be closed by appropriate means to prevent the entrance of dirt and water.
- H. Pipe lengths shall not be deflected at the joint to any greater degree than recommended by the manufacturer of the particular joint being used. Where deflections in excess of such recommendations are necessary, the appropriate specifications for the particular type of pipe being installed shall govern the mode of accomplishing such excessive deflections. All pipe deflections shall be performed only with the Engineer's approval.

3.03 JOINTING PROCEDURES

A. The particular method of making up pipe joints shall be governed by the type of pipe material and type of joint in accordance with the Drawings and/or specifications.

3.04 ANCHORAGE

- A. All force mains, and sewers where shown on the Drawings shall be provided with a reaction backing or shall be restrained by attaching suitable metal rods, clamps, anchored fittings or harnessed joints, as shown on the plans or as specified so as to prevent movement.
- B. Reaction backing shall be of concrete, with steel reinforcement as required, unless otherwise shown on the Drawings. Backing shall be placed between solid ground and the fitting or other part of the pipeline to be anchored; the area of bearing on the pipe and on the ground in each instance shall be that as indicated on the plans. The backing shall be so placed, unless otherwise directed, that the pipe and fitting joints will be accessible for repair.
- C. Steel tie rods or clamps of adequate strength to prevent movement may be used instead of concrete backing. Steel rods or clamps shall be painted with three (3) coats of an approved bituminous paint or coal tar enamel.

3.05 BACKFILLING

- A. Backfilling shall be accomplished in a two-step procedure as follows: 1) Partial backfill before leakage tests and 2) Completion of backfill after tests. Departure from this procedure due to traffic or other conditions shall be approved by the Engineer.
- B. All backfill in trenches under street pavements shall be thoroughly compacted as specified, using approved mechanical tampers or jetting equipment before replacing any pavements, either permanent or temporary. Backfill may be sprinkled, if necessary, at the time of backfilling to maintain the optimum moisture content at the

time of compaction.

3.06 TESTING OF BACKFILL COMPACTION

- A. Testing of the quality of the backfill compaction shall include either of the herein specified methods depending upon which backfill method was used by the Contractor. The following specified field tests shall be completed by an independent laboratory and testing firm approved by the Engineer.
 - 1. If the backfill was compacted using mechanical tamping equipment, the following compaction testing method will be used. A nuclear densometer shall be on site for the compaction testing of the eight (8) inch loose lift layers as they are compacted. The time of testing and location shall be as selected by the Engineer.
 - 2. Or, a "dutch cone" soil compaction testing procedure with a minimum of one (1) test hole per three-hundred (300) feet of trench backfilled. The location of the test hole shall be selected by the Engineer.
 - 3. Pavement replacement shall not occur until one of the above tests have been completed and the results have been certified by the testing firm and received and reviewed by the Engineer.

3.07 LINE AND GRADE

- A. The Contractor will be required to set up and use batter boards located at every established grade and line point. A line shall be set on these batter boards at an elevation such that it is parallel to the invert grade line and on the proper centerline of the pipe. Not less than three (3) batter boards shall be set before any pipe is placed. A grade stick provided with a bracket on the bottom shall be used to locate the pipe at the proper elevation and a plumb bob shall be used to locate it on line.
- B. In lieu of the above method the Contractor may, if he has suitable equipment and a capable operator, use a laser beam for establishing line and grade. The method used shall be as recommended by the manufacturer of the laser equipment and must be satisfactory to the Engineer. The laser beam shall be of no greater power than 2.5 milliwatts (0.0025 watts). A continual visual check shall be provided by the laser equipment. The Engineer will provide reference points for line and grade in sufficient numbers to make possible the efficient use of the laser beam equipment.
- C. No sewer pipe shall be laid until a sufficient length of trench has been properly prepared to permit laying at least twelve (12) feet of pipe at one time. No pipes shall be laid except in the presence of the Engineer and no pipes shall be covered or backfilled until they have been examined and directions given to cover the same.

3.08 SERVICE CONNECTIONS

- A. In general, and as called for on the Drawings, as required or as ordered, provision shall be made in the sewers for service connections by inserting a tilted-up "Tee" branch for each service connection with a branch of size called for by the Contract Drawings but never less than six (6) inches, in the sewer at the location shown, where required or ordered. The Contractor shall construct a riser, where so required, as per detail, in such a manner that the top of the riser shall be not less than seven (7) feet below grade or at such elevation as to properly receive the required service connection with full regard to elevation of service sewer and slope from building or structure to the sewer which shall be not less than one percent (1%). Risers are to be encased in brick or concrete as shown on the Contract Drawings.
- B. Reconnecting of existing service shall each consist of the furnishing and installing of the Tee-branch and all curbed and straight pipe as required, the removal of such existing service laterals as is necessary, and the furnishing and placing of all materials to securely plug the discontinued service to the old sewer and make proper connection to the new sewer. All excavation required to complete the reconnections shall be included.
- C. The Owner may increase the number of connections or delete some connections as the sewer is being built, or increase the size of connections when it deems such advisable. Concrete for encasement of risers and of supporting pipe shall be placed in a manner to preserve alignment and avoid disturbance of joints.

3.09 PROTECTION OF SEWER

A. After the sewer of drain is completed and trench backfilled, the Contractor shall maintain barricades and keep traffic off freshly backfilled trenches until the backfill has consolidated, but in no event shall traffic be permitted on backfill in less than seventy-two (72) hours after the trench has been properly backfilled and compacted.

3.10 SANITARY AND STORM SEWER TESTING

- A. Prior to final payment for and acceptance of the sanitary sewer installation, visual inspection of all sanitary sewers shall be as specified.
- B. After the completion of any sanitary sewer or any portion thereof, a leakage test shall be made by the Contractor under the supervision of the Engineer. Testing is to be conducted over the entire length of the sewer pipe installation.
- C. All pipes which do not meet the testing requirements must be repaired or replaced and then retested, all at the Contractor's expense, until it meets the requirements.

3.11 INFILTRATION AND EXFILTRATION TESTS FOR SEWER PIPE

A. Preparation

- 1. Before sections of sewers may be tested for infiltration or exfiltration, all house leads from it must be constructed to limits called for and plugged or capped and all trenches backfilled and compacted.
- 2. Sewers to be tested shall be clean and free from construction debris. Sand, dirt, concrete, or other materials shall be completely removed in a manner that will not damage the sewer pipe.
- 3. Pipe joints shall be watertight. The Contractor shall repair manholes and pipe joints as required to stop all visible leaks. Seepage permitted through walls or patched joints shall be at the discretion of the Engineer, but in no instance will the specified allowable infiltration be exceeded.
- 4. Where sewers are above the ground water table, the Contractor may flood the trench or air test the sewer to find and repair leaks prior to exfiltration tests.
- 5. The materials and methods for repairing leaks shall be submitted to the Engineer for approval before beginning work.

B. Inspection

- 1. After a sewer has been cleaned and all repairs made as specified, the sewer shall be inspected and approved by the Engineer before conducting infiltration or exfiltration tests.
- 2. Sewers thirty-six (36) inch diameter and larger shall be inspected from the inside. Inspection of sewers smaller than thirty-six (36) inch diameter from the inside shall be at the discretion of the Engineer.
- 3. Smaller sewers shall be inspected using closed circuit television.
- 4. Where called for on the Drawings or specified, smaller sewers may be inspected by lamping between manholes in lieu of closed circuit television.
- 5. The Contractor shall furnish all lights, carts, television, and other equipment and labor required to assist the Engineer in the inspection.

C. Test sections

1. The maximum length of a sewer test section shall be 900 linear feet. Every manhole shall be included in one (minimum) test section.

2. The Contractor shall furnish and install bulkheads, sewer plugs, weirs, water level tubes, lighting, and other equipment required to conduct the tests in locations and as directed by the Engineer.

3. Infiltration

- a. Where the ground water level is above the top of the pipe, the sewer shall be tested for infiltration.
- b. The Contractor shall plug or bulkhead the sewer to isolate the test section and install a weir in the pipe at the outlet manhole. The weir shall be direct reading, of an approved design, calibrated to read gallons per day.
- c. Where the ground water level is below the top of the sewer pipe, and if the trench can be flooded and the level maintained above the pipe for the test period, the Contractor may test the pipe for infiltration.

4. Exfiltration

- a. Where the ground water level is below the top of the pipe, the sewer shall be tested for exfiltration.
- b. The Contractor shall bulkhead or plug each end of the designated test section and fill with water to the elevation directed by the Project Engineer. The test shall be performed with a minimum positive head of 2 feet. Exfiltration will be computed from the loss of water as measured in the manholes.

5. Allowable leakage

- a. The test in each section shall be continued for at least twenty-four (24) hours and, if its measured leakage during that period exceeds 100 gallons per inch of diameter per mile of pipe, the Contractor shall locate the points of leakage and make necessary repairs, continuing the work until leakage is reduced to the permissible maximum as specified.
- b. The amount of infiltration allowed for storm sewers shall be limited to reasonable seepage, except that, if specified, the total in any section shall not exceed the amounts allowed for sanitary sewers as herein specified.
- 6. Air tests: In lieu of testing exfiltration by water means, pipe twenty-four (24) inches in diameter or smaller may be tested by means of low pressure air, but only after a request has been submitted to the Engineer for review and the Contractor receives written approval from the Engineer to air test.

3.12 AIR TESTING (ASTM F-1417)

- A. Air testing will be conducted as the project is being installed. At no time will more than 900 feet of pipe be installed before air testing is performed.
- B. After backfilling a manhole-to-manhole reach of sanitary sewer line, the contractor shall, at his expense, conduct the Line Acceptance Test. The test shall be performed according to the stated procedures and under the supervision of the Owner and/or the Engineer.
- C. Equipment used shall meet the following minimum requirements and be approved by the Engineer:
 - 1. Pneumatic plugs shall have a sealing length equal to or greater than the diameter of the pipe to be inspected.
 - 2. Pneumatic plugs shall resist internal test pressures without requiring external bracing or blocking.
 - 3. All air used shall pass through a single control panel.
 - 4. Three (3) individual hoses shall be used for the following connections:
 - a. From control panel to pneumatic plugs for inflation.

- b. From control panel to sealed line for introducing the low-pressure air.
- c. From sealed line to control panel for continually monitoring the air pressure rise in the sealed line.
- D. Testing procedures will be as follows: All pneumatic plugs shall be seal tested before being used in the actual test installation. One length of pipe shall be laid on the ground and sealed at both ends with the pneumatic plugs to be checked. The sealed pipe shall be pressurized to 5 psig. The plugs must hold against this pressure without having to be braced.
- E. After a manhole-to-manhole reach of pipe has been backfilled and cleaned, and the pneumatic plugs are checked by the above procedure, the plugs shall be placed in the line at each manhole. Low-pressure air shall be slowly introduced into this sealed line until the internal air pressure reaches approximately 4 psig.
- F. At least two minutes shall be allowed for the air pressure to stabilize. When the pressure has stabilized and is at or above 3.5 psig, the air hose from the control panel to the air supply shall be disconnected. The portion of the line being tested shall be termed "acceptable" if the time required in minutes for the pressure to decrease from 3.5 to 2.5 psig (greater than the average back pressure of any ground water that may be over the pipe) shall not be less than the time shown for the given diameters in the following table:

TABLE 1 Minimum Specified Time Required for a 1.0 psig Pressure Drop for Size and Length of Pipe Indicated for Q= 0.0015

NOTE 1—See Practice UNI-B-6-90.

NOTE 2—Consult with pipe and appurtenance manufacturer for maximum test pressure for pipe size greater than 30 in. in diameter.

Pipe	Minimum	Length for	Time for	Specification Time for Length (L) Shown, min:s							
Diameter, in.	ameter, I lime, Minimum	Longer Length, s	100 ft	150 ft	200 ft	250 ft	300 ft	350 ft	400 ft	450 ft	
4	3:46	597	0.380 L	3:46	3:46	3:46	3:46	3:46	3:46	3:46	3:46
6	5:40	398	0.854 L	5:40	5:40	5:40	5:40	5:40	5:40	5:42	6:24
8	7:34	298	1.520 L	7:34	7:34	7:34	7:34	7:36	8:52	10:08	11:24
10	9:26	239	2.374 L	9:26	9:26	9:26	9:53	11:52	13:51	15:49	17:48
12	11:20	199	3.418 L	11:20	11:20	11:24	14:15	17:05	19:56	22:47	25:38
15	14:10	159	5.342 L	14:10	14:10	17:48	22:15	26:42	31:09	35:36	40:04
18	17:00	133	7.692 L	17:00	19:13	25:38	32:03	38:27	44:52	51:16	57:41
21	19:50	114	10.470 L	19:50	26:10	34:54	43:37	52:21	61:00	69:48	78:31
24	22:40	99	13.674 L	22:47	34:11	45:34	56:58	68:22	79:46	91:10	102:33
27	25:30	88	17.306 L	28:51	43:16	57:41	72:07	86:32	100:57	115:22	129:48
30	28:20	80	21.366 L	35:37	53:25	71:13	89:02	106:50	124:38	142:26	160:15
33	31:10	72	25.852 L	43:05	64:38	86:10	107:43	129:16	150:43	172:21	193:53
36	34:00	66	30.768 L	51:17	76:55	102:34	128:12	153:50	179:29	205:07	230:46

- G. In areas where ground water is known to exist, the Contractor shall install a 1/2-inch diameter capped pipe nipple, approximately ten (10) inches long, through the manhole wall on top of one of the sanitary sewer lines entering the manhole. This shall be done at the time the sanitary sewer line is installed. Immediately prior to the performance of the Line Acceptability Test, the ground water shall be determined by removing the pipe cap, blowing air through the pipe nipple into the ground so as to clear it, and then connecting a clear plastic tube to the nipple. The plastic tube shall be vertical and a measurement of the height, in feet of water over the invert of the pipe shall be taken after the water has stopped rising in this plastic tube. Air test pressure is to be increased by 0.433 psi for each foot the ground water is above the invert of the sewer line being tested. The allowable drop of one (1) pound and the timing of the test remain the same.
- H. If a Line Acceptability Test is being conducted on more than one (1) manhole reach of pipe, the entire section being tested shall meet the Line Acceptability requirements as if only one (1) of the manholes reach in the section were being tested.

3.13 MAINTENANCE OF EXISTING DITCHES

A. The Contractor shall use the utmost care in maintaining ditches and other waterways, and, if either bottoms or banks of such ditches are disturbed, they shall be promptly restored and maintained for the life of the guaranty period. Similar care shall be used in preventing damage to existing paving by caving of trench walls and undermining such paving. If paving is damaged, the Contractor shall repair same at his own expense.

3.14 CLEARING SITE AND RESTORING DAMAGED SURFACES

- A. Upon completion of the backfill work, the Contractor shall immediately remove and dispose of all surplus materials including dirt and rubbish.
- B. Unless otherwise called for on the plans, the Contractor shall replace all pavement, sidewalks, sod, or other surfaces disturbed to a condition equal to that existing before the work was started, furnishing all materials, labor, equipment, etc., at no additional cost to the Owner.
- C. All restoration of lawns shall be performed in accordance with these specifications as a part of performing the work as specified herein.
- D. All restoration of driveways, sidewalks, roadways and shoulders (berms) shall be in accordance with these specifications as a part of performing the work as specified herein.
- E. Upon completion of the foregoing work, all tools and other property belonging to the contractor shall be removed, and the site shall be left in good condition.

PART FOUR - SPECIAL PROVISIONS

4.01 N/A

END OF SECTION

THIS PAGE INTENTIONALLY LEFT BLANK

PART ONE - GENERAL

1.01 SCOPE

- A. Under this Item, the Contractor shall furnish and construct precast concrete manhole sections and precast special units used as wet wells, valve vaults, meter vaults, and similar structures at locations shown on the Drawings and/or scheduled.
- B. This Section includes furnishing and installing precast manholes and special precast units, related concrete, brick, reinforcing steel, integral bases, flat slab tops, adjusting rings, flexible connections, wall penetrations, appurtenances that become an integral part of the structural unit, plugging lifting holes, pointing joints, making watertight connections to new and existing pipe, and other work incidental to the construction of the precast structures shown.

1.02 DEFINITIONS

A. The type of precast sections and special precast units shall be as shown on the Drawings or in the Standard Details.

1.03 SUBMITTALS FOR ENGINEER'S APPROVAL

- A. Manufacturer's Shop Drawings and Certificates:
 - 1. Precast Concrete Manhole Sections and Special Precast units
 - 2. Flexible Joints or other wall penetrations as applicable.
- B. Supplier's Certificates: Reinforced Concrete Pipe Manhole Sections.

PART TWO - PRODUCTS

2.01 PRECAST CONCRETE MANHOLES & SPECIAL UNITS

- A. Precast concrete manhole sections, flat top slabs, and adjusting rings shall conform to ASTM C478.
- B. Joints shall be O-ring type conforming to ASTM Specification C443.
- C. The standard length of riser sections shall be 48 in. Lengths of 32 in. or 16 in. shall be used to meet required dimensions and as specified.
- D. Openings for connecting pipes in riser sections and for access in flat slabs shall be preformed or cored by the manufacturer. Cutout openings shall be made immediately after the pipe is removed from the casting form. All cored openings for gravity sewer pipe connections shall have flexible joints.
- E. Precast integral base sections shall be of monolithic construction. The bottom of the section shall be 6 in. thick minimum and contain 0.32 sq. in. minimum of steel reinforcing each way in top of the slab.
- F. Manhole steps shall be factory installed to provide a continuous 16 in C/C rung spacing ladder. Steps shall be placed in the section forms and cast into the wall or placed immediately after the pipe is removed from casting and carefully mortared watertight with non-shrink grout. If the outer surface of the pipe wall is pierced the patch shall be completely covered with a bituminous sealer.

2.02 MANHOLE STEPS:

A. Manhole steps shall be of polypropylene plastic, reinforced with a 3/8 in. Grade 60 steel reinforcing rod. Steps of similar cross section and dimensions to that shown on the Drawings or specified may be submitted for approval.

- B. Manhole steps for new structures shall be M.A. Industries Model PS-1, or equal. Manhole steps for existing structures shall be M.A. Industries Model PS1-PF or equal.
- C. Cast iron or aluminum manhole steps will not be permitted.

2.03 MANHOLE FRAMES AND COVERS:

- A. Manhole frames and covers shall be as shown on the Drawings or in the Standard Details or as indicated in the Special Provisions.
- B. Where pressure tight manhole covers are called for, lid seals shall be a continuous round rubber gasket supplied by the manufacturer.

2.04 MORTAR:

- A. Mortar used for the structures herein specified shall conform to Specifications for Mortar for unit Masonry, ASTM Designation C 270 type S, containing no masonry cement. The mortar shall be composed of one part Portland cement to two parts sand by volume.
- B. Non-shrinking mortar shall be Sauereisen F-100 Grout as manufactured by Sauereisen Cement Co., Pittsburgh, Pennsylvania; Five-Star Grout as manufactured by U.S. Grout Corp., Old Greenwich, Connecticut; or equal.

2.05 REINFORCING STEEL:

A. Reinforcing steel used in precast sections and special units shall meet the requirements of Section 03200 Concrete Reinforcement.

2.06 JOINTS:

A. Joints for precast pipe openings shall be "Reseal" type as manufactured by Price Brothers Company, "Lock-Joint Flexible Manhole Sleeves" as manufactured by National Pollution Control Systems, Inc., or equal.

2.07 BRICK:

A. Brick used for catch basin and manhole construction shall conform to Specifications for Sewer and Manhole Brick (made from clay or shale), ASTM Designation C 32, and shall be Grade "MS" unless otherwise specified.

PART THREE - EXECUTION

3.01 LOCATION AND CONSTRUCTION

- A. Location and type of precast manholes or special units installed shall be as shown on the Drawings or directed.
- B. Construction shall be in conformance with details shown on the Drawings and as specified.

3.02 EXCAVATION

A. Excavation for precast manhole and special precast unit construction shall be prepared as directed in applicable paragraphs of Section 02220 Excavation, Backfill, and Compaction.

3.03 INSTALLATION OF INTEGRAL BASE SECTIONS

- A. Class B concrete as specified in Section 03120, shall be poured so as to provide a minimum 4-in. thick pad under the entire area of the precast structure base. Place the manhole or special unit on the pad before the concrete is completely set so that final leveling adjustment can be made.
- B. 6" Granular backfill bedding can be used in lieu of Class B concrete at the direction of the Engineer.

3.04 INSTALLATION OF BOTTOM RISER SECTIONS

- A. Unless otherwise called for on the Drawings or directed, bottom riser sections shall be placed with cast-in-place concrete bases.
- B. The base shall be of Class A concrete 9 in. thick minimum placed on undisturbed earth.
- C. The cut-out riser section shall be blocked in place above the pipe and the concrete base poured in place. Concrete shall be extended above the lower rim of the riser wall as required to provide a watertight seal around the entire circumferences of the riser section. The sewer pipe shall be bedded in concrete monolithic with the base to the first joint each way from the manholes.
- D. On straight gravity sewer runs, the Contractor may carry the sewer pipe through the manhole and break out the top half after the fill concrete has set. In all cases, sewer pipe shall extend through the manhole wall to the inside face.

3.05 PRECAST CONCRETE RISER SECTIONS

- A. The shortest length of riser section to be incorporated into the manhole shall be installed immediately below the flat slab top.
- B. Pipe section joints shall be pointed and lifting holes filled with non-shrinking mortar.

3.06 INSTALLATION OF MANHOLE FRAMES

- A. Manhole frames and covers shall be installed to grades shown on the Drawings or as directed.
- B. Adjustment of manhole castings shall be made using specified brick or precasting adjusting rings and Portland cement mortar joints. The entire outer surface of adjusting rings and manhole castings shall be plastered with 1 in. minimum Portland cement mortar unless otherwise detailed on the Drawings or directed.
- C. Each pressure tight manhole casting shall be anchored in place using four 5/8-in. stainless steel bolts with nuts as detailed on the Drawings or as directed.
- D. The maximum depth of adjustment below any manhole casting shall be 16 in.

3.07 MANHOLE STEPS

- A. Manhole steps shall be installed square, level, and plumb where shown on the Drawings in accordance with manufacturer's instructions.
- 3.08 SPECIAL PROVISIONS
 - A. Manhole frames and covers shall be Owner's standard.

PART FOUR - SPECIAL PROVISIONS

- 4.01 ENTRY DOORS
 - A. AS Shown on Plans

END OF SECTION

THIS PAGE INTENTIONALLY LEFT BLANK

DIVISION 11 WATER & WASTEWATER EQUIPMENT



PART ONE - GENERAL

1.01 DESCRIPTION

A. Work Included:

- 1. Provide and install valves and appurtenances complete as shown on the Drawings, specified, or required for a complete and proper installation.
- 2. Each value unit shall be furnished complete with valve; and where required, floor stand, gears, motor operator, hand wheel, chain operator, crank, lever, extension stem, guide bearing and support, brackets, gaskets, bolts, nuts, washers, and any other appurtenances necessary for the completion of this work. See Part Four for Valve Schedule and minimum specific requirements.
- 3. This section shall apply to and supplement all valves and appurtenances described in other Sections of these Specifications or on the Drawings.

B. Summary of **PART TWO - PRODUCTS**

Subsection 2.01: General

Subsection 2.02: Butterfly Valves – Air Service Subsection 2.03: Check Valves – Air Service

Subsection 2.04: Gate Valves – Subsection 2.05: Plug Valves –

Subsection 2.06: Pressure Relief Valves – Air

Subsection 2.07: Mud Valves

Subsection 2.08: Telescoping Valves

Subsection 2.09: Pinch Valves

Subsection 2.10: Check Valves – Swing Type
Subsection 2.11: Check Valves – Rubber Flapper
Subsection 2.12: Check Valves – Rubber "Duckbill"

Subsection 2.13: Hopper Gates Subsection 2.14: Diverter Gates Subsection 2.15: Valve Boxes

Subsection 2.16: Floor Boxes and Stands

Subsection 2.17: Extension Stems and Stem Guide

Subsection 2.18: Chain Wheels Subsection 2.19: Tee Wrenches Subsection 2.20: Operators

Subsection 2.21: Painting and Fixtures

C. Related Work:

 Documents affecting work of this Section include, but are not necessary limited to General Conditions, Supplementary Conditions, and sections in Division 1 of these Specifications; Section 02700: Underground Piping Installation; Section 15250: Piping Insulation; Section 11900: Process Piping System; Section 11910: Exposed Piping Installation; Section 09900 Painting; Section 01730 Operation and Maintenance Manual; Section 01350 Product Requirements and Handling; Section 01300 Submittals; Section 01300 Progress Schedule.

1.02 QUALITY ASSURANCE

A. Qualifications of Manufacturers: Products used in the work of this Section shall be produced by manufacturers regularly engaged in the manufacture of similar items and with a history of satisfactory production acceptable to the Engineer.

B. Qualifications of Installers: Use adequate number of skilled workmen who are thoroughly trained and experienced in the necessary crafts and who are completely familiar with the specified requirements and methods needed for proper installation of the work in this Section.

1.03 SUBMITTALS AND SUBSTITUTIONS

- A. Comply with pertinent provisions of Section 01300 Construction Schedule.
- B. The following product data shall be submitted in accordance with the approved Construction Schedule required in Section 01300 of these Specifications:
 - 1. Shop Drawings in sufficient detail to show manufacturer, model, type, accessories, ratings or class, application or use, materials of construction, sizes, appurtenances, fabrication, installation, anchorage, and interface of the work of this Section with the work of adjacent trades.
 - 2. Manufacturer's recommended installation procedures which, when approved by the Engineer, will become the basis for accepting or rejecting actual installation procedures used on the work.
 - 3. Required test data.
- C. Upon completion of this portion of the Work, and as a condition of its acceptance, deliver to the Engineer three (3) copies of an operation and maintenance manual compiled in accordance with the provisions of Section 01730 of these Specifications.

1.04 PRODUCT HANDLING

A. Comply with provisions of Section 01350.

1.05 VERIFICATION OF CONTRACT DOCUMENTS

- A. The Contract Drawings indicate the required sizes and the general arrangement for all piping and equipment. Location shall be verified in the field by the Contractor. In the event it should become necessary in some cases to change the location of any of the work, the contractor shall consult with the Engineer before making any changes. Any such changes approved by the Engineer shall be made without added cost to the Owner. Under no circumstances shall the sizes indicated on the Contract Drawings be changed without first obtaining the written approval of the Engineer.
- B. The Contractor shall determine and be responsible for the proper location and installation of all required valve supports, frames, attachments, mountings, inserts, hangers, chases, sleeves, and other work required for the proper installation of valves, well in advance of the construction progress so as not to delay the work.
- C. The attention of the Contractor is directed to the possibility that this Project may include work of several trades. The final location of inserts, hangers, or other required appurtenances shall be coordinated with the work of the other trades to prevent omissions and interferences.
- D. The Contractor is especially cautioned to install no work that connects to equipment until all related shop drawings of such equipment have been approved by the Engineer. Any such work so installed by the Contractor prior to the approval of shop drawings will be at the Contractor's risk.

PART TWO - PRODUCTS

2.01 GENERAL

- A. All valves and appurtenances shall be of a well-known, experienced manufacturer approved by the Engineer and shall have the name, monogram, or initials of the manufacturer cast thereon. All valves shall be designed, equipped, and suitable for the type of operation shown by the Drawings, specified, or as directed by the Engineer.
- B. Unless otherwise specified in Part Four, valves with screw stems shall open by turning counter-clockwise, the direction being indicated by an arrow cast where easily visible to the operator.

- C. Valves shall be provided with hubs, spigots, flanges, mechanical grooves, screw ends, or other connections compatible with the pipe in which they are installed or scheduled.
- D. Unless otherwise specified, a stuffing box packed with O-ring or other approved seal shall be used to seal the stem of the valve. The seal system used shall be replaceable without removing the bonnet or rotating element. Gaskets shall be of rubber or other approved composition.
- E. All buried bolts-nuts-washers unless otherwise shown or specified shall be low alloy steel that are cathodic to the valve body and have 45,000 psi minimum yield strength. All bolts-nuts-washers installed within a structure, unless otherwise shown or specified shall be low carbon steel conforming to the mechanical and chemical requirements of ASTM A-307, Grade B.
- F. All valves shall be tested at the point of manufacture, and be watertight under operating conditions. After the valves are set in place and are ready to operate, the Contractor shall test them under working pressure and conditions herein specified and any valve found to leak shall be made watertight or replaced by the Contractor.
- G. The Contractor shall be responsible for all patents and claims pertaining to the materials, equipment and appurtenances incorporated in the performance of work under this specification and shall indemnify the Owner from all claims pertaining thereto in accordance with the General Conditions.
- H. The Contractor shall coordinate the performance of this Section with the other items involved with this Contract and/or connecting Contracts.
- All products referenced by manufacturer's or supplier's names or models are subject to "or equal" substitution procedures outlined in Section 01350 Submittals and Substitutions.

2.02 BUTTERFLY VALVES - AIR SERVICE

- A. Valves shall be specifically suited for air service.
- B. Butterfly valves shall meet the latest revision of AWWA C-504, Class 25 service, unless otherwise noted for another Class. Valves shall be either of a fully lugged wafer type or a flanged type design as indicated on the Contract Drawings, and have an ASTM A-126, Class B cast iron body; valve discs shall be ASTM A-126 Class B cast iron, ASTM A-48 Class 40 cast iron, or ASTM A-536 ductile iron. Seating edge of disc shall be 316 stainless steel. Valve shafts shall be stainless steel conforming to ASTM A-276. Valve bearings shall be self-lubricating, corrosion resistant sleeve type. Shaft seals shall be O-ring or standard self-adjusting split V packing and be replaceable without removing the valve shaft; Valves shall have an elastomeric seat in the body. An elastomeric seat on the disc edge is not acceptable. Seats shall be of EPDM, and be field replaceable without special tools. Elastomer thickness, not inclusive of backing rings or stiffeners, shall be a minimum of 3/8 inch for valves 6 inches and smaller, and 1/2 inch for valves 8 inches and larger. All external surfaces shall be covered with a minimum 6-mil polyamide cured epoxy coating applied over an abrasive blasted near white metal surface.
- C. Discharge butterfly valve shall have locking lever operators unless otherwise noted in PART FOUR.
- D. The valves shall be the product of Keystone, Dresser, Dezurik/BIF, or equal.

2.03 CHECK VALVES - AIR SERVICE

- A. The body, of wafer type construction, shall be designed for 25-psi air pressure.
- B. Valves shall have an EPDM sealing member suitable for continuous duty operation at 250°F.
- C. Check valves shall have cast iron bodies, ASTM A126, Class B and aluminum bronze plates. The valve shall be drilled to match standard ANSI-125 flanges.
- D. Check valves shall be Mission "Duo-Check II", Techno Check Valve, or equal.

2.04 GATE VALVES

- A. The valves, described in this section shall be resilient seated gate valves manufactured to meet or exceed AWWA C509. Valves shall be of compression type seal design, providing bubble tight shut-off with bidirectional seating ability for pressures up to 200 psi.
- B. The valve shall have a smooth, unobstructed waterway free from any sedimentation pockets. Valve shall provide a 100% port of nominal pipe size when full open. Tapping valve port shall be sized to permit a full pipe port tap.
- C. Body style shall be mechanical joint type for buried service, flange joint type for exposed service and when required, to include special end connections for tapping requirements of otherwise if indicated on the contract drawings.
- D. Stuffing boxes shall be O-ring seal type with two (2) rings located in stem above thrust collar.
- E. Thrust bearings shall be of the low friction torque reduction type, located both above and below the stem collar.
- F. Valves shall be as manufactured by American-Darling, Clow, M & H, U.S. Pipe or an approved equal.

2.05 PLUG VALVES

- A. Unless otherwise shown on the Drawings called for in PART FOUR, plug valves shall be the non-lubricated, eccentric type providing water tight shutoff to the full valve rating of 175 psig differential for valves 12-in. and smaller, and 150 psig differential for valves 14-in. and larger, with flow in either direction.
- B. Port area of valves 20-in. and smaller shall be not less than 80% of the nominal pipe area. Valves 24-in. and larger shall have port area of not less than 70% of the nominal pipe area.
- C. The valve body, bonnet, and rotating element shall be ASTM A126 Class B semi-steel. The bonnet shall be held in position with bolts and designed with either a recessed tongue and groove or two dowel pins connecting the valve body to insure proper alignment of the body and bonnet bushings.
- D. Valve bearing system shall be corrosion-resistant bushings of the permanently lubricated type provided in the body and the bonnet to support the rotating element trunions. The bearings shall be stainless steel suitable for sewage service. Tape, sprayed, or roll-on bushings or sleeves are not acceptable.
- E. The valve body seat contacting the rotating element shall be either a welded-in overlay of not less than 90% nickel, or a corrosion resistant non-metallic fusion bonded Nylon 11, in compliance with AWWA C507, AWWA C550, and AWWA C509, latest revisions. The seating surface of the rotating element shall be Buna-N rubber (nitrile rubber), or other material recommended by the manufacturer for the liquid handled.
- F. Valves and actuators shall have seals on all shafts and gaskets on covers to prevent leakage of liquid out of, or the entry of dirt or liquid into the valve. Valves shall be designed so they can be repacked under service pressure without removing the bonnet.
- G. Packing shall be one of the following:
 - 1. Multiple split V-ring compression type with a definite packing gland, or
 - Permanent non-adjustable triple lobe Buna-N (Buna-V for buried and submerged installations) O-ring shaft seal with integral cartridges through 24 inch sizes conforming to AWWA C504 and AWWA C507, latest revision.
- H. To prevent entry of dirt or liquid for buried or submerged service, all such valves shall include totally enclosed gear operator and mounting bracket. All necessary valve assembly nuts and bolts shall be 316 stainless steel.
- I. All valves 6 inches and larger, and all buried or submerged valves shall include an enclosed gear operator.

J. Valves shall be DeZurik series 100, or approved equal.

2.06 PRESSURE RELIEF VALVES - AIR

- A. Weighted pressure relief valves shall be provided and installed where shown on the Drawings or specified in other Sections.
- B. The weight loaded pressure relief valves shall be cast iron body with cast iron weights. The cast iron weights shall be easily added or subtracted so that an adjustment can be made to accommodate the required pressure capabilities.
- C. The weighted pressure relief valves shall be as manufactured by Fuller Company, Roots Type PW, or equal.

2.07 MUD VALVES

A. Mud Valves

- 1. Unless otherwise noted, mud valves shall be of the rising stem type. Mud valves shall have 125 lb standard drilling, bronze mounting with machined disc and disc seat for accurate fit and tight shutoff.
- 2. The valve body shall be cast iron.
- 3. The stem, stem nut, disc ring, and seat ring shall be bronze.
- 4. Extension stems, operating nut, and hand wheel shall be provided as listed in the Valve Schedule in PART FOUR or shown on the Drawings.

2.08 TELESCOPING VALVES

- A. Valves shall be capable of giving an infinitely variable discharge rate.
- B. Unless otherwise noted, telescoping valves shall be of the non-rising stem type.
- C. General contractor shall provide normal bolted, cast iron flange at elevation shown on the drawing and shall be responsible to provide sufficient straight pipe below the valve to allow for full travel of the tube inside.
- D. Each valve shall consist of an offset, cast iron, floor stand, with cut tooth pinion, and suitable guides for the operating rack. The pinion will be mounted in the head of the stand, on a shaft, and provided with a ductile iron pawl to lock the unit in any desired position, with palm pressure release. Pinion shaft is operated by a 12-inch diameter cast aluminum spoke hand wheel with rotating crank handle.
- E. The decant tube is to be of PVC pipe, smooth, stiff, concentric, connected on upper end with steel bail, threaded adjustable rod, to steel bar rack assembly.
- F. Special flange and gasket shall be provided by the equipment manufacturer for lower location with watertight ring to bolt to pipe flange by Contractor. Clearance in this seal will be only sufficient to allow tube to slip without excessive pressure. Foundation bolts for operating stand will be galvanized steel furnished with the equipment.
- G. Telescoping valves shall be of the size shown on the Drawings or listed in the Valve Schedule in PART FOUR.

2.09 PINCH VALVES

A. <u>VALVE CONSTRUCTION</u>: Pinch valves shall consist of the valve body, elastomer sleeve, pinch bars, pull bars, actuator shaft, actuator base plate, actuator and assembly hardware. The valves shall be opened and closed with two mechanical pinch bars that constrict the sleeve between the bars for center-line closure. The pinch bars shall be enclosed inside the valve body. The top pinch bar shall be raised and lowered by a center actuator shaft with a polished, non-threaded surface. The lower pinch bar shall be raised and lowered with two pull bars anchored to the actuator base plate and extending through the valve body. Valves shall provide 100 percent of the port area of the joining pipe at the valve ends and, unless otherwise specified, through the entire length of the valve. Valves shall be capable of closing bubble tight against the maximum working pressure

specified.

- B. <u>VALVE BODY</u>: Pinch valves shall be enclosed, split body design and conform to industry standard ASME/ANSI B-16.10 dimensions, ANSI #150 flanges. Bushings shall be provided through the valve body to protect actuator shaft and pull bars.
- C. <u>ELASTOMER SLEEVE</u>: Pinch valves shall be equipped with a one piece, seamless flange-to-flange elastomer sleeve specifically designed for the specified service conditions. The sleeve shall also be fabricated with polyester or stronger ply cords and folds. Sleeve flanges shall also contain an internal stainless steel ring without bolt holes to allow in-line sleeve replacement by removal of the lower valve body half. Where specified, pull tabs coming from the cord ply and extending through the exterior elastomer coating shall be furnished for attachment to the pinch bars to ensure positive opening force under negative pipeline pressure. A wear monitor sensor wire shall be imbedded between the inner elastomer lining and the reinforcing cords for use with a wear monitoring alarm system. Supplier must demonstrate a minimum 5 years field experience with its' wear sensor wire. Elastomer material shall be [Select: Natural Rubber, Butyl, Nitrile (Buna N), Neoprene, EPDM, Hypalon®, or Viton®].
- D. <u>SHOP PAINTING</u>: All interior and exterior ferrous metal surfaces of valves and accessories shall be shop painted for corrosion protection. The valve manufacturer's standard coating will be acceptable, provided it is functionally equivalent to the specified coating and is compatible with the specified field painting.
- E. MATERIALS: Materials used in the manufacture of pinch valves shall be as follows:

Body

1" through 8" valves Cast Iron

10" and larger valves Carbon steel

Elastomer Sleeve PGR, NR, N, IIR, NBR, CSM, EPDM or FPM

Pull Bars Stainless steel, AISI Type 316

Pinch Bars Stainless steel, AISI Type 316

Actuator Stem/ Shaft Stainless steel, AISI Type 316

Assembly Hardware Stainless steel, AISI Type 316

Shop Coatings

Exterior/Interior valve body Epoxy or TGIC Powder Coating

surfaces

- F. <u>AUTOMATIC ACTUATION</u>: Valves shall be actuated **electrically** by multi-turn electro-mechanical actuator [manufactured by EIM, AUMA, Rotork, Limitorque, etc.] or **pneumatically** with double-acting pneumatic cylinder, with 4-way solenoid valve. Pneumatic cylinder shall be supplied have 316 stainless steel tie rods and shaft.
 - 1. Modulating Electro-mechanical actuators shall be supplied with 4-20mA throttling capability
 - 2. <u>Modulating Pneumatic actuators</u>: valves shall be supplied with linear positioners [3-15 psi] or [4-20mA] signal input, gauge block, manufactured by PosiFlex, PMV, ABB Bailey, Fisher, or Valtek.
- G. MANUAL ACTUATION: Valves 1 inch ID to 6 inch ID shall be supplied with hand wheel operated with a lubricated and sealed stainless steel stem screw, housing and threaded nut. Valves 6 inch ID [150 psi. service] and larger shall be provided with sealed and lubricated hand wheel or chain wheel mechanism with a gear reducer and stainless steel stem cover. Unless otherwise specified by the Owner, the direction of rotation of the wheel shall be counter-clockwise to open the valve. Manual actuators shall produce the required torque with a maximum pull of 80 pounds on the hand wheel or chain. Actuator components shall withstand, without damage, a pull of 200 pounds on the hand wheel or chain.

<u>Chain wheels</u>: Unless specifically required otherwise, all valves with center lines more than 7'-6" above the floor shall be provided with chain wheels and operating chains. Each chain wheel operated valve shall be equipped with a chain guide which will permit rapid handing of the operating chain without "gagging" of the wheel and will also permit reasonable side pull on the chain. Suitable extensions shall be provided, if necessary, to prevent interference of the chain with adjacent piping or equipment. Operating chains shall be hot dipped galvanized carbon steel and shall be looped to extend to within 4 feet of the floor below the valve.

<u>Position Indicators:</u> Unless otherwise specified, each valve shall be provided with a position indicator to display the position of the pinch bars relative to fully open. The position indicator shall be mounted on the valve on the same side as the hand wheel

- H. <u>ACCESSORIES [Optional]</u>: Wear Monitoring System: Valve shall come equipped with a complete wear monitoring system to include an indicator control box to accept signal from the internal wear monitor sensor. Alarm box shall be equipped with power and alarm LED and a push-to-test button.
- ACCCEPTABLE PRODUCTS: Valves shall be manufactured by RF Technologies, Inc., of Jessup, Maryland or pre-approved equal.

2.10 CHECK VALVES -SWING-TYPE

- A. Type: Full opening, swing-type check valve conforming to AWWA C508 standards. Suitable for potable or non-potable water. All working parts shall be accessible through the top of valve.
- B. Body: Cast iron; ASTM A126 Class B.
- C. Ends: Flanged ends ANSI Class 125.
- D. Seat: Bronze B62. Shall be replaceable.
- E. Disc: Cast iron, rubber faced. Cast iron ASTM A126, Class B, rubber-Buna N.
- F. Hinge Pin: Stainless steel type 304.
- G. Operator: Outside lever and adjustable weight.
- H. Manufacturer:
 - 1. M&H
 - 2. Clow
 - 3. Or Equal

2.11 CHECK VALVES - RUBBER FLAPPER

A. Where rubber flapper Check Valves are called for, the body shall be heavy cast iron. The flapper shall be one piece Buna-N compression molded to satisfy bubble tight shut off at low pressures. The flapper shall be of steel reinforced but with no metal exposed to the media. A back flow device shall be provided to open the check valve flapper without removing the check valve. The area throughout the valve body shall be equal to the pipe area as a minimum. The area through the seat section shall be larger than the inlet and outlet of the valve. Bodies shall be cast iron ASTM A126 Grade B; Exterior paint shall be universal metal primer. Interior shall be epoxy coated or rubber lined. Valves shall be APCO Series 100 Swing Check Valve, Val-Matic Model Swing Flex or approved equal.

2.12 CHECK VALVES – RUBBER "DUCKBILL"

A. Check Valves are to be all rubber and the flow operated check type with slip-in cuff connection. The port area shall contour down to a duckbill which shall allow passage of flow in one direction while preventing reverse flow. The flexible duckbill sleeve shall be one piece rubber construction with nylon reinforcement.

- B. The outside diameter of the "cuff" portion of the valve shall be manufactured to fit snugly within the inside diameter of the thimble. The bill height shall also fit within the thimble I.D.
- C. A stainless steel band shall be installed inside the cuff portion of the valve. The band shall expand outwards by means of a turnbuckle to hold the valve in place. The band shall be pre-drilled to allow pins to be installed through the valve and into the thimble.
- D. Manufacturer must have available flow test data from an accredited hydraulics laboratory to confirm pressure drop data. Company name, plant location, valve size and serial number shall be bonded to the check valve. Valves shall be manufactured in the USA.
- E. Thimble insert shall be carbon steel epoxy coated per AWWA C-550. Thimble ends shall be plain and 125 pound flange.
- F. When line pressure inside the valve exceeds the backpressure outside the valve by a certain amount, the line pressure forces the bills of the valve open, allowing flow to pass. When the backpressure exceeds the line pressure by the same amount, the bills of the valve are forced closed.
- G. All valves shall be of the Series 37-G as manufactured by Tideflex Technologies, Inc. of Carnegie, PA 15106 or approved equal.

2.13 HOPPER GATES

- A. General: The gate shall be complete with all necessary appurtenances that are required for proper operation and completion of the work included under this section. Each motorized gate shall consist of a gate body, adjustable labyrinth seal, wedge gate blade design, wheels, travel assembly with electric actuator, fasteners, and structural steel frame. The gate shall be drip less and direct all seepage to a single drain.
- B. The bin gate shall be fabricated and contain components adequate to meet the following capacity and service:
 - 1. Material: Sludge removed from domestic sewage
 - 2. Maximum Bulk Density: 120 lbs per cubic foot
 - 3. Maximum Static head: 3 ft.
 - 4. Running Hours per day: 1
 - 5. Speed of travel: 1 inch per second
- C. Gate shall provide an open area at least as large as the opening of the hopper (per drawings), and be designed to operate when the hopper is full. The contractor shall verify the dimensions of the hopper and shall be fully responsible for the proper interface between the gate and hopper.
- D. Bin gate shall be as manufactured by American Bulk Conveying, Inc., or approved equal.
- E. Design: Calculations with full hopper loads, blade breakaway and running force shall be provided to confirm blade thickness and Operator selection with a safety factor of 1.5x.

F. Frame:

- 1. Frame shall be type 304 stainless steel of the general shapes indicated on the drawings. Frame shall be designated for maximum rigidity, and shall extend in one continuous piece for the total travel of the blade. Lifting lugs, two on each side, shall be provided.
- Frame shall be designed to be compatible with the support system shown on the drawings and shall include any reinforcement needed to support the motorized operator entirely from the frame. Design calculations shall demonstrate that the full load, breakaway force and running force can be supported by the frame, blade and actuator.

- 3. Regreasable Rollers with needle bearings and seals with an L-10 rating of 10,000 hours shall provide and maintain positive blade/seal contact on all four sides and shall be located out of the material flow.
- 4. Frame shall provide a flanged connection with bolt holes drilled to match the bottom of the hopper. Nuts shall be self-locking, 304/316 Stainless Steel. A 1/4-inch closed cell neoprene gasket shall be provided around the entire frame to seal the frame and bin/hopper connection.
- 5. Frame shall provide a displacement pocket so that material on the end of the blade does not interfere with closing.
- 6. The displacement pocket area shall include a sloped drain trough to direct leakage from the top of the blade to a drain. Gates for Screenings shall also have drain rails on the other three sides sloping toward the end pocket drain to catch any seepage around the gate when closed.
- 7. A I-inch male NPT flushing port and a minimum 6-inch flanged male drain fitting shall be provided on the closed end of the frame.

G. Seals & Blade (Labyrinth Design):

- Blade and seal arrangement shall be of an adjustable labyrinth design to prevent direct flow through the seal and with stainless steel vertical sidewalls on three sides to restrict and direct seepage to the drainage trough.
- The gate shall be equipped with heavy-duty 1/2" wide minimum one-piece hot vulcanized molded neoprene rubber seals with 1/2" diameter contact area and anti-friction Teflon coating on the surface in contact with the blade along the full perimeter. The Seals shall be retained by bolted 304 Stainless Steel bars.
- 3. The blade shall be of a wedge design so that the seal is not in full sliding contact with the blade during travel and shall "wedge" against the seal only at full closure.
- 4. The blade (sliding member) shall be one-piece minimum 1/4" thick type 304 stainless steel plate. Thickness shall be sufficient to; prevent jamming due to deflection and design calculations shall demonstrate that maximum deflection shall be 1/360 under all operating conditions.

H. Gate Operators:

- 1. The bin gate shall be provided with a non-raising stem (or rack & pinion) motorized operator assembly with a manual override. Motorized operator shall be ANDCO, AUMA, Limitorque or approved equal and be sized for 1.5x calculated breakaway force.
- 2. Motorized operator shall be completely supported by the gate frame.
- 3. Motorized operator shall permit the gate to be stopped or reversed at any partially open position.
- 4. Motor shall be squirrel-cage, TEFC, minimum, and shall operate from a 480 volt, 3 phase, 60 hertz power supply and be capable of producing not less than 1-1/2 times the required operating torque.
- 5. Manual override shall be provided by a chain wheel operator and de-clutching Lever. Chain shall extend to within 3 feet of the floor.

I. Electrical:

- 1. The gate manufacturer shall furnish and assemble all electrical equipment on the gate including motor, limit switches and conduit
- Electrical equipment shall be furnished in accordance with the applicable requirements of Article 610 of the National Electrical Code, and the installation and wiring shall be made in accordance with Division 16, ELECTRICAL.

3. Motorized operator shall be provided with a single pole, double-throw limit switch rated at 5 amps at 120 volts AC, for remote indication of fully open and fully closed positions.

2.14 DIVERTER GATES

- A. General: The gate shall be complete with all necessary appurtenances that are required for proper operation and completion of the work included under this section. Each gate shall consist of a gate body, diverter gate, tilt bar, control shaft with bronze bearings, fasteners, and structural steel frame. The gate shall be drip less.
- B. The diverter gate shall be fabricated and contain components adequate to meet the following capacity and service:
 - 1. Material: Sludge removed from domestic sewage
 - 2. Maximum Bulk Density: 120 lbs per cubic foot
 - 3. Maximum Static head: 3 ft
 - 4. Running Hours per day: 8
- C. Gate shall provide an open area at least as large as the opening of the hopper (per drawings), and be designed to operate when the hopper is full. The contractor shall verify the dimensions of the hopper and shall be fully responsible for the proper interface between the gate and hopper.
- D. Diverter gate shall be as manufactured by American Bulk Conveying, Inc., or approved equal.
- E. Design: Calculations with full hopper loads, blade breakaway and running force shall be provided to confirm blade thickness and Operator selection with a safety factor of 1.5x.

F. Frame:

- 1. Frame shall be type 304 stainless steel of the general shapes indicated on the drawings. Frame shall be designated for maximum rigidity, and shall extend in one continuous piece for the total travel of the blade. Lifting lugs, two on each side, shall be provided.
- Frame shall be designed to be compatible with the support system shown on the drawings and shall include any reinforcement needed to support the tilt bar entirely from the frame. Design calculations shall demonstrate that the full load, breakaway force and running force can be supported by the frame, blade and actuator.
- 3. Frame shall provide a flanged connection with bolt holes drilled to match the bottom of the hopper. Nuts shall be self-locking, 304/316 Stainless Steel. A 1/4-inch closed cell neoprene gasket shall be provided around the entire frame to seal the frame and bin/hopper connection.
- G. Blade: The blade (tilting member) shall be one-piece minimum 1/4" thick type 304 stainless steel plate. Thickness shall be sufficient to prevent jamming due to deflection and design calculations shall demonstrate that maximum deflection shall be 1/360 under all operating conditions.

H. Gate Operators:

- 1. The bin gate shall be provided with a manual tilt bar and control shaft, operator assembly.
- 2. Manual operator shall be completely supported by the gate frame.

2.15 VALVE BOXES

A. All buried valves shall be provided with valve boxes. Valve boxes shall be standard, three-piece screw type, cast iron adjustable boxes, with tops of boxes set flush to finished grade. Valve boxes shall not be less than 5

- in. in diameter and shall have a minimum thickness at any point of 3/16 in. The cover shall have cast thereon an appropriate name for the kind of service for which the valve is used.
- B. A valve box shall be provided for each curb stop. A key shall be furnished to operate curb stops.
- C. All parts of valve boxes, bases, and covers shall be coated by dipping in a bituminous varnish.

2.16 FLOOR BOXES AND STANDS

- A. Each valve operator projecting through a floor shall be equipped with a floor box or floor stand, as shown on the Drawings or listed in the Valve Schedule in PART FOUR.
- B. Floor boxes for access to operating nuts of valves and sluice or slide gates shall be cast iron cover and body with bronze bushings, of length equal to the thickness of the concrete slab in which they are installed.
- C. Floor stands shall be made of cast iron and shall extend to a level where a hand wheel or other operator is easily operated. Floor stands shall be shop primed and field painted according to the Painting Specifications. Stands shall be anchored to the concrete slab with stainless steel bolts.
- D. Boxes and stands shall be fitted with bronze bushings to maintain proper stem alignment.

2.17 EXTENSION STEMS AND STEM GUIDES

- A. Each valve shall be provided with extension stem, when required for ease of operation. Unless otherwise specified, each extension stem shall be made of cold rolled steel, the same size as the valve stem of the valve it operates. If the extension is more than 8 feet long, intermediate stem guides shall be installed and supported from the wall by suitable brackets at a maximum spacing of 8 feet. Brackets and stem guides shall be made of cast iron and be fully adjustable. The guide block shall be bronze bushed where it contacts the extension stem. Stem guides shall be as manufactured by the Eddy Valve Co., Rodney Hunt, or equal. Secure stem guides to walls with stainless steel 5/8-inch expansion bolts.
- B. All valves that are to be operated by a T-wrench shall have a 2-inch square-operating nut at the top of the extension stem.
- C. Tee wrenches shall be supplied as required or specified. Handle shall extend to 3 feet 0 inches above finish grade.
- D. Stems for operating plug valves shall not be less than 7/8-inch diameter solid steel pipe, ASTM A36 with intermediate steady guides. Weld socket for 2 inch valve nuts to bottom of extension stems and pin sockets to nut with cadmium plated 3/8-inch bolts. Provide a permanent lever or a 2-inch square operating nut at the top of stems, in accordance with the Valve Schedule or Drawings.

2.18 CHAIN WHEELS

A. Each valve with a manual operator within a building which is more than 5 feet 6 inches above the floor to the rim of the manual operator shall have a chain wheel with cadmium plated chain looping 3 feet 6 inches from the floor. The valve shall be oriented to permit chain-wheel operation or intermediate pulleys shall be oriented to permit chain-wheel operation.

2.19 TEE WRENCHES

A. Two (2) tee wrenches 3 feet in length shall be supplied by the Contractor. All tee wrenches supplied shall be capable of engaging a 2-inch square-operating nut.

2.20 OPERATORS

A. Manual Operation

1. Valves shall be equipped with nut, hand-wheel, crank, chain, gears, floor stand, and other appurtenances as required for manual operation as specified, showed on the Drawings, or Scheduled. If not otherwise

- indicated, as a minimum, buried valves shall be equipped with a 2-in. operating nut, and valves in structures shall have hand wheels.
- 2. Operation shall be designed so that the effort required to operate the hand wheel, lever, or chain shall not exceed 25 lbs. applied at the extremity of the lever or chain, or a 25 lb couple applied to a hand wheel. The hand wheels on valves 4 inches and larger shall not be less than 12 inches in diameter.
- B. All valves 6 inches and larger, and all buried, submerged, or chain operated valves shall be gear operated. Gears of valve operation shall be sized for the working pressure and installed in such a manner that the stuffing box will be accessible for packing.

C. Electric Valve Operators

- 1. The operator shall be the helical and worm gear type driven by an electric motor. Operators shall be designed for either on-off or for modulating service as indicated in the Valve Schedule or as noted on the Drawings. All power gearing shall be grease lubricated. The actuator shall be in conformance with AWWA C-504. The valve manufacturer shall furnish the value of the maximum operating torque required to operate the valve as defined the Appendix to AWWA C-504. The operator manufacturer shall furnish evidence that the operator is designed to equal or exceed the torque requirements.
- 2. Unless otherwise noted, the operator shall be geared to operate the valve from the fully open position to the fully closed position or vice versa in approximately 60 seconds. It shall be possible to change this cycle time by substituting suitable gear trains. The operator shall be equipped with a declutchable handwheel for manual operation. The operator shall be designed to hold the valve in any intermediate position between fully open and fully closed without creeping or fluttering.
- 3. Suitable reduction gearing shall be provided off the main shaft of the gearing, turning approximately 270 degrees while the valve performs full travel. The reduction gearing shall be equipped with the following position indicating devices for each operator:
 - a. A mechanical position indicator dial
- 4. Each operator shall be equipped with adjustable torque switches for overload protection in both opening and closing directions with torque switch bypass for unseating.
- 5. Each operator shall be equipped with four adjustable train gear limit switches. Each limit switch shall include a switch and counter gear. The setting accuracy shall be less than 1/10 turn of the operator output shaft. Two gear limit switches are for remote indication of end positions.
- Each motor shall be 480 volts, 60 Hz, thee phase, induction type as recommended by the operator manufacturer.
- 7. Three thermostats in series placed in the winding shall provide the motor with thermal protection. They shall interrupt the control circuit as soon as the temperature goes beyond the permissible winding temperature.
- 8. Each operator shall be equipped with a reversing magnetic starter. The starter shall be capable of receiving contact closures from remote sources to actuate the operator in either direction.
- Control voltage shall be 120 volts supplied by a transformer included in the control enclosure. Each
 operator shall include a local OPEN-STOP-CLOSE control switch and a pad lockable LOCAL-OFFREMOTE selector switch. Local/Remote contact shall be available for remote indication of the switch
 position. Remove open/stop/close capability shall be provided.
- 10. All electrical components shall be integral with the operator, housed in a watertight NEMA 4X enclosure and completely wired. A minimum 2-watt strip heater shall provide condensation protection.
- 11. A circuit breaker disconnect shall be provided with the operator.
- 12. Easily identifiable terminal blocks shall be provided for all external power, control, and signal connections.

- 13. Operators, located outdoors, shall include thermostats and space heaters in the motor and control compartments.
- 14. The operator shall be as manufactured by Limitorque, EIM, or equal.

2.21 PAINTING AND FINISHES

- A. All iron parts shall be painted before leaving the shop.
- B. Unless otherwise specified, all internal ferrous surfaces of each valve except finished or bearing surfaces shall be shop painted with two coats of an asphalt varnish.
- C. Unless otherwise specified, all exterior ferrous surfaces of each valve except finished or bearing surfaces shall be shop painted with two coats of a universally compatible primer, or in the case of valves buried or submerged, with two coats of an asphalt varnish.

PART THREE - EXECUTION

3.01 SURFACE CONDITIONS

A. Examine the areas and conditions under which work of this Section will be performed. Correct conditions detrimental to timely and proper completion of the Work. Do not proceed until unsatisfactory conditions are corrected.

3.02 IDENTIFICATION OF VALVES

- A. Each valve installed in exposed process piping systems, shall be provided with a 1-1/2 inch minimum diameter heavy brass tag. Each tag shall bear the identifying number of the valve and an identifying letter symbol of the service line.
- B. The tags shall be attached to the valve by split-key rings soldered so that ring and tag cannot be removed. The numbers and letters shall be of block type, with 1/2-inch high numbers and 1/4-inch high letters stamped thereon and filled with black enamel.

3.03 VALVE DIRECTORIES

A. The Contractor shall furnish schematic pipe diagrams and valve directories for each process piping system installed. Each schematic pipe diagram shall be single line showing the relative position of valves, valve numbers and the direction of flow. Each directory shall show each valve number and the location of each valve. Each diagram and directory shall be on an approved material and framed in a glazed frame with screw eyes and wires for hanging and shall be located as directed by the Engineer.

3.04 COORDINATION

A. Coordinate shall be provided as required with other trades to assure proper and adequate provision in the work of those trades for interface with the work of this Section.

3.05 INSTALLATION

- A. Install the work of this Section in strict accordance with the manufacturer's recommendations and shop drawings as approved by the Engineer.
- B. Stem guides shall be accurately aligned.
- C. Upon completion of the installation, carefully inspect each component and verify that all items have been installed in their proper location, adequately anchored, and adjusted to achieve optimum operation.

3.06 TESTING

A. Each check, gate, butterfly, and ball valve shall be submitted to operation and hydrostatic tests at the manufacturer's plant as specified in applicable AWWA Standards.

- B. Other valves shall be tested in conformance with applicable specifications.
- C. All valves shall be tested in place by the Contractor, as far as practicable under conditions for the pipelines in which they are placed, and defects revealed in valves or connections under test shall be corrected at the expense of the Contractor to the satisfaction of the Project Field Representative.

3.07 SERVICE

- A. Demonstrate to the Owner's operation and maintenance personnel the proper methods for operating and maintaining the equipment, and the contents of the operation and maintenance manual if required to be submitted under Article 1.03 of this Section.
- B. The Contractor shall furnish to the Owner, through the Engineer, a written report prepared by the equipment manufacturer's field service technician certifying that the equipment:
 - 1. Has been properly installed and lubricated.
 - 2. Is in accurate alignment.
 - 3. Is free from any undue stress imposed by connecting piping or anchor bolts.
 - 4. Has been operated under full load and that it operates satisfactorily and in compliance with the requirements of this Section.

PART FOUR - SPECIAL PROVISIONS

4.01 VALVE SCHEDULE

A. The following letter designations are used in the Valve Schedule:

Valve Type Designation

PV Plug CV Check

ARV Air & Vacuum, Sewage at high points

CVR Check - Rubber "Duckbill"

Valve Schedule

Tag Number	Size (inches)	Operator
ARV (typ. All)	2"	Automatic, with Isolation Valve and drain valve

END OF SECTION